

Lane County

Tax Distribution Detail

For October 1 - 31, 2019

Funds Distributed on November 14, 2019





To all Lane County Taxing Districts:

Below is a summary, and detailed documents, showing the amount paid to your district either by LGP deposit or by ACH on November 14, 2019 for taxes collected 10/1/19 through 10/31/19.

The summary sheets are in alphabetical order however you may notice we have combined information for those of you who collect for multiple districts.

To find your detailed Fund Revenue Distribution sheet(s), please do a search (**Ctrl+F**) for your specific identifying fund-code located to the left of your district name. If you need to search for multiple districts, utilize Adobe's prior screen navigation keyboard shortcut (**Alt + Left Arrow**) which acts as a browser "back" button.

These reports are also available on our website at https://lanecounty.org/cms/One.aspx?portalId=3585881&pageId=4082568.

If you have any questions please contact Andrew Bemiller at andrew.bemiller@co.lane.or.us or Crystal Nevins at crystal.nevins@co.lane.or.us.

^{*}Please note: Since early 2017, Lane County has posted all tax distribution reports online. Please note that Lane County will no longer be providing year end summary reports. All distribution information will be available at our website anytime. Please contact us if you need any assistance navigating to our website or obtaining your districts detailed information.



| Fund-Code | District Name | Tax Distribution | CG UR Taxes | <u>Total</u> |
|-----------|---|------------------|-------------|--------------|
| 45-4114 | Alsea School District 7J | 415.16 | - | 415.16 |
| 60-6004 | Bailey Spencer Rural Fire Protection District | 6,020.24 | - | 6,020.24 |
| 45-4052 | Bethel School District 52 | 692,499.50 | <u>-</u> | 692,499.50 |
| 47-4521 | Bethel School District 52 Bond | 215,943.23 | - | 215,943.23 |
| 45-4090 | Blachly School District | 13,066.58 | - | 13,066.58 |
| 67-6705 | Blue River Water District | 945.79 | - | 945.79 |
| 50-5005 | City of Coburg | 32,783.97 | - | 32,783.97 |
| 50-5006 | Coburg Urban Renewal | 16,510.18 | - | 16,510.18 |
| 50-5010 | City of Cottage Grove | 203,086.84 | 2.01 | 203,088.85 |
| 50-5015 | City of Creswell | 44,222.42 | - | 44,222.42 |
| 50-5030 | City of Eugene | 5,300,816.28 | - | 5,300,816.28 |
| 50-5031 | Eugene Urban Renewal Downtown | 103,129.59 | - | 103,129.59 |
| 50-5033 | Eugene Urban Renewal Riverfront | 111,398.16 | - | 111,398.16 |
| 50-5036 | Eugene Tax 13 | 0.01 | - | 0.01 |
| 50-5038 | Eugene TD93-06 | 0.01 | - | 0.01 |
| 50-5035 | City of Florence | 118,248.56 | - | 118,248.56 |
| 50-5040 | City of Junction City | 118,993.61 | - | 118,993.61 |
| 50-5045 | City of Lowell | 6,269.54 | - | 6,269.54 |
| 50-5050 | City of Oakridge | 46,058.64 | - | 46,058.64 |
| 50-5055 | City of Springfield | 1,447,226.58 | - | 1,447,226.58 |
| 50-5057 | Glenwood Urban Renewal Dist. | 41,610.64 | - | 41,610.64 |
| 50-5056 | Springfield Downtown UR | 32,440.76 | - | 32,440.76 |
| 81-8101 | Lane County Metropolitan WW Ser District | 6.23 | - | 6.23 |
| 81-8102 | LANE COUNTY MWWSDIL | 0.38 | - | 0.38 |
| 50-5060 | City of Veneta | 69,382.04 | - | 69,382.04 |
| 50-5065 | City of Westfir | 5,544.52 | - | 5,544.52 |
| 60-6008 | Coburg Rural Fire Protection District | 28,341.29 | - | 28,341.29 |
| 62-6008 | Coburg RFPD - Bond | 36.07 | - | 36.07 |
| 45-4040 | Creswell School District 40 | 209,696.74 | - | 209,696.74 |
| 67-6707 | Creswell Water Control District | 147.39 | - | 147.39 |
| 45-4066 | Crow-Applegate-Lorane School District 66 | 73,051.73 | - | 73,051.73 |
| 05-0000 | Lane Education Service District | 311,408.81 | 0.07 | 311,408.88 |
| 45-4071 | Lowell School District 71 | 61,201.18 | - | 61,201.18 |
| 45-4079 | Marcola School District 79J | 54,131.83 | - | 54,131.83 |
| 68-9010 | Dearborn Island Water Control | 210.05 | - | 210.05 |
| 60-6020 | Dexter Rural Fire Protection District | 15,169.65 | - | 15,169.65 |
| 74-0000 | Dexter Sanitary Dist. | 563.39 | - | 563.39 |
| 60-6028 | Eugene Rural Fire Protection District | 16,476.39 | - | 16,476.39 |
| 45-4004 | Eugene School District 4J | 5,255,548.54 | - | 5,255,548.54 |



| Fund-Code | <u>District Name</u> | Tax Distribution | CG UR Taxes | Total |
|-----------|--|------------------------|------------------|------------------------|
| 69-6925 | Fern Ridge Library District | 29,264.73 | - | 29,264.73 |
| 45-4028 | Fern Ridge School District 28J | 275,744.23 | <u>-</u> | 275,744.23 |
| 68-6830 | Fertile District Improvement | 66.53 | _ | 66.53 |
| 67-6710 | Glenwood Water District | 7,575.85 | | 7,575.85 |
| | | | - | |
| 60-6032 | Goshen Rural Fire Protection District Pleasant Hill Rural Fire Protection District | 28,805.83 16,929.29 | - | 28,805.83 16,929.29 |
| 45-4155 | Harrisburg School District 7 | 7,751.74 | - | 7,751.74 |
| 45-4055 | Harrisburg School District/Wyatt | 0.18 | - | 0.18 |
| 47-4111 | HARRISBURG SCHOOL DISTRICT | 2,773.98 | - | 2,773.98 |
| 60-6034 | Hazeldell Fire District | 6,747.69 | - | 6,747.69 |
| 67-6715 | Heceta Water District | 5.83 | - | 5.83 |
| 60-6036 | Junction City Rural Fire Protection District | 57,848.34 | - | 57,848.34 |
| 45-4069 | Junction City School District 69 | 301,538.75 | - | 301,538.75 |
| 68-6835 | Junction City Water Control District | 12,139.47 | - | 12,139.47 |
| 68-6836 | Junction City Water Control District-SPECIAL | 1,510.14 | - | 1,510.14 |
| 60-6039 | Lake Creek Rural Fire Protection District | 5,070.66 | - | 5,070.66 |
| 48-4180 | Lane Community College | 1,181,634.42 | 0.29 | 1,181,634.71 |
| 24-1789 | LANE COUNTY General Fund | 1,805,866.15 | 0.47 | 1,805,866.62 |
| 24-1900 | LANE COUNTY General Fund (Late file penalty) | 15,678.72 | - | 15,678.72 |
| 290-170 | Lane County Local Option | 778,980.24 | - | 778,980.24 |
| 36-1706 | Lane County General Obligation Bonds | 202.00 | - | 202.00 |
| 56-0001 | CAFR Interest Tier 1&2 | 58,989.14 | - | 58,989.14 |
| 24-0109 | Lane County Misc Fees | (523,190.24) | - | (523,190.24) |
| 242-576 | Lane County Ext Svc Local Option - OSU | 21,332.90 | - | 21,332.90 |
| 60-6040 | Lane Fire Authority | 198,625.06 | - | 198,625.06 |
| 60-6030 | Lane County Fire District #1 | 550.47 | - | 550.47 |
| 69-6950 | Lane Library District | 18,244.91 | - | 18,244.91 |
| 45-4143 | Lincoln County School District 143 | 10,236.68 | - | 10,236.68 |
| 45-4165 | Lincoln County School District 165 | 0.24 | - | 0.24 |
| 45-4170 | Linn-Benton-Lincoln ESD | 1,252.39 | - | 1,252.39 |
| 60-6042 | Lorane Rural Fire Protection District | 4,538.38 | - | 4,538.38 |
| 60-6044 | Lowell Rural Fire Protection District | 20,821.60 | - | 20,821.60 |
| 57-0000 | Manufactured Structure Ombudsman Fee | 1,932.45 | - | 1,932.45 |
| 60-6060 | Mapleton Fire Department | 3,860.29 | - | 3,860.29 |
| 45-4032 | Mapleton School District 32 | 36,658.81 | - | 36,658.81 |
| 67-6725 | Marcola Water District | 525.49 | - | 525.49 |
| 60-6072 | McKenzie Fire & Rescue | 62,659.73 | - | 62,659.73 |
| 62-6072 | McKenzie RFPD - Bond | 0.03 | - | 0.03 |
| 67-6727 | McKenzie Palisades Water Supply Corp | 266.28 | - | 266.28 |
| 45-4068 | McKenzie School District 68 | 77,318.86 | - | 77,318.86 |
| 60-6045 | Mohawk Valley Rural Fire Protection District | 33,855.47 | <u> </u> | 33,855.47 |
| 60-6046 | Monroe Rural Fire Protection District | 1,283.20 | - | 1,283.20 |
| | PUBLIC SERVICE BUILDING / 125 EAST 8TH AVENUE | | K (541) 682-6743 | -,=== |



| Fund-Code | District Name | Tax Distribution | CG UR Taxes | <u>Total</u> |
|-------------|---|------------------|-------------|---------------|
| 45-4102 | Monroe School District 1J | 3,310.17 | - | 3,310.17 |
| 64-0000 | Noti Lighting | 0.38 | - | 0.38 |
| 45-4076 | Oakridge School District 76 | 67,928.69 | - | 67,928.69 |
| 55-0000 | Oregon Dept. of Forestry | 11,687.66 | - | 11,687.66 |
| 55-0001 | Oregon Dept. of Forestry | 14,287.92 | - | 14,287.92 |
| 55-0002 | Oregon Dept. of Forestry | 19,896.37 | - | 19,896.37 |
| 55-0003 | Oregon Dept. of Forestry | 25,898.03 | - | 25,898.03 |
| 45-4001 | Pleasant Hill School District 1 | 176,887.22 | - | 176,887.22 |
| 75-0000 | Port of Siuslaw | 13,725.18 | - | 13,725.18 |
| 67-6735 | Rainbow Water & Fire District | 63,749.81 | - | 63,749.81 |
| 70-7010 | River Road Park & Rec District | 81,886.67 | - | 81,886.67 |
| 68-6845 | River Road Water Control Subdistrict 1 | 569.87 | - | 569.87 |
| 67-6740 | River Road Water District | 42,742.60 | - | 42,742.60 |
| 60-6052 | Santa Clara Rural Fire Protection District | 45,005.82 | - | 45,005.82 |
| 67-6900 | Shangri La Water District | 2,307.08 | - | 2,307.08 |
| 69-6975 | Siuslaw Public Library District | 42,221.72 | - | 42,221.72 |
| 60-6056 | Siuslaw Rural Fire Protection District | 112,936.33 | - | 112,936.33 |
| 45-4097 | Siuslaw School District 97J | 368,389.76 | - | 368,389.76 |
| 60-6065 | South Lane Co. Fire & Rescue | 152,893.16 | 0.34 | 152,893.50 |
| 60-6064 | South Lane Co. Fire Protection District | 3.70 | - | 3.70 |
| 60-6012 | South Lane Co. Fire & Rescue(Creswell RFPD) | 2.86 | - | 2.86 |
| 45-4045 | South Lane School District 45J | 401,020.31 | 2.18 | 401,022.49 |
| 45-4019 | Springfield School District 19 | 1,425,133.63 | - | 1,425,133.63 |
| 60-6068 | Swisshome Deadwood Rural Fire Protection District | 3,236.12 | - | 3,236.12 |
| 60-6075 | Upper McKenzie Rural Fire Protection District | 10,144.39 | - | 10,144.39 |
| 50-5043 | Urban Renewal-City of Florence | 22,446.08 | - | 22,446.08 |
| 50-5061 | Veneta Urban Renewal Agency | 31,856.01 | - | 31,856.01 |
| 65-0000 | Western Lane Ambulance District | 66,200.14 | - | 66,200.14 |
| 60-6080 | Willakenzie Rural Fire Protection District | 24,544.86 | - | 24,544.86 |
| 70-7020 | Willamalane Park & Rec District | 482,994.99 | - | 482,994.99 |
| 60-6084 | Zumwalt Rural Fire Protection District | 13,461.81 | - | 13,461.81 |
| Total | | 22,945,868.77 | 5.36 | 22,945,874.13 |
| Total Sched | uled Tax Distribution (Report Total): | , , | <u> </u> | 22,945,874.13 |

| Amount to be Distributed | Current Pay Period | | \$ | 5.36 |
|---|-----------------------------|----------------------------|---------------|-----------------------|
| | No Row River Urbar | n Renewal | | |
| City of Cottage Grove Urba | Renewal Distribution | | | |
| Taxing District | | Percent of Total | | Amount Distributed |
| Lane County Lane County Bond | 24-1789 | 7.7604103% 0.9488338% | \$ | 0.42 0.05 |
| City of Cottage Grove | 50-5010 | 37.6645500% | | 2.01 |
| Lane Community College LCC Bond | 48-4180 | 3.7800708% 1.5868848% | · | 0.20 0.09 |
| Lane ESD | 05-0000 | 1.3628038% | | 0.07 |
| South Lane School Dist. South Lane SD Bond | 45-4045 | 29.0218586% 11.5642936% | ' | 1.56 0.62 |
| South Lane RFPD | 60-6065 | 6.3102943% | | 0.34 |
| | | | \$ | 5.36 |
| Any amount collected for the | | | | |
| Has been added to the Fund | Revenue Distribution for yo | our LGP or Bank | Deposit Total | • |



| District | Fund | Account | Description | Year | Period Revenue |
|----------|---------|-------------------------|-------------------------|-------------|-------------------|
| LANE CO | OUNTY | | | | |
| | 24-1789 | LANE COUNTY | | | |
| | | 24-1789-27101 | Revenue | 2019 | \$1,750,818.32 |
| | | | | 2018 | \$28,416.91 |
| | | | | 2017 | \$12,374.58 |
| | | | | 2016 | \$6,317.49 |
| | | | | 2015 | \$88.50 |
| | | | | 2014 | \$368.67 |
| | | | | 2013 | \$257.08 |
| | | | | 2012 | \$151.06 |
| | | | | 2011 | \$22.50 |
| | | | | 2010 | \$21.27 |
| | | | | 2009 | \$38.52 |
| | | | | 2008 | \$35.50 |
| | | | | 2007 | \$49.13 |
| | | | | 2006 | \$46.78 |
| | | | | 2005 | \$18.28 |
| | | | | 2004 | \$18.13 |
| | | | | 2003 | \$17.67 |
| | | | | 2002 | \$17.56 |
| | | | | 2001 | \$19.79 |
| | | | | 2000 | \$37.56 |
| | | | | 1999 | \$12.71 |
| | | | | 1994 | \$7.20 |
| | | 24-1789-27102 | Interest Revenue | 2018 | \$2,235.05 |
| | | | | 2017 | \$2,465.99 |
| | | | | 2016 | \$2,081.05 |
| | | | | 2015 | \$350.72 |
| | | | | 2014 | \$199.42 |
| | | | | 2013 | \$163.97 |
| | | | | 2012 | \$112.39 |
| | | | | 2011 | \$19.17 |
| | | | | 2010 | \$20.47 |
| | | | | 2009 | \$42.01 |
| | | | | 2008 | \$42.03 |
| | | | | 2007 | \$64.48 |
| | | | | 2006 | \$65.06 |
| | | | | 2005 | \$27.74 |
| | | | | 2004 | \$29.53 |
| | | | | 2003 | \$30.74 |
| | | | | 2002 | \$32.50 |
| | | | | 2001 | \$38.81 |
| | | | | 2000 | \$77.97 |
| | | 04.4700.07400 | Defendation of Develope | 1999 | \$27.56 |
| | | 24-1789-27103 | Refund Interest Revenue | 2019 | (\$1,415.72) |
| | 24 4004 | A LATE EILING DENALTIES | | Fund Total: | \$1,805,866.15 |
| | 24-1900 | | Davianua | 0040 | 045 055 00 |
| | | 24-1900-27101 | Revenue | 2019 | \$15,255.08 |
| | | | | 2018 | \$230.28 |
| | | | | 2017 | \$87.83 |
| | | | | 2016 | \$47.24 |
| | | | | 2015 | \$0.60 |
| | | | | 2014 | \$2.62 |



Fund Revenue Distribution For Period

| District I | Fund | Account | Description | Year | Period Revenue |
|------------|---------|-------------------------------|---------------------------|-------------|-------------------|
| | | 24-1900-27101 | Revenue | 2013 | \$1.80 |
| | | | | 2012 | \$1.11 |
| | | | | 2011 | \$0.20 |
| | | | | 2010 | \$0.19 |
| | | | | 2009 | \$0.35 |
| | | | | 2008 | \$0.30 |
| | | | | 2007 | \$0.42 |
| | | | | 2006 | \$0.34 |
| | | | | 2005 | \$0.15 |
| | | | | 2003 | \$0.13 |
| | | | | 2004 | \$0.09 |
| | | | | | |
| | | | | 2002 | \$0.10 |
| | | 04.4000.07400 | | 2001 | \$0.24 |
| | | 24-1900-27102 | Interest Revenue | 2018 | \$18.12 |
| | | | | 2017 | \$17.47 |
| | | | | 2016 | \$15.59 |
| | | | | 2015 | \$2.41 |
| | | | | 2014 | \$1.42 |
| | | | | 2013 | \$1.16 |
| | | | | 2012 | \$0.82 |
| | | | | 2011 | \$0.16 |
| | | | | 2010 | \$0.18 |
| | | | | 2009 | \$0.39 |
| | | | | 2008 | \$0.37 |
| | | | | 2007 | \$0.56 |
| | | | | 2006 | \$0.48 |
| | | | | 2005 | \$0.24 |
| | | | | 2004 | \$0.22 |
| | | | | 2003 | \$0.16 |
| | | | | 2002 | \$0.20 |
| | | | | 2001 | \$0.46 |
| | | 24-1900-27103 | Refund Interest Revenue | 2019 | (\$10.76) |
| | | 24-1300-27 103 | Refulid interest Nevertue | | |
| | 242-576 | 6015 LANE COUNTY EXT SVC LOCA | U ORTION | Fund Total: | \$15,678.72 |
| 4 | 242-376 | | | 2040 | #00.740.00 |
| | | 242-5766015-27101 | Revenue | 2019 | \$20,712.00 |
| | | | | 2018 | \$336.03 |
| | | | | 2017 | \$146.58 |
| | | | | 2016 | \$74.73 |
| | | 242-5766015-27102 | Interest Revenue | 2018 | \$26.44 |
| | | | | 2017 | \$29.25 |
| | | | | 2016 | \$24.60 |
| | | 242-5766015-27103 | Refund Interest Revenue | 2019 | (\$16.73) |
| | | | | Fund Total: | \$21,332.90 |
| 2 | 290-170 | 6 LANE COUNTY LOCAL OPTION | | | |
| | | 290-1706-27101 | Revenue | 2019 | \$759,409.53 |
| | | | | 2018 | \$11,536.46 |
| | | | | 2017 | \$3,713.82 |
| | | | | 2016 | \$1,892.86 |
| | | | | 2015 | \$38.16 |
| | | | | 2014 | \$158.31 |
| | | | | 2013 | \$109.42 |
| | | 290-1706-27102 | Interest Revenue | 2018 | \$907.38 |
| | | 230-1100-21102 | indiest revenue | 2017 | \$740.09 |
| | | | | | */ZII (10 |

From 10-01-2019 To 10-31-2019



| District | Fund | Account | Description | Year | Period Revenue |
|----------|---------|----------------|-------------------------|--------------|-------------------|
| | | 290-1706-27102 | Interest Revenue | 2016 | \$623.51 |
| | | | | 2015 | \$151.28 |
| | | | | 2014 | \$85.63 |
| | | | | 2013 | \$69.80 |
| | | 290-1706-27103 | Refund Interest Revenue | 2019 | (\$456.01) |
| | | | | Fund Total: | \$778,980.24 |
| | 36-1706 | | | | |
| | | 36-1706-27101 | Revenue | 2014 | \$30.33 |
| | | | | 2013 | \$21.76 |
| | | | | 2012 | \$13.18 |
| | | | | 2011 | \$2.03 |
| | | | | 2010 | \$1.87 |
| | | | | 2009 | \$3.54 |
| | | | | 2008 | \$3.39 |
| | | | | 2007 | \$4.72 |
| | | | | 2006 | \$4.77 |
| | | | | 2005 | \$1.86 |
| | | | | 2004 | \$1.86 |
| | | | | 2003 | \$2.16 |
| | | | | 2002 | \$2.31 |
| | | | | 2001 | \$2.75 |
| | | | | 2000 | \$5.03 |
| | | | | 1999 | \$1.92 |
| | | | | 1994 | \$0.32 |
| | | 36-1706-27102 | Interest Revenue | 2014 | \$16.42 |
| | | | | 2013 | \$13.89 |
| | | | | 2012 | \$9.81 |
| | | | | 2011 | \$1.71 |
| | | | | 2010 | \$1.81 |
| | | | | 2009 | \$3.87 |
| | | | | 2008 | \$4.02 |
| | | | | 2007 | \$6.18 |
| | | | | 2006 | \$6.64 |
| | | | | 2005 | \$2.82 |
| | | | | 2003 | \$3.02 |
| | | | | 2003 | \$3.76 |
| | | | | 2003 | \$3.76 \$4.26 |
| | | | | 2002 | \$4.26 \$5.39 |
| | | | | | |
| | | | | 2000 1999 | \$10.42 \$4.18 |
| | | | | Fund Total: | \$202.00 |



District Fund Account Description Year **Period Revenue District Total:** \$2,622,060.01 2019 \$2,544,295.71 Totals by Year: 2018 \$43,706.67 2017 \$19,575.61 2016 \$11,077.07 2015 \$631.67 2014 \$862.82 2013 \$638.88 2012 \$288.37 2011 \$45.77 2010 \$45.79 2009 \$88.68 2008 \$85.61 2007 \$125.49 2006 \$124.07 2005 \$51.09 2004 \$52.89 2003 \$54.58 2002 \$56.93 2001 \$67.44

2000

1999

1994

\$130.98

\$46.37

\$7.52



| District | Fund | Account | Description | Year | Period Revenue |
|----------|--------|-------------------------|-------------------------------|-------------|--------------------|
| LANE C | | · MISCELLANEOUS REVENUE | | | _ |
| | 01-900 | 0 PREPAYMENTS | | | |
| | | 01-9000-27101-011 | Prepay Suspense | 2019 | \$5,960.27 |
| | | 01-9000-27101-020 | Prepay Exempt Transfer | 2019 | (\$264.40) |
| | | 01-9000-27101-022 | Prepay Personal | 2019 | (\$11,819.00) |
| | | 01-9000-27101-023 | Prepay Manufactured Structure | 2019 | (\$23,773.51) |
| | | 01-9000-27101-024 | Prepay Plat | 2019 | (\$105,814.39) |
| | | 01-9000-27101-025 | Prepay Farm Deferrals | 2019 | (\$134,932.33) |
| | | 01-9000-27101-032 | Prepay Forest | 2019 | (\$11,447.25) |
| | | 01-9000-27101-033 | Prepay Clerical Error | 2019 | (\$204,875.56) |
| | 4004 | DEFUNDS & OVERVOUGHT | | Fund Total: | (\$486,966.17) |
| | 1001 | REFUNDS & OVER/SHORT | 0 10 1 | | * |
| | | 01-0000-11002 | Over and Short | 2019 | \$122.01 |
| | | 01-0000-27105 | Refund | 2019 | (\$43,520.77) |
| | 24 000 | 0 LC - REVENUE | | Fund Total: | (\$43,398.76) |
| | 24-000 | 24-0000-27101 | Revenue | 2018 | \$220.00 |
| | | 24-0000-27101 | Revenue | 2017 | \$80.00 |
| | | | | 2017 | \$60.00 |
| | | | | 2015 | \$266.21 |
| | | | | | |
| | | | | 2014 | \$463.25 |
| | | | | 2013 | \$40.00 |
| | | | | 2012 | \$28.45 |
| | | | | 2011 | \$20.00 |
| | | | | 2010 | \$20.00 |
| | | | | 2009 | \$40.00 |
| | | | | 2008 | \$15.00 |
| | | | | 2007 | \$30.00 |
| | | | | 2006 | \$15.00 |
| | | | | 2005 | \$15.00 |
| | | | | 2004 | \$15.00 |
| | | | | 2003 | \$15.00 |
| | | | | 2002 | \$15.00 |
| | | | | 2001 | \$15.00 |
| | | | | 2000 | \$15.00 |
| | | 24-2710450-46652 | Warrant Recording Fee Revenue | 2018 | \$352.00 |
| | | | | 2017 | \$128.00 |
| | | | | 2016 | \$96.00 |
| | | | | 2015 | \$32.00 |
| | | | | 2014 | \$58.07 |
| | | | | 2013 | \$64.00 |
| | | | | 2012 | \$45.52 |
| | | | | 2011 | \$32.00 |
| | | | | 2010 | \$32.00 |
| | | | | 2009 | \$64.00 |
| | | | | 2008 | \$32.00 |
| | | 24-2710460-46652 | HCSD Recording Fee Revenue | 2016 | \$63.00 |
| | | | | 2015 | \$21.00 |
| | | | | 2013 | \$38.11 |
| | | | | 2014 | \$42.00 |
| | | | | 2013 | \$42.00 \$22.75 |
| | | | | | |
| | | | | 2011 | \$16.00 \$16.00 |
| | | | | 2010 | \$16.00 |





Run: 11/7/2019 8:51:59 AM

Fund Revenue Distribution For Period

From 10-01-2019 To 10-31-2019

| District Fund Account Description Year | Davis d Davison |
|--|-----------------|
| · | Period Revenue |
| 24-2710460-46652 HCSD Recording Fee Revenue 2009 | \$32.00 |
| Fund Total: | \$2,574.36 |
| 24-0109 LC - MISC FEES | |
| 24-0109-43350-020 Late Filing Fees 2019 | \$2,018.83 |
| 24-0109-43370-040 Foreclosure Fee 2015 | \$100.00 |
| 2014 | \$725.00 |
| 24-0109-44450-020 Public Information(PTM) 2019 | \$1,416.50 |
| 24-0109-44450-080 Public Information(Appraisal) 2019 | \$170.00 |
| 24-0109-46684-020 AT Application Fee 2019 | \$100.00 |
| 24-0109-48985-040 Bank Return Item Fee 2016 | \$70.00 |
| Fund Total: | \$4,600.33 |
| District Total: | (\$523,190.24) |
| Totals by Year: 2019 | (\$526,659.60) |
| 2018 | \$572.00 |
| 2017 | \$208.00 |
| 2016 | \$289.00 |
| 2015 | \$419.21 |
| 2014 | \$1,284.43 |
| 2013 | \$146.00 |
| 2012 | \$96.72 |
| 2011 | \$68.00 |
| 2010 | \$68.00 |
| 2009 | \$136.00 |
| 2008 | \$47.00 |
| 2007 | \$30.00 |
| 2006 | \$15.00 |
| 2005 | \$15.00 |
| 2004 | \$15.00 |
| 2003 | \$15.00 |
| 2002 | \$15.00 |
| 2001 | \$15.00 |
| 2000 | \$15.00 |

Page 2



Run: 11/7/2019 8:51:59 AM

LANE COUNTY

| District | Fund | Account | Description | Year | Period Revenue |
|----------|---------|-----------------------------|------------------|-------------|----------------|
| STATE (| OF OREG | ON | | | |
| | 56-0000 | CAFR INTEREST TIER 1 | | | |
| | | 56-0000-27102 | Interest Revenue | 2018 | \$12,531.57 |
| | | | | 2017 | \$13,473.89 |
| | | | | 2016 | \$11,201.96 |
| | | | | 2015 | \$1,622.56 |
| | | | | 2014 | \$978.02 |
| | | | | 2013 | \$900.98 |
| | | | | 2012 | \$584.40 |
| | | | | 2011 | \$101.04 |
| | | | | 2010 | \$109.40 |
| | | | | 2009 | \$229.04 |
| | | | | 2008 | \$224.01 |
| | | | | 2007 | \$341.58 |
| | | | | 2006 | \$354.05 |
| | | | | 2005 | \$151.59 |
| | | | | 2004 | \$159.31 |
| | | | | 2003 | \$165.91 |
| | | | | 2002 | \$170.85 |
| | | | | 2001 | \$201.64 |
| | | | | 2000 | \$404.02 |
| | | | | 1999 | \$141.73 |
| | | | | Fund Total: | \$44,047.55 |
| | 56-0001 | CAFR INTEREST TIER 2 | | | |
| | | 56-0001-27102 | Interest Revenue | 2018 | \$4,232.63 |
| | | | | 2017 | \$4,557.81 |
| | | | | 2016 | \$3,808.18 |
| | | | | 2015 | \$552.43 |
| | | | | 2014 | \$335.59 |
| | | | | 2013 | \$307.71 |
| | | | | 2012 | \$207.02 |
| | | | | 2011 | \$35.12 |
| | | | | 2010 | \$38.23 |
| | | | | 2009 | \$79.08 |
| | | | | 2008 | \$75.25 |
| | | | | 2007 | \$114.74 |
| | | | | 2006 | \$121.48 |
| | | | | 2005 | \$53.01 |
| | | | | 2004 | \$56.50 |
| | | | | 2003 | \$59.01 |
| | | | | 2002 | \$56.97 |
| | | | | 2001 | \$68.88 |
| | | | | 2000 | \$133.78 |
| | | | | 1999 | \$48.17 |
| | | | | Fund Total: | \$14,941.59 |



Fund Revenue Distribution For Period From 10-01-2019 To 10-31-2019

District Fund Account Description Year **Period Revenue District Total:** \$58,989.14 2018 \$16,764.20 Totals by Year: 2017 \$18,031.70 2016 \$15,010.14 2015 \$2,174.99 2014 \$1,313.61 2013 \$1,208.69 2012 \$791.42 2011 \$136.16 2010 \$147.63 2009 \$308.12 2008 \$299.26 2007 \$456.32 2006 \$475.53 2005 \$204.60 2004 \$215.81 2003 \$224.92 2002 \$227.82

2001

2000

1999

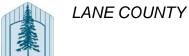
\$270.52

\$537.80

\$189.90



| District | Fund | Account | Description | Year | Period Revenue |
|----------|---------|----------------|---------------------------|--------------|---------------------|
| CITY OF | COBUR | G | | | |
| | 50-5005 | CITY OF COBURG | | | |
| | | 50-5005-27101 | Revenue | 2019 | \$31,923.57 |
| | | | | 2018 | \$480.50 |
| | | | | 2017 | \$198.68 |
| | | | | 2016 | \$101.45 |
| | | | | 2015 | \$1.40 |
| | | | | 2014 | \$4.73 |
| | | | | 2013 | \$3.47 |
| | | | | 2012 | \$2.31 |
| | | | | 2011 | \$0.35 |
| | | | | 2010 | \$0.34 |
| | | | | 2009 | \$0.61 |
| | | | | 2008 | \$0.59 |
| | | | | 2007 | \$0.83 |
| | | | | 2006 | \$0.80 |
| | | | | 2005 | \$0.33 |
| | | | | 2004 | \$0.31 |
| | | | | 2003 | \$0.33 |
| | | | | 2002 | \$0.29 |
| | | | | 2001 | \$0.33 |
| | | | | 2000 | \$0.58 |
| | | | | 1999 | \$0.21 |
| | | | | 1994 | \$0.11 |
| | | 50-5005-27102 | Interest Revenue | 2018 | \$24.19 |
| | | | | 2017 | \$25.45 |
| | | | | 2016 | \$21.63 |
| | | | | 2015 | \$3.84 |
| | | | | 2014 | \$1.74 |
| | | | | 2013 | \$1.41 |
| | | | | 2012 | \$1.09 |
| | | | | 2011 | \$0.20 |
| | | | | 2010 | \$0.21 |
| | | | | 2009 | \$0.42 |
| | | | | 2008 | \$0.44 |
| | | | | 2007 | \$0.69 |
| | | | | 2006 | \$0.72 |
| | | | | 2005 | \$0.32 |
| | | | | 2004 | \$0.33 |
| | | | | 2003 | \$0.37 |
| | | | | 2002 | \$0.35 |
| | | | | 2001 | \$0.42 |
| | | | | 2000 | \$0.77 |
| | | 50-5005-27103 | Refund Interest Revenue | 1999 2019 | \$0.29 (\$23.03) |
| | | 30-3003-27 103 | Refultu IIItetest Revenue | | (\$23.03) |
| | | | | Fund Total: | \$32,783.97 |



Account

District Fund

Fund Revenue Distribution For Period From 10-01-2019 To 10-31-2019

Description

| Distric | t Total: | \$32,783.97 |
|-----------------|----------|-------------|
| Totals by Year: | 2019 | \$31,900.54 |
| | 2018 | \$504.69 |
| | 2017 | \$224.13 |
| | 2016 | \$123.08 |
| | 2015 | \$5.24 |
| | 2014 | \$6.47 |
| | 2013 | \$4.88 |
| | 2012 | \$3.40 |
| | 2011 | \$0.55 |
| | 2010 | \$0.55 |
| | 2009 | \$1.03 |
| | 2008 | \$1.03 |
| | 2007 | \$1.52 |
| | 2006 | \$1.52 |
| | 2005 | \$0.65 |
| | 2004 | \$0.64 |
| | 2003 | \$0.70 |
| | 2002 | \$0.64 |
| | 2001 | \$0.75 |
| | 2000 | \$1.35 |
| | 1999 | \$0.50 |
| | 1994 | \$0.11 |

Year

Period Revenue



| District | Fund | Account | Description | Year | Period Revenue |
|----------|---------|-----------------------|-------------------------|--------------|----------------------|
| CITY OF | COTTAC | GE GROVE | | | |
| | 50-5010 | CITY OF COTTAGE GROVE | | | |
| | | 50-5010-27101 | Revenue | 2019 | \$197,208.87 |
| | | | | 2018 | \$3,198.80 |
| | | | | 2017 | \$1,392.62 |
| | | | | 2016 | \$716.28 |
| | | | | 2015 | \$10.04 |
| | | | | 2014 | \$42.15 |
| | | | | 2013 | \$29.34 |
| | | | | 2012 | \$17.27 |
| | | | | 2011 | \$2.65 |
| | | | | 2010 | \$2.50 |
| | | | | 2009 | \$4.44 |
| | | | | 2008 | \$4.14 |
| | | | | 2007 | \$5.70 |
| | | | | 2006 | \$5.28 |
| | | | | 2005 | \$2.08 |
| | | | | 2004 | \$1.83 |
| | | | | 2003 | \$1.55 |
| | | | | 2002 | \$1.82 |
| | | | | 2001 | \$2.05 |
| | | | | 2000 | \$3.92 |
| | | | | 1999 | \$1.38 |
| | | | | 1994 | \$1.00 |
| | | 50-5010-27102 | Interest Revenue | 2018 | \$161.00 |
| | | | | 2017 | \$178.16 |
| | | | | 2016 | \$152.78 |
| | | | | 2015 | \$27.62 |
| | | | | 2014 | \$15.41 |
| | | | | 2013 | \$11.97 |
| | | | | 2012 | \$8.22 |
| | | | | 2011 | \$1.44 |
| | | | | 2010 | \$1.54 |
| | | | | 2009 | \$3.09 |
| | | | | 2008 | \$3.14 |
| | | | | 2007 | \$4.78 |
| | | | | 2006 | \$4.70 |
| | | | | 2005 | \$2.02 |
| | | | | 2004 | \$1.90 \$1.73 |
| | | | | 2003 | \$1.73 \$2.15 |
| | | | | 2002 | \$2.15 |
| | | | | 2001 | \$2.58 \$5.24 |
| | | | | 2000 | \$5.21 \$1.01 |
| | | 50-5010-27103 | Refund Interest Revenue | 1999 2019 | \$1.91 (\$160.22) |
| | | | | Fund Total: | \$203,086.84 |



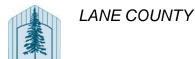
Fund Revenue Distribution For Period From 10-01-2019 To 10-31-2019

District Fund Year Period Revenue Description Account

| Distric | t Total: | \$203,086.84 |
|-----------------|----------|--------------|
| Totals by Year: | 2019 | \$197,048.65 |
| | 2018 | \$3,359.80 |
| | 2017 | \$1,570.78 |
| | 2016 | \$869.06 |
| | 2015 | \$37.66 |
| | 2014 | \$57.56 |
| | 2013 | \$41.31 |
| | 2012 | \$25.49 |
| | 2011 | \$4.09 |
| | 2010 | \$4.04 |
| | 2009 | \$7.53 |
| | 2008 | \$7.28 |
| | 2007 | \$10.48 |
| | 2006 | \$9.98 |
| | 2005 | \$4.10 |
| | 2004 | \$3.73 |
| | 2003 | \$3.28 |
| | 2002 | \$3.97 |
| | 2001 | \$4.63 |
| | 2000 | \$9.13 |
| | 1999 | \$3.29 |
| | 1994 | \$1.00 |



| District | Fund | Account | Description | Year | Period Revenue |
|----------|--------|------------------|-------------------------|--------------|---------------------|
| CITY OF | CRESW | | | | |
| | 50-501 | CITY OF CRESWELL | | | |
| | | 50-5015-27101 | Revenue | 2019 | \$42,967.51 |
| | | | | 2018 | \$690.12 |
| | | | | 2017 | \$295.97 |
| | | | | 2016 | \$151.01 |
| | | | | 2015 | \$2.08 |
| | | | | 2014 | \$8.74 |
| | | | | 2013 | \$6.16 |
| | | | | 2012 | \$3.61 |
| | | | | 2011 | \$0.52 |
| | | | | 2010 | \$0.50 |
| | | | | 2009 | \$0.86 |
| | | | | 2008 | \$0.80 |
| | | | | 2007 | \$1.06 |
| | | | | 2006 | \$0.96 |
| | | | | 2005 | \$0.36 |
| | | | | 2004 | \$0.32 |
| | | | | 2003 | \$0.29 |
| | | | | 2002 | \$0.27 |
| | | | | 2001 | \$0.29 |
| | | | | 2000 | \$0.53 |
| | | | | 1999 | \$0.17 |
| | | | | 1994 | \$0.10 |
| | | 50-5015-27102 | Interest Revenue | 2018 | \$34.73 |
| | | | | 2017 | \$37.84 |
| | | | | 2016 | \$32.21 |
| | | | | 2015 | \$5.78 |
| | | | | 2014 | \$3.21 |
| | | | | 2013 | \$2.51 |
| | | | | 2012 | \$1.72 |
| | | | | 2011 | \$0.28 |
| | | | | 2010 | \$0.31 |
| | | | | 2009 | \$0.61 |
| | | | | 2008 | \$0.59 |
| | | | | 2007 | \$0.89 |
| | | | | 2006 | \$0.86 |
| | | | | 2005 | \$0.35 |
| | | | | 2004 | \$0.34 \$0.33 |
| | | | | 2003 | \$0.32 \$0.31 |
| | | | | 2002 | \$0.31 |
| | | | | 2001 | \$0.36 |
| | | | | 2000 | \$0.69 |
| | | 50-5015-27103 | Refund Interest Revenue | 1999 2019 | \$0.24 (\$33.96) |
| | | | | Fund Total: | \$44,222.42 |



District Fund Account Description Year **Period Revenue District Total:** \$44,222.42 2019 \$42,933.55 Totals by Year: 2018 \$724.85 2017 \$333.81 2016 \$183.22 2015 \$7.86 2014 \$11.95 2013 \$8.67 2012 \$5.33 2011 \$0.80 2010 \$0.81 2009 \$1.47 2008 \$1.39 2007 \$1.95 2006 \$1.82 2005 \$0.71 2004 \$0.66 2003 \$0.61 2002 \$0.58

2001

2000

1999

1994

\$0.65

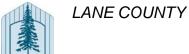
\$1.22

\$0.41

\$0.10



| District | Fund | Account | Description | Year | Period Revenue |
|----------|---------|----------------|-------------------------|-------------|----------------|
| CITY OF | EUGEN | Ξ | | | |
| | 50-5030 | CITY OF EUGENE | | | |
| | | 50-5030-27101 | Revenue | 2019 | \$5,147,823.06 |
| | | | | 2018 | \$84,148.10 |
| | | | | 2017 | \$35,765.85 |
| | | | | 2016 | \$18,339.84 |
| | | | | 2015 | \$255.73 |
| | | | | 2014 | \$1,054.86 |
| | | | | 2013 | \$740.23 |
| | | | | 2012 | \$434.16 |
| | | | | 2011 | \$64.60 |
| | | | | 2010 | \$63.35 |
| | | | | 2009 | \$116.83 |
| | | | | 2008 | \$98.66 |
| | | | | 2007 | \$139.34 |
| | | | | 2006 | \$146.02 |
| | | | | 2005 | \$59.13 |
| | | | | 2004 | \$59.30 |
| | | | | 2003 | \$57.48 |
| | | | | 2002 | \$51.32 |
| | | | | 2001 | \$58.47 |
| | | | | 2000 | \$106.52 |
| | | | | 1999 | \$35.14 |
| | | | | 1994 | \$20.97 |
| | | 50-5030-27102 | Interest Revenue | 2018 | \$4,234.92 |
| | | | | 2017 | \$4,575.54 |
| | | | | 2016 | \$3,912.05 |
| | | | | 2015 | \$702.03 |
| | | | | 2014 | \$385.69 |
| | | | | 2013 | \$301.92 |
| | | | | 2012 | \$206.53 |
| | | | | 2011 | \$35.20 |
| | | | | 2010 | \$38.97 |
| | | | | 2009 | \$81.35 |
| | | | | 2008 | \$75.55 |
| | | | | 2007 | \$116.96 |
| | | | | 2006 | \$129.75 |
| | | | | 2005 | \$57.32 |
| | | | | 2004 | \$61.72 |
| | | | | 2003 | \$63.89 |
| | | | | 2002 | \$60.71 |
| | | | | 2001 | \$73.34 |
| | | | | 2000 | \$141.22 |
| | | E0 E020 27402 | Defund Internet Dever | 1999 | \$48.57 |
| | | 50-5030-27103 | Refund Interest Revenue | 2019 | (\$4,125.91) |
| | | | | Fund Total: | \$5,300,816.28 |



District Fund

Fund Revenue Distribution For Period

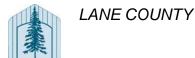
 From 10-01-2019 To 10-31-2019

 Account
 Description
 Year
 Period Revenue

| District To | otal: | \$5,300,816.28 |
|--------------------|-------|----------------|
| Totals by Year: 20 |)19 | \$5,143,697.15 |
| 20 |)18 | \$88,383.02 |
| 20 |)17 | \$40,341.39 |
| 20 |)16 | \$22,251.89 |
| 20 |)15 | \$957.76 |
| 20 |)14 | \$1,440.55 |
| 20 |)13 | \$1,042.15 |
| 20 |)12 | \$640.69 |
| 20 |)11 | \$99.80 |
| 20 |)10 | \$102.32 |
| 20 | 009 | \$198.18 |
| 20 | 800 | \$174.21 |
| 20 | 007 | \$256.30 |
| 20 | 006 | \$275.77 |
| 20 | 005 | \$116.45 |
| 20 | 004 | \$121.02 |
| 20 | 003 | \$121.37 |
| 20 | 002 | \$112.03 |
| 20 | 001 | \$131.81 |
| 20 | 000 | \$247.74 |
| 19 | 99 | \$83.71 |
| 19 | 994 | \$20.97 |



| District | Fund | Account | Description | Year | Period Revenue |
|----------|---------|------------------|-------------------------|--------------|------------------|
| CITY OF | FLORE | ICE | | | |
| | 50-5035 | CITY OF FLORENCE | | | |
| | | 50-5035-27101 | Revenue | 2019 | \$114,796.79 |
| | | | | 2018 | \$1,863.37 |
| | | | | 2017 | \$818.74 |
| | | | | 2016 | \$421.74 |
| | | | | 2015 | \$5.94 |
| | | | | 2014 | \$26.39 |
| | | | | 2013 | \$19.41 |
| | | | | 2012 | \$10.04 |
| | | | | 2011 | \$1.52 |
| | | | | 2010 | \$1.64 |
| | | | | 2009 | \$2.92 |
| | | | | 2008 | \$2.71 |
| | | | | 2007 | \$3.71 |
| | | | | 2006 | \$3.56 |
| | | | | 2005 | \$1.37 |
| | | | | 2004 | \$1.36 |
| | | | | 2003 | \$1.33 |
| | | | | 2002 | \$1.30 |
| | | | | 2001 | \$1.53 |
| | | | | 2000 | \$2.95 |
| | | | | 1999 | \$1.10 |
| | | 50 5005 07400 | Internal Develope | 1994 | \$0.70 |
| | | 50-5035-27102 | Interest Revenue | 2018 | \$93.79 |
| | | | | 2017 | \$104.76 |
| | | | | 2016 | \$90.01 |
| | | | | 2015 | \$16.38 |
| | | | | 2014 | \$9.65 |
| | | | | 2013 | \$7.92 |
| | | | | 2012 2011 | \$4.78 |
| | | | | 2010 | \$0.83 \$1.01 |
| | | | | 2010 | \$2.03 |
| | | | | 2009 | \$2.03 \$2.04 |
| | | | | 2007 | \$2.04 \$3.11 |
| | | | | 2006 | \$3.18 |
| | | | | 2005 | \$1.33 |
| | | | | 2004 | \$1.41 |
| | | | | 2003 | \$1.48 |
| | | | | 2002 | \$1.54 |
| | | | | 2001 | \$1.92 |
| | | | | 2000 | \$3.90 |
| | | | | 1999 | \$1.53 |
| | | 50-5035-27103 | Refund Interest Revenue | 2019 | (\$94.16) |
| | | | | Fund Total: | \$118,248.56 |



District Fund Account Description Year **Period Revenue District Total:** \$118,248.56 \$114,702.63 2019 Totals by Year: 2018 \$1,957.16 2017 \$923.50 2016 \$511.75 2015 \$22.32 2014 \$36.04 2013 \$27.33 2012 \$14.82 2011 \$2.35

2010

2009

2008

2007

2006

2005

2004

2003

2002

2001

2000

1999

1994

\$2.65

\$4.95

\$4.75

\$6.82

\$6.74

\$2.70

\$2.77

\$2.81

\$2.84

\$3.45

\$6.85

\$2.63

\$0.70



| District | Fund | Account | Description | Year | Period Revenue |
|----------|---------|-----------------------|-------------------------|--------------|--|
| CITY OF | JUNCTI | ON CITY | | | |
| | 50-5040 | CITY OF JUNCTION CITY | | | |
| | | 50-5040-27101 | Revenue | 2019 | \$115,700.26 |
| | | | | 2018 | \$1,819.93 |
| | | | | 2017 | \$771.64 |
| | | | | 2016 | \$391.43 |
| | | | | 2015 | \$5.45 |
| | | | | 2014 | \$22.54 |
| | | | | 2013 | \$15.63 |
| | | | | 2012 | \$9.18 |
| | | | | 2011 | \$1.34 |
| | | | | 2010 | \$1.26 |
| | | | | 2009 | \$2.23 |
| | | | | 2008 | \$2.05 |
| | | | | 2007 | \$2.62 |
| | | | | 2006 | \$2.48 |
| | | | | 2005 | \$0.98 |
| | | | | 2004 | \$0.97 |
| | | | | 2003 | \$0.95 |
| | | | | 2002 | \$0.94 |
| | | | | 2001 | \$1.06 |
| | | | | 2000 | \$2.06 |
| | | | | 1999 | \$0.68 |
| | | | | 1994 | \$0.45 |
| | | 50-5040-27102 | Interest Revenue | 2018 | \$91.58 |
| | | | | 2017 | \$98.69 |
| | | | | 2016 | \$83.51 |
| | | | | 2015 | \$14.99 |
| | | | | 2014 | \$8.24 |
| | | | | 2013 | \$6.38 |
| | | | | 2012 | \$4.38 |
| | | | | 2011 | \$0.73 |
| | | | | 2010 | \$0.78 |
| | | | | 2009 | \$1.56 |
| | | | | 2008 | \$1.49 |
| | | | | 2007 | \$2.20 |
| | | | | 2006 | \$2.20 |
| | | | | 2005 | \$0.95 \$4.04 |
| | | | | 2004 | \$1.01 \$1.05 |
| | | | | 2003 2002 | \$1.05 \$1.11 |
| | | | | 2002 | \$1.11 \$1.33 |
| | | | | 2000 | \$1.33 \$2.74 |
| | | | | 2000 1999 | \$2.74 \$0.94 |
| | | 50-5040-27103 | Refund Interest Revenue | 2019 | \$0.94 (\$88.38) |
| | | | | Fund Total: | \$118,993.61 |
| | | | | | Ţ.,,,,,,,,,,,,,,,,,,,,,,,,,,,,,,,,,,,, |



Fund Revenue Distribution For Period From 10-01-2019 To 10-31-2019

District Fund Account Description Year Period Revenue

District Total: \$118,993.61

| District Total: | \$118,993.61 |
|----------------------|--------------|
| Totals by Year: 2019 | \$115,611.88 |
| 2018 | \$1,911.51 |
| 2017 | \$870.33 |
| 2016 | \$474.94 |
| 2015 | \$20.44 |
| 2014 | \$30.78 |
| 2013 | \$22.01 |
| 2012 | \$13.56 |
| 2011 | \$2.07 |
| 2010 | \$2.04 |
| 2009 | \$3.79 |
| 2008 | \$3.54 |
| 2007 | \$4.82 |
| 2006 | \$4.68 |
| 2005 | \$1.93 |
| 2004 | \$1.98 |
| 2003 | \$2.00 |
| 2002 | \$2.05 |
| 2001 | \$2.39 |
| 2000 | \$4.80 |
| 1999 | \$1.62 |
| 1994 | \$0.45 |



| District | Fund | Account | Description | Year | Period Revenue |
|----------|---------|----------------|---------------------------|--------------|--------------------|
| CITY OF | LOWELI | <u> </u> | | | |
| | 50-5045 | CITY OF LOWELL | | | |
| | | 50-5045-27101 | Revenue | 2019 | \$6,088.19 |
| | | | | 2018 | \$98.36 |
| | | | | 2017 | \$43.27 |
| | | | | 2016 | \$22.25 |
| | | | | 2015 | \$0.32 |
| | | | | 2014 | \$1.31 |
| | | | | 2013 | \$0.91 |
| | | | | 2012 | \$0.54 |
| | | | | 2011 | \$0.09 |
| | | | | 2010 | \$0.07 |
| | | | | 2009 | \$0.12 |
| | | | | 2008 | \$0.11 |
| | | | | 2007 | \$0.15 |
| | | | | 2006 | \$0.15 |
| | | | | 2005 | \$0.05 |
| | | | | 2004 | \$0.05 |
| | | | | 2003 | \$0.05 |
| | | | | 2002 | \$0.05 |
| | | | | 2001 | \$0.06 |
| | | | | 2000 | \$0.11 |
| | | | | 1999 | \$0.04 |
| | | | | 1994 | \$0.03 |
| | | 50-5045-27102 | Interest Revenue | 2018 | \$4.97 |
| | | | | 2017 | \$5.54 |
| | | | | 2016 | \$4.73 |
| | | | | 2015 | \$0.85 |
| | | | | 2014 | \$0.47 |
| | | | | 2013 | \$0.38 |
| | | | | 2012 | \$0.26 |
| | | | | 2011 | \$0.04 |
| | | | | 2010 | \$0.05 |
| | | | | 2009 | \$0.10 |
| | | | | 2008 | \$0.08 |
| | | | | 2007 | \$0.13 |
| | | | | 2006 | \$0.14 |
| | | | | 2005 | \$0.05 |
| | | | | 2004 | \$0.05 |
| | | | | 2003 | \$0.06 |
| | | | | 2002 | \$0.06 |
| | | | | 2001 | \$0.07 |
| | | | | 2000 | \$0.15 |
| | | 50-5045-27103 | Refund Interest Revenue | 1999 2019 | \$0.05 (\$4.97) |
| | | 30 3040-21 100 | Notatia interest Neverlue | | - |
| | | | | Fund Total: | \$6,269.54 |



Account

District Fund

Fund Revenue Distribution For Period

From 10-01-2019 To 10-31-2019

Description

| District | Total: | \$6,269.54 |
|-----------------|--------|------------|
| Totals by Year: | 2019 | \$6,083.22 |
| | 2018 | \$103.33 |
| | 2017 | \$48.81 |
| | 2016 | \$26.98 |
| | 2015 | \$1.17 |
| | 2014 | \$1.78 |
| | 2013 | \$1.29 |
| | 2012 | \$0.80 |
| | 2011 | \$0.13 |
| | 2010 | \$0.12 |
| | 2009 | \$0.22 |
| | 2008 | \$0.19 |
| | 2007 | \$0.28 |
| | 2006 | \$0.29 |
| | 2005 | \$0.10 |
| | 2004 | \$0.10 |
| | 2003 | \$0.11 |
| | 2002 | \$0.11 |
| | 2001 | \$0.13 |
| | 2000 | \$0.26 |
| | 1999 | \$0.09 |
| | 1994 | \$0.03 |

Year

Period Revenue



| District | Fund | Account | Description | Year | Period Revenue |
|----------|---------|------------------|-------------------------|--------------|---------------------|
| CITY OF | OAKRID | GE | | | |
| | 50-5050 | CITY OF OAKRIDGE | | | |
| | | 50-5050-27101 | Revenue | 2019 | \$44,731.69 |
| | | | | 2018 | \$717.96 |
| | | | | 2017 | \$314.18 |
| | | | | 2016 | \$160.91 |
| | | | | 2015 | \$2.25 |
| | | | | 2014 | \$10.20 |
| | | | | 2013 | \$7.18 |
| | | | | 2012 | \$4.29 |
| | | | | 2011 | \$0.64 |
| | | | | 2010 | \$0.62 |
| | | | | 2009 | \$1.11 |
| | | | | 2008 | \$1.01 |
| | | | | 2007 | \$1.37 |
| | | | | 2006 | \$1.32 |
| | | | | 2005 | \$0.52 |
| | | | | 2004 | \$0.52 |
| | | | | 2003 | \$0.51 |
| | | | | 2002 | \$0.53 |
| | | | | 2001 | \$0.62 |
| | | | | 2000 | \$1.19 |
| | | | | 1999 | \$0.42 |
| | | | <u>-</u> | 1994 | \$0.27 |
| | | 50-5050-27102 | Interest Revenue | 2018 | \$36.15 |
| | | | | 2017 | \$40.19 |
| | | | | 2016 | \$34.29 |
| | | | | 2015 | \$6.20 |
| | | | | 2014 | \$3.71 |
| | | | | 2013 | \$2.93 |
| | | | | 2012 | \$2.04 |
| | | | | 2011 | \$0.36 |
| | | | | 2010 | \$0.38 |
| | | | | 2009 | \$0.78 |
| | | | | 2008 | \$0.76 |
| | | | | 2007 | \$1.15 |
| | | | | 2006 | \$1.19 |
| | | | | 2005 | \$0.51 |
| | | | | 2004 | \$0.55 |
| | | | | 2003 | \$0.58 |
| | | | | 2002 | \$0.63 |
| | | | | 2001 | \$0.77 |
| | | | | 2000 | \$1.57 |
| | | 50-5050-27103 | Refund Interest Revenue | 1999 2019 | \$0.58 (\$35.99) |
| | | | | Fund Total: | \$46,058.64 |



Fund Revenue Distribution For Period From 10-01-2019 To 10-31-2019

District Fund Period Revenue Description Year Account

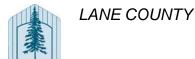
| District To | tal: | \$46,058.64 |
|--------------------|------|-------------|
| Totals by Year: 20 | 19 | \$44,695.70 |
| 20 | 18 | \$754.11 |
| 20 | 17 | \$354.37 |
| 20 | 16 | \$195.20 |
| 20 | 15 | \$8.45 |
| 20 | 14 | \$13.91 |
| 20 | 13 | \$10.11 |
| 20 | 12 | \$6.33 |
| 20 | 11 | \$1.00 |
| 20 | 10 | \$1.00 |
| 20 | 09 | \$1.89 |
| 20 | 08 | \$1.77 |
| 20 | 07 | \$2.52 |
| 20 | 06 | \$2.51 |
| 20 | 05 | \$1.03 |
| 20 | 04 | \$1.07 |
| 20 | 03 | \$1.09 |
| 20 | 02 | \$1.16 |
| 20 | 01 | \$1.39 |
| 20 | 00 | \$2.76 |
| 19 | 99 | \$1.00 |
| 19 | 94 | \$0.27 |



Run: 11/7/2019 8:51:59 AM

LANE COUNTY

| District | Fund | Account | Description | Year | Period Revenue |
|----------|---------|---------------------|-------------------------|-------------|----------------|
| CITY OF | SPRING | FIELD | | | _ |
| | 50-5055 | CITY OF SPRINGFIELD | | | |
| | | 50-5055-27101 | Revenue | 2019 | \$1,407,934.00 |
| | | | | 2018 | \$21,450.60 |
| | | | | 2017 | \$9,216.32 |
| | | | | 2016 | \$4,808.97 |
| | | | | 2015 | \$67.06 |
| | | | | 2014 | \$300.70 |
| | | | | 2013 | \$207.72 |
| | | | | 2012 | \$121.72 |
| | | | | 2011 | \$18.08 |
| | | | | 2010 | \$17.07 |
| | | | | 2009 | \$31.16 |
| | | | | 2008 | \$28.66 |
| | | | | 2007 | \$34.54 |
| | | | | 2006 | \$32.03 |
| | | | | 2005 | \$12.33 |
| | | | | 2004 | \$12.20 |
| | | | | 2003 | \$12.23 |
| | | | | 2002 | \$9.89 |
| | | | | 2001 | \$11.29 |
| | | | | 2000 | \$20.67 |
| | | | | 1999 | \$7.60 |
| | | | | 1994 | \$4.41 |
| | | 50-5055-27102 | Interest Revenue | 2018 | \$1,079.53 |
| | | | | 2017 | \$1,179.08 |
| | | | | 2016 | \$1,025.86 |
| | | | | 2015 | \$184.41 |
| | | | | 2014 | \$109.94 |
| | | | | 2013 | \$84.78 |
| | | | | 2012 | \$57.94 |
| | | | | 2011 | \$9.86 |
| | | | | 2010 | \$10.51 |
| | | | | 2009 | \$21.73 |
| | | | | 2008 | \$20.05 |
| | | | | 2007 | \$29.01 |
| | | | | 2006 | \$28.49 |
| | | | | 2005 | \$11.97 |
| | | | | 2004 | \$12.71 |
| | | | | 2003 | \$13.61 |
| | | | | 2002 | \$11.71 |
| | | | | 2001 | \$14.17 |
| | | | | 2000 | \$27.45 |
| | | | | 1999 | \$10.55 |
| | | 50-5055-27103 | Refund Interest Revenue | 2019 | (\$1,076.03) |
| | | | | Fund Total: | \$1,447,226.58 |



District Fund Account Description Year **Period Revenue District Total:** \$1,447,226.58 2019 \$1,406,857.97 Totals by Year: 2018 \$22,530.13 2017 \$10,395.40 2016 \$5,834.83 2015 \$251.47 2014 \$410.64 2013 \$292.50 2012 \$179.66 2011 \$27.94 2010 \$27.58 2009 \$52.89 2008 \$48.71

2007

2006

2005

2004

2003

2002

2001

2000

1999

1994

\$63.55

\$60.52

\$24.30

\$24.91

\$25.84

\$21.60

\$25.46

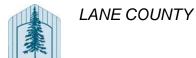
\$48.12

\$18.15

\$4.41



| District | Fund | Account | Description | Year | Period Revenue |
|----------|---------|----------------|--------------------------|-------------|----------------|
| CITY OF | VENETA | 1 | | | |
| | 50-5060 | CITY OF VENETA | | | |
| | | 50-5060-27101 | Revenue | 2019 | \$67,369.99 |
| | | | | 2018 | \$1,093.82 |
| | | | | 2017 | \$484.63 |
| | | | | 2016 | \$242.62 |
| | | | | 2015 | \$3.40 |
| | | | | 2014 | \$14.12 |
| | | | | 2013 | \$9.72 |
| | | | | 2012 | \$6.06 |
| | | | | 2011 | \$0.92 |
| | | | | 2010 | \$0.85 |
| | | | | 2009 | \$1.43 |
| | | | | 2008 | \$1.29 |
| | | | | 2007 | \$1.73 |
| | | | | 2006 | \$1.56 |
| | | | | 2005 | \$0.55 |
| | | | | 2004 | \$0.51 |
| | | | | 2003 | \$0.46 |
| | | | | 2002 | \$0.44 |
| | | | | 2001 | \$0.49 |
| | | | | 2000 | \$0.95 |
| | | | | 1999 | \$0.33 |
| | | | | 1994 | \$0.25 |
| | | 50-5060-27102 | Interest Revenue | 2018 | \$55.05 |
| | | | | 2017 | \$61.99 |
| | | | | 2016 | \$51.73 |
| | | | | 2015 | \$9.33 |
| | | | | 2014 | \$5.16 |
| | | | | 2013 | \$3.96 |
| | | | | 2012 | \$2.88 |
| | | | | 2011 | \$0.49 |
| | | | | 2010 | \$0.52 |
| | | | | 2009 | \$1.00 |
| | | | | 2008 | \$0.96 |
| | | | | 2007 | \$1.45 |
| | | | | 2006 | \$1.37 |
| | | | | 2005 | \$0.54 |
| | | | | 2004 | \$0.54 |
| | | | | 2003 | \$0.51 |
| | | | | 2002 | \$0.52 |
| | | | | 2001 | \$0.62 |
| | | | | 2000 | \$1.26 |
| | | 50 5000 07400 | Defined Interest Devices | 1999 | \$0.46 |
| | | 50-5060-27103 | Refund Interest Revenue | 2019 | (\$54.42) |
| | | | | Fund Total: | \$69,382.04 |



 District
 Fund
 Account
 Description
 Year
 Period Revenue

 District Total:
 \$69,382.04

 Totals by Year:
 2019
 \$67,315.57

| District Total: | \$69,382.04 |
|----------------------|-------------|
| Totals by Year: 2019 | \$67,315.57 |
| 2018 | \$1,148.87 |
| 2017 | \$546.62 |
| 2016 | \$294.35 |
| 2015 | \$12.73 |
| 2014 | \$19.28 |
| 2013 | \$13.68 |
| 2012 | \$8.94 |
| 2011 | \$1.41 |
| 2010 | \$1.37 |
| 2009 | \$2.43 |
| 2008 | \$2.25 |
| 2007 | \$3.18 |
| 2006 | \$2.93 |
| 2005 | \$1.09 |
| 2004 | \$1.05 |
| 2003 | \$0.97 |
| 2002 | \$0.96 |
| 2001 | \$1.11 |
| 2000 | \$2.21 |
| 1999 | \$0.79 |
| 1994 | \$0.25 |



| District | Fund | Account | Description | Year | Period Revenue |
|----------|---------|---------------|-------------------------|--------------|--------------------|
| CITY OF | WESTFI | R | | | _ |
| | 50-5065 | | | | |
| | | 50-5065-27101 | Revenue | 2019 | \$5,382.51 |
| | | | | 2018 | \$86.98 |
| | | | | 2017 | \$38.51 |
| | | | | 2016 | \$20.64 |
| | | | | 2015 | \$0.28 |
| | | | | 2014 | \$1.20 |
| | | | | 2013 | \$0.80 |
| | | | | 2012 | \$0.46 |
| | | | | 2011 | \$0.08 |
| | | | | 2010 | \$0.07 |
| | | | | 2009 | \$0.12 |
| | | | | 2008 | \$0.10 |
| | | | | 2007 | \$0.15 |
| | | | | 2006 | \$0.15 |
| | | | | 2005 | \$0.06 |
| | | | | 2004 | \$0.06 |
| | | | | 2003 | \$0.06 |
| | | | | 2002 | \$0.06 |
| | | | | 2001 | \$0.06 |
| | | | | 2000 | \$0.12 |
| | | | | 1999 | \$0.04 |
| | | | <u>-</u> | 1994 | \$0.02 |
| | | 50-5065-27102 | Interest Revenue | 2018 | \$4.38 |
| | | | | 2017 | \$4.94 |
| | | | | 2016 | \$4.42 |
| | | | | 2015 | \$0.80 |
| | | | | 2014 | \$0.43 |
| | | | | 2013 | \$0.33 |
| | | | | 2012 | \$0.22 |
| | | | | 2011 | \$0.03 |
| | | | | 2010 | \$0.04 |
| | | | | 2009 | \$0.08 |
| | | | | 2008 | \$0.08 |
| | | | | 2007 | \$0.13 |
| | | | | 2006 | \$0.13 |
| | | | | 2005 | \$0.06 |
| | | | | 2004 | \$0.06 |
| | | | | 2003 | \$0.06 \$0.07 |
| | | | | 2002 | \$0.07 \$0.08 |
| | | | | 2001 | \$0.08 \$0.17 |
| | | | | 2000 | \$0.17 \$0.05 |
| | | 50-5065-27103 | Refund Interest Revenue | 1999 2019 | \$0.05 (\$4.57) |
| | | | | Fund Total: | \$5,544.52 |



Run: 11/7/2019 8:51:59 AM

LANE COUNTY

Fund Revenue Distribution For Period From 10-01-2019 To 10-31-2019

District Fund Account Description Year **Period Revenue District Total:** \$5,544.52 \$5,377.94 2019 Totals by Year: 2018 \$91.36 2017 \$43.45 2016 \$25.06 2015 \$1.08 2014 \$1.63 2013 \$1.13 2012 \$0.68 2011 \$0.11 2010 \$0.11 2009 \$0.20 2008 \$0.18 2007 \$0.28 2006 \$0.28 2005 \$0.12 2004 \$0.12 2003 \$0.12 2002 \$0.13 2001 \$0.14

2000

1999

1994

\$0.29

\$0.09

\$0.02



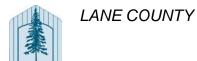
| District Fund Account | Description | Year | Period Revenue |
|-----------------------|-------------|----------------------|----------------|
| EUG TAX 13 | | | |
| 50-5036 EUG TAX 13 | | | |
| 50-5036-27101 | Revenue | 1994 | \$0.01 |
| | | Fund Total: | \$0.01 |
| | | District Total: | \$0.01 |
| | | Totals by Year: 1994 | \$0.01 |



| District Fund Account | Description | Year | Period Revenue |
|------------------------|-------------|----------------------|----------------|
| EUGENE TD93-06 | | | |
| 50-5038 EUGENE TD93-06 | | | |
| 50-5038-27101 | Revenue | 1994 | \$0.01 |
| | | Fund Total: | \$0.01 |
| | | District Total: | \$0.01 |
| | | Totals by Year: 1994 | \$0.01 |



| District | Fund | Account | Description | Year | Period Revenue |
|----------|---------|-----------------------------|-------------------------|-------------|----------------|
| BAILEY | SPENCE | R RURAL FIRE PROTECTION DIS | | | |
| | 60-6004 | BAILEY SPENCER RFPD | | | |
| | | 60-6004-27101 | Revenue | 2019 | \$5,846.12 |
| | | | | 2018 | \$95.33 |
| | | | | 2017 | \$41.27 |
| | | | | 2016 | \$20.86 |
| | | | | 2015 | \$0.28 |
| | | | | 2014 | \$1.21 |
| | | | | 2013 | \$0.85 |
| | | | | 2012 | \$0.49 |
| | | | | 2011 | \$0.08 |
| | | | | 2010 | \$0.07 |
| | | | | 2009 | \$0.12 |
| | | | | 2008 | \$0.10 |
| | | | | 2007 | \$0.15 |
| | | | | 2006 | \$0.15 |
| | | | | 2005 | \$0.06 |
| | | | | 2004 | \$0.06 |
| | | | | 2003 | \$0.06 |
| | | | | 2002 | \$0.06 |
| | | | | 2001 | \$0.06 |
| | | | | 2000 | \$0.12 |
| | | | | 1999 | \$0.04 |
| | | | | 1994 | \$0.03 |
| | | 60-6004-27102 | Interest Revenue | 2018 | \$4.80 |
| | | | | 2017 | \$5.26 |
| | | | | 2016 | \$4.47 |
| | | | | 2015 | \$0.79 |
| | | | | 2014 | \$0.44 |
| | | | | 2013 | \$0.35 |
| | | | | 2012 | \$0.22 |
| | | | | 2011 | \$0.03 |
| | | | | 2010 | \$0.04 |
| | | | | 2009 | \$0.08 |
| | | | | 2008 | \$0.08 |
| | | | | 2007 | \$0.13 |
| | | | | 2006 | \$0.13 |
| | | | | 2005 | \$0.06 |
| | | | | 2004 | \$0.06 |
| | | | | 2003 | \$0.06 |
| | | | | 2002 | \$0.07 |
| | | | | 2001 | \$0.08 |
| | | | | 2000 | \$0.17 |
| | | | 5.4.4.4.5.5 | 1999 | \$0.06 |
| | | 60-6004-27103 | Refund Interest Revenue | 2019 | (\$4.71) |
| | | | | Fund Total: | \$6,020.24 |



Fund Revenue Distribution For Period From 10-01-2019 To 10-31-2019

District Fund Account Description Year Period Revenue

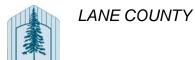
| District | Total: | \$6,020.24 |
|-----------------|--------|------------|
| Totals by Year: | 2019 | \$5,841.41 |
| | 2018 | \$100.13 |
| | 2017 | \$46.53 |
| | 2016 | \$25.33 |
| | 2015 | \$1.07 |
| | 2014 | \$1.65 |
| | 2013 | \$1.20 |
| | 2012 | \$0.71 |
| | 2011 | \$0.11 |
| | 2010 | \$0.11 |
| | 2009 | \$0.20 |
| | 2008 | \$0.18 |
| | 2007 | \$0.28 |
| | 2006 | \$0.28 |
| | 2005 | \$0.12 |
| | 2004 | \$0.12 |
| | 2003 | \$0.12 |
| | 2002 | \$0.13 |
| | 2001 | \$0.14 |
| | 2000 | \$0.29 |
| | 1999 | \$0.10 |
| | 1994 | \$0.03 |



| District Fund | Account | Description | Year | Period Revenue |
|---------------|-----------------------------|-------------------------|-------------|----------------|
| COBURG RURA | AL FIRE PROTECTION DISTRICT | | | |
| 60-600 | 08 COBURG RFPD | | | |
| | 60-6008-27101 | Revenue | 2019 | \$27,608.38 |
| | | | 2018 | \$430.84 |
| | | | 2017 | \$156.38 |
| | | | 2016 | \$79.48 |
| | | | 2015 | \$1.11 |
| | | | 2014 | \$4.46 |
| | | | 2013 | \$2.97 |
| | | | 2012 | \$1.88 |
| | | | 2011 | \$0.28 |
| | | | 2010 | \$0.27 |
| | | | 2009 | \$0.49 |
| | | | 2008 | \$0.47 |
| | | | 2007 | \$0.65 |
| | | | 2006 | \$0.61 |
| | | | 2005 | \$0.24 |
| | | | 2004 | \$0.24 |
| | | | 2003 | \$0.24 |
| | | | 2002 | \$0.22 |
| | | | 2001 | \$0.25 |
| | | | 2000 | \$0.48 |
| | | | 1999 | \$0.17 |
| | | | 1994 | \$0.05 |
| | 60-6008-27102 | Interest Revenue | 2018 | \$21.68 |
| | | | 2017 | \$20.01 |
| | | | 2016 | \$16.97 |
| | | | 2015 | \$3.05 |
| | | | 2014 | \$1.62 |
| | | | 2013 | \$1.20 |
| | | | 2012 | \$0.90 |
| | | | 2011 | \$0.15 |
| | | | 2010 | \$0.17 |
| | | | 2009 | \$0.34 |
| | | | 2008 | \$0.37 |
| | | | 2007 | \$0.53 |
| | | | 2006 | \$0.54 |
| | | | 2005 | \$0.23 |
| | | | 2004 | \$0.24 |
| | | | 2003 | \$0.26 |
| | | | 2002 | \$0.26 |
| | | | 2001 | \$0.31 |
| | | | 2000 | \$0.64 |
| | | 5 4 11 1 5 5 | 1999 | \$0.23 |
| | 60-6008-27103 | Refund Interest Revenue | 2019 | (\$18.57) |
| | | | Fund Total: | \$28,341.29 |
| 62-600 | | | | |
| | 62-6008-27101 | Revenue | 2017 | \$19.95 |
| | | | 2016 | \$9.02 |
| | | | 2015 | \$0.12 |
| | | | 2014 | \$0.65 |
| | | | 2013 | \$0.49 |
| | | | 2012 | \$0.35 |



| District Fund | Account | Description | Year | Period Revenue |
|---------------|---------------|-------------------------|-------------|----------------|
| | 62-6008-27101 | Revenue | 2011 | \$0.04 |
| | | | 2010 | \$0.05 |
| | | | 2009 | \$0.10 |
| | | | 2008 | \$0.09 |
| | | | 2007 | \$0.15 |
| | | | 2006 | \$0.15 |
| | | | 2005 | \$0.07 |
| | | | 2004 | \$0.08 |
| | | | 2003 | \$0.08 |
| | | | 2000 | \$0.03 |
| | | | 1999 | \$0.01 |
| | | | 1994 | \$0.01 |
| | 62-6008-27102 | Interest Revenue | 2017 | \$2.57 |
| | | | 2016 | \$1.93 |
| | | | 2015 | \$0.36 |
| | | | 2014 | \$0.25 |
| | | | 2013 | \$0.20 |
| | | | 2012 | \$0.16 |
| | | | 2011 | \$0.02 |
| | | | 2010 | \$0.03 |
| | | | 2009 | \$0.08 |
| | | | 2008 | \$0.08 |
| | | | 2007 | \$0.13 |
| | | | 2006 | \$0.13 |
| | | | 2005 | \$0.07 |
| | | | 2004 | \$0.08 |
| | | | 2003 | \$0.09 |
| | | | 2000 | \$0.04 |
| | | | 1999 | \$0.02 |
| | 62-6008-27103 | Refund Interest Revenue | 2019 | (\$1.61) |
| | | | Fund Total: | \$36.07 |



Fund Revenue Distribution For Period From 10-01-2019 To 10-31-2019

District Fund Account Description Year Period Revenue

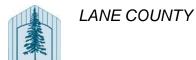
| District | Total: | \$28,377.36 |
|-----------------|--------|-------------|
| Totals by Year: | 2019 | \$27,588.20 |
| | 2018 | \$452.52 |
| | 2017 | \$198.91 |
| | 2016 | \$107.40 |
| | 2015 | \$4.64 |
| | 2014 | \$6.98 |
| | 2013 | \$4.86 |
| | 2012 | \$3.29 |
| | 2011 | \$0.49 |
| | 2010 | \$0.52 |
| | 2009 | \$1.01 |
| | 2008 | \$1.01 |
| | 2007 | \$1.46 |
| | 2006 | \$1.43 |
| | 2005 | \$0.61 |
| | 2004 | \$0.64 |
| | 2003 | \$0.67 |
| | 2002 | \$0.48 |
| | 2001 | \$0.56 |
| | 2000 | \$1.19 |
| | 1999 | \$0.43 |
| | 1994 | \$0.06 |



| District | Fund | Account | Description | Year | Period Revenue |
|----------|---------|-----------------------------|------------------|-----------------|----------------|
| CRESW | ELL RUR | AL FIRE PROTECTION DISTRICT | | | |
| | 60-6012 | CRESWELL RFPD | | | |
| | | 60-6012-27101 | Revenue | 2002 | \$0.25 |
| | | | | 2001 | \$0.28 |
| | | | | 2000 | \$0.51 |
| | | | | 1999 | \$0.17 |
| | | | | 1994 | \$0.10 |
| | | 60-6012-27102 | Interest Revenue | 2002 | \$0.29 |
| | | | | 2001 | \$0.34 |
| | | | | 2000 | \$0.68 |
| | | | | 1999 | \$0.24 |
| | | | | Fund Total: | \$2.86 |
| | | | | District Total: | \$2.86 |
| | | | Totals by | y Year: 2002 | \$0.54 |
| | | | | 2001 | \$0.62 |
| | | | | 2000 | \$1.19 |
| | | | | 1999 | \$0.41 |
| | | | | 1994 | \$0.10 |



| District | Fund | Account | Description | Year | Period Revenue |
|----------|---------|--------------------------|-------------------------|-------------|----------------|
| DEXTER | RURAL | FIRE PROTECTION DISTRICT | | | |
| | 60-6020 | DEXTER RFPD | | | |
| | | 60-6020-27101 | Revenue | 2019 | \$14,728.39 |
| | | | | 2018 | \$238.38 |
| | | | | 2017 | \$106.00 |
| | | | | 2016 | \$53.85 |
| | | | | 2015 | \$0.76 |
| | | | | 2014 | \$3.15 |
| | | | | 2013 | \$2.18 |
| | | | | 2012 | \$1.27 |
| | | | | 2011 | \$0.25 |
| | | | | 2010 | \$0.23 |
| | | | | 2009 | \$0.41 |
| | | | | 2008 | \$0.39 |
| | | | | 2007 | \$0.54 |
| | | | | 2006 | \$0.34 |
| | | | | 2005 | \$0.13 |
| | | | | 2004 | \$0.13 |
| | | | | 2003 | \$0.13 |
| | | | | 2002 | \$0.11 |
| | | | | 2001 | \$0.13 |
| | | | | 2000 | \$0.24 |
| | | | | 1999 | \$0.09 |
| | | | | 1994 | \$0.03 |
| | | 60-6020-27102 | Interest Revenue | 2018 | \$11.99 |
| | | | | 2017 | \$13.56 |
| | | | | 2016 | \$11.50 |
| | | | | 2015 | \$2.07 |
| | | | | 2014 | \$1.15 |
| | | | | 2013 | \$0.89 |
| | | | | 2012 | \$0.61 |
| | | | | 2011 | \$0.13 |
| | | | | 2010 | \$0.14 |
| | | | | 2009 | \$0.29 |
| | | | | 2008 | \$0.30 |
| | | | | 2007 | \$0.45 |
| | | | | 2006 | \$0.31 |
| | | | | 2005 | \$0.13 |
| | | | | 2004 | \$0.14 |
| | | | | 2003 | \$0.14 |
| | | | | 2002 | \$0.13 |
| | | | | 2001 | \$0.16 |
| | | | | 2000 | \$0.34 |
| | | | | 1999 | \$0.12 |
| | | 60-6020-27103 | Refund Interest Revenue | 2019 | (\$12.03) |
| | | | | Fund Total: | \$15,169.65 |



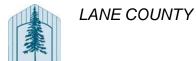
Fund Revenue Distribution For Period From 10-01-2019 To 10-31-2019

District Fund Account Description Year Period Revenue

| District Total: | | \$15,169.65 |
|-----------------|------|-------------|
| Totals by Year: | 2019 | \$14,716.36 |
| | 2018 | \$250.37 |
| | 2017 | \$119.56 |
| | 2016 | \$65.35 |
| | 2015 | \$2.83 |
| | 2014 | \$4.30 |
| | 2013 | \$3.07 |
| | 2012 | \$1.88 |
| | 2011 | \$0.38 |
| | 2010 | \$0.37 |
| | 2009 | \$0.70 |
| | 2008 | \$0.69 |
| | 2007 | \$0.99 |
| | 2006 | \$0.65 |
| | 2005 | \$0.26 |
| | 2004 | \$0.27 |
| | 2003 | \$0.27 |
| | 2002 | \$0.24 |
| | 2001 | \$0.29 |
| | 2000 | \$0.58 |
| | 1999 | \$0.21 |
| | 1994 | \$0.03 |



| District | Fund | Account | Description | Year | Period Revenue |
|----------|---------|----------------------------|---------------------------------------|--------------|---------------------|
| EUGEN | E RURAL | FIRE PROTECTION DISTRICT 1 | | | |
| | 60-6028 | B EUGENE RFPD 1 | | | |
| | | 60-6028-27101 | Revenue | 2019 | \$15,999.70 |
| | | | | 2018 | \$261.13 |
| | | | | 2017 | \$112.99 |
| | | | | 2016 | \$57.85 |
| | | | | 2015 | \$0.80 |
| | | | | 2014 | \$3.29 |
| | | | | 2013 | \$2.12 |
| | | | | 2012 | \$1.07 |
| | | | | 2011 | \$0.14 |
| | | | | 2010 | \$0.13 |
| | | | | 2009 | \$0.27 |
| | | | | 2008 | \$0.25 |
| | | | | 2007 | \$0.44 |
| | | | | 2006 | \$0.41 |
| | | | | 2005 | \$0.16 |
| | | | | 2004 | \$0.11 |
| | | | | 2003 | \$0.15 |
| | | | | 2002 | \$0.15 |
| | | | | 2001 | \$0.17 |
| | | | | 2000 | \$0.33 |
| | | | | 1999 | \$0.11 |
| | | | _ | 1994 | \$0.04 |
| | | 60-6028-27102 | Interest Revenue | 2018 | \$13.15 |
| | | | | 2017 | \$14.48 |
| | | | | 2016 | \$12.35 |
| | | | | 2015 | \$2.24 |
| | | | | 2014 | \$1.20 |
| | | | | 2013 | \$0.86 |
| | | | | 2012 | \$0.52 |
| | | | | 2011 | \$0.09 |
| | | | | 2010 | \$0.08 |
| | | | | 2009 | \$0.19 |
| | | | | 2008 | \$0.22 |
| | | | | 2007 | \$0.38 |
| | | | | 2006 | \$0.37 |
| | | | | 2005 | \$0.16 |
| | | | | 2004 | \$0.11 |
| | | | | 2003 | \$0.17 |
| | | | | 2002 | \$0.18 |
| | | | | 2001 | \$0.22 |
| | | | | 2000 | \$0.43 |
| | | 60-6028-27103 | Refund Interest Revenue | 1999 2019 | \$0.16 (\$12.98) |
| | | | · · · · · · · · · · · · · · · · · · · | Fund Total: | \$16,476.39 |
| | | | | . aa rotai. | φ10, 410.00 |



Account

District Fund

Fund Revenue Distribution For Period

Period Revenue

Period Revenue

| | _ | |
|-----------------|----------|-------------|
| Distric | t Total: | \$16,476.39 |
| Totals by Year: | 2019 | \$15,986.72 |
| | 2018 | \$274.28 |
| | 2017 | \$127.47 |
| | 2016 | \$70.20 |
| | 2015 | \$3.04 |
| | 2014 | \$4.49 |
| | 2013 | \$2.98 |
| | 2012 | \$1.59 |
| | 2011 | \$0.23 |
| | 2010 | \$0.21 |
| | 2009 | \$0.46 |
| | 2008 | \$0.47 |
| | 2007 | \$0.82 |
| | 2006 | \$0.78 |
| | 2005 | \$0.32 |
| | 2004 | \$0.22 |
| | 2003 | \$0.32 |
| | 2002 | \$0.33 |
| | 2001 | \$0.39 |
| | 2000 | \$0.76 |
| | 1999 | \$0.27 |
| | 1994 | \$0.04 |



| District | Fund | Account | Description | Year | Period Revenue |
|----------|---------|----------------------------|-------------------------|-------------|----------------|
| GOSHE | N RURAL | . FIRE PROTECTION DISTRICT | | | |
| | 60-6032 | 2 GOSHEN RFPD | | | |
| | | 60-6032-27101 | Revenue | 2019 | \$27,968.29 |
| | | | | 2018 | \$454.80 |
| | | | | 2017 | \$199.85 |
| | | | | 2016 | \$103.49 |
| | | | | 2015 | \$1.44 |
| | | | | 2014 | \$6.04 |
| | | | | 2013 | \$4.22 |
| | | | | 2012 | \$2.49 |
| | | | | 2011 | \$0.28 |
| | | | | 2010 | \$0.27 |
| | | | | 2009 | \$0.48 |
| | | | | 2008 | \$0.46 |
| | | | | 2007 | \$0.63 |
| | | | | 2006 | \$0.58 |
| | | | | 2005 | \$0.22 |
| | | | | 2004 | \$0.22 |
| | | | | 2003 | \$0.22 |
| | | | | 2002 | \$0.22 |
| | | | | 2001 | \$0.25 |
| | | | | 2000 | \$0.46 |
| | | | | 1999 | \$0.16 |
| | | | | 1994 | \$0.11 |
| | | 60-6032-27102 | Interest Revenue | 2018 | \$22.89 |
| | | | | 2017 | \$25.54 |
| | | | | 2016 | \$22.12 |
| | | | | 2015 | \$3.96 |
| | | | | 2014 | \$2.20 |
| | | | | 2013 | \$1.72 |
| | | | | 2012 | \$1.18 |
| | | | | 2011 | \$0.15 |
| | | | | 2010 | \$0.16 |
| | | | | 2009 | \$0.34 |
| | | | | 2008 | \$0.35 |
| | | | | 2007 | \$0.53 |
| | | | | 2006 | \$0.51 |
| | | | | 2005 | \$0.21 |
| | | | | 2004 | \$0.23 |
| | | | | 2003 | \$0.24 |
| | | | | 2002 | \$0.26 |
| | | | | 2001 | \$0.31 |
| | | | | 2000 | \$0.62 |
| | | | | 1999 | \$0.22 |
| | | 60-6032-27103 | Refund Interest Revenue | 2019 | (\$23.09) |
| | | | | Fund Total: | \$28,805.83 |



Fund Revenue Distribution For Period From 10-01-2019 To 10-31-2019

District Fund Account Description Year Period Revenue

| District Total | \$28,805.83 |
|----------------------|--------------------|
| T-1-1-1-1 | |
| Totals by Year: 2019 | * , |
| 2018 | \$477.69 |
| 2017 | \$225.39 |
| 2016 | \$125.61 |
| 2015 | \$5.40 |
| 2014 | \$8.24 |
| 2013 | \$5.94 |
| 2012 | \$3.67 |
| 2011 | \$0.43 |
| 2010 | \$0.43 |
| 2009 | \$0.82 |
| 2008 | \$0.81 |
| 2007 | \$1.16 |
| 2006 | \$1.09 |
| 2005 | \$0.43 |
| 2004 | \$0.45 |
| 2003 | \$0.46 |
| 2002 | \$0.48 |
| 2001 | \$0.56 |
| 2000 | \$1.08 |
| 1999 | \$0.38 |
| 1994 | \$0.11 |



Fund Revenue Distribution For Period From 10-01-2019 To 10-31-2019

| District | Fund | Account | Description | Year | Period Revenue |
|----------|---------|------------------------------|-------------------------|-------------|----------------|
| HAZELD | ELL RUF | RAL FIRE PROTECTION DISTRICT | | | |
| | | HAZELDELL RFPD | | | |
| | | 1 | Revenue | 2019 | \$6,552.27 |
| | | | | 2018 | \$106.75 |
| | | | | 2017 | \$46.95 |
| | | | | 2016 | \$24.00 |
| | | | | 2015 | \$0.32 |
| | | | | 2014 | \$0.94 |
| | | | | 2013 | \$0.97 |
| | | | | 2012 | \$0.57 |
| | | | | 2011 | \$0.09 |
| | | | | 2010 | \$0.08 |
| | | | | 2009 | \$0.14 |
| | | | | 2008 | \$0.14 |
| | | | | 2007 | \$0.18 |
| | | | | 2006 | \$0.17 |
| | | | | 2005 | \$0.07 |
| | | | | 2004 | \$0.07 |
| | | | | 2003 | \$0.06 |
| | | 60-6034-27102 | Interest Revenue | 2018 | \$5.37 |
| | | | | 2017 | \$6.02 |
| | | | | 2016 | \$5.12 |
| | | | | 2015 | \$0.93 |
| | | | | 2014 | \$0.32 |
| | | | | 2013 | \$0.40 |
| | | | | 2012 | \$0.28 |
| | | | | 2011 | \$0.04 |
| | | | | 2010 | \$0.05 |
| | | | | 2009 | \$0.10 |
| | | | | 2008 | \$0.10 |
| | | | | 2007 | \$0.16 |
| | | | | 2006 | \$0.17 |
| | | | | 2005 | \$0.07 |
| | | | | 2004 | \$0.08 |
| | | | B 4 11 1 1 B | 2003 | \$0.07 |
| | | 60-6034-27103 | Refund Interest Revenue | 2019 | (\$5.36) |
| | | | | Fund Total: | \$6,747.69 |

Page 1



Fund Revenue Distribution For Period From 10-01-2019 To 10-31-2019

District Fund Account Description Year **Period Revenue District Total:** \$6,747.69 2019 \$6,546.91 Totals by Year: 2018 \$112.12 2017 \$52.97 2016 \$29.12 2015 \$1.25 2014 \$1.26 2013 \$1.37 2012 \$0.85 2011 \$0.13 2010 \$0.13 2009 \$0.24 2008 \$0.24 2007 \$0.34 2006 \$0.34 2005 \$0.14

2004


2003

\$0.15

\$0.13



| District | Fund | Account | Description | Year | Period Revenue |
|----------|---------|----------------------------|--------------------------|-------------|---------------------|
| JUNCTI | | RURAL FIRE PROTECTION DIST | | | |
| | 60-6036 | | | | |
| | | 60-6036-27101 | Revenue | 2019 | \$56,214.00 |
| | | | | 2018 | \$893.34 |
| | | | | 2017 | \$385.01 |
| | | | | 2016 | \$195.59 |
| | | | | 2015 | \$2.75 |
| | | | | 2014 | \$14.19 |
| | | | | 2013 | \$9.92 |
| | | | | 2012 | \$6.00 |
| | | | | 2011 | \$0.61 |
| | | | | 2010 | \$0.57 |
| | | | | 2009 | \$1.06 |
| | | | | 2008 | \$0.98 |
| | | | | 2007 | \$1.50 |
| | | | | 2006 | \$1.39 |
| | | | | 2005 | \$0.58 |
| | | | | 2004 | \$0.34 |
| | | | | 2003 | \$0.33 |
| | | | | 2002 | \$0.33 |
| | | | | 2001 | \$0.21 |
| | | | | 2000 | \$0.39 |
| | | | | 1999 | \$0.14 |
| | | | | 1994 | \$0.09 |
| | | 60-6036-27102 | Interest Revenue | 2018 | \$44.96 |
| | | | | 2017 | \$49.26 |
| | | | | 2016 | \$41.73 |
| | | | | 2015 | \$7.59 |
| | | | | 2014 | \$5.19 |
| | | | | 2013 | \$4.05 |
| | | | | 2012 | \$2.86 |
| | | | | 2011 | \$0.34 |
| | | | | 2010 | \$0.36 |
| | | | | 2009 | \$0.74 |
| | | | | 2008 | \$0.79 |
| | | | | 2007 | \$1.26 |
| | | | | 2006 | \$1.24 |
| | | | | 2005 | \$0.56 |
| | | | | 2004 | \$0.35 |
| | | | | 2003 | \$0.37 |
| | | | | 2002 | \$0.39 |
| | | | | 2001 | \$0.26 |
| | | | | 2000 | \$0.52 |
| | | 60 6036 37403 | Refund Interest Revenue | 1999 | \$0.20 (\$44.00) |
| | | 60-6036-27103 | Refulid interest Revenue | 2019 | (\$44.00) |
| | | | | Fund Total: | \$57,848.34 |



Account

District Fund

Fund Revenue Distribution For Period

From 10-01-2019 To 10-31-2019

Description

Year

Period Revenue

| Distric | t Total: | \$57,848.34 |
|-----------------|----------|-------------|
| Totals by Year: | 2019 | \$56,170.00 |
| | 2018 | \$938.30 |
| | 2017 | \$434.27 |
| | 2016 | \$237.32 |
| | 2015 | \$10.34 |
| | 2014 | \$19.38 |
| | 2013 | \$13.97 |
| | 2012 | \$8.86 |
| | 2011 | \$0.95 |
| | 2010 | \$0.93 |
| | 2009 | \$1.80 |
| | 2008 | \$1.77 |
| | 2007 | \$2.76 |
| | 2006 | \$2.63 |
| | 2005 | \$1.14 |
| | 2004 | \$0.69 |
| | 2003 | \$0.70 |
| | 2002 | \$0.72 |
| | 2001 | \$0.47 |
| | 2000 | \$0.91 |
| | 1999 | \$0.34 |
| | 1994 | \$0.09 |



| District | Fund | Account | Description | Year | Period Revenue |
|----------|---------|---------------------------|-------------------------|-------------|----------------|
| LAKE C | REEK RU | IRAL FIRE PROTECTION DIST | | | |
| | 60-6039 | | | | |
| | | 60-6039-27101 | Revenue | 2019 | \$4,922.40 |
| | | | | 2018 | \$79.30 |
| | | | | 2017 | \$35.70 |
| | | | | 2016 | \$18.62 |
| | | | | 2015 | \$0.26 |
| | | | | 2014 | \$1.09 |
| | | | | 2013 | \$0.73 |
| | | | | 2012 | \$0.46 |
| | | | | 2011 | \$0.07 |
| | | | | 2010 | \$0.06 |
| | | | | 2009 | \$0.11 |
| | | | | 2008 | \$0.10 |
| | | | | 2007 | \$0.15 |
| | | | | 2006 | \$0.13 |
| | | | | 2005 | \$0.05 |
| | | | | 2004 | \$0.05 |
| | | | | 2003 | \$0.05 |
| | | | | 2002 | \$0.05 |
| | | | | 2001 | \$0.06 |
| | | | | 2000 | \$0.12 |
| | | | | 1999 | \$0.04 |
| | | | | 1994 | \$0.01 |
| | | 60-6039-27102 | Interest Revenue | 2018 | \$3.98 |
| | | | | 2017 | \$4.60 |
| | | | | 2016 | \$3.96 |
| | | | | 2015 | \$0.74 |
| | | | | 2014 | \$0.41 |
| | | | | 2013 | \$0.29 |
| | | | | 2012 | \$0.22 |
| | | | | 2011 | \$0.03 |
| | | | | 2010 | \$0.04 |
| | | | | 2009 | \$0.08 |
| | | | | 2008 | \$0.07 |
| | | | | 2007 | \$0.12 |
| | | | | 2006 | \$0.12 |
| | | | | 2005 | \$0.05 |
| | | | | 2004 | \$0.06 |
| | | | | 2003 | \$0.06 |
| | | | | 2002 | \$0.06 |
| | | | | 2001 | \$0.08 |
| | | | | 2000 | \$0.16 |
| | | | | 1999 | \$0.05 |
| | | 60-6039-27103 | Refund Interest Revenue | 2019 | (\$4.13) |
| | | | | Fund Total: | \$5,070.66 |



Fund Revenue Distribution For Period From 10-01-2019 To 10-31-2019

 District
 Fund
 Account
 Description
 Year
 Period Revenue

 District Total:
 \$5,070.66

 Totals by Year:
 2019
 \$4,918.27


| District Total: | | \$5,070.66 |
|-------------------|------|------------|
| Totals by Year: 2 | 2019 | \$4,918.27 |
| 2 | 2018 | \$83.28 |
| 2 | 2017 | \$40.30 |
| 2 | 2016 | \$22.58 |
| 2 | 2015 | \$1.00 |
| 2 | 2014 | \$1.50 |
| 2 | 2013 | \$1.02 |
| 2 | 2012 | \$0.68 |
| 2 | 2011 | \$0.10 |
| 2 | 2010 | \$0.10 |
| 2 | 2009 | \$0.19 |
| 2 | 2008 | \$0.17 |
| 2 | 2007 | \$0.27 |
| 2 | 2006 | \$0.25 |
| 2 | 2005 | \$0.10 |
| 2 | 2004 | \$0.11 |
| 2 | 2003 | \$0.11 |
| 2 | 2002 | \$0.11 |
| 2 | 2001 | \$0.14 |
| 2 | 2000 | \$0.28 |
| 1 | 999 | \$0.09 |
| 1 | 994 | \$0.01 |



| District Fur | nd Account | Description | Year | Period Revenue |
|--------------|-------------------------------|-------------------------|-------------|----------------|
| LANE FIRE A | UTHORITY | | | |
| 60- | 6030 LANE COUNTY FIRE DISTRIC | T #1 | | |
| | 60-6030-27101 | Revenue | 2016 | \$401.38 |
| | | | 2015 | \$5.59 |
| | | | 2014 | \$23.44 |
| | | | 2013 | \$16.20 |
| | | | 2012 | \$9.44 |
| | | | 2011 | \$1.43 |
| | | | 2010 | \$1.34 |
| | | | 2009 | \$2.39 |
| | | | 2008 | \$2.24 |
| | | | 2007 | \$3.05 |
| | | | 2006 | \$2.89 |
| | | | 2005 | \$1.11 |
| | | | 2004 | \$1.09 |
| | | | 2003 | \$1.06 |
| | | | 2002 | \$1.04 |
| | | | 2001 | \$1.16 |
| | | | 2000 | \$2.24 |
| | | | 1999 | \$0.77 |
| | | | 1994 | \$0.49 |
| | 60-6030-27102 | Interest Revenue | 2016 | \$85.62 |
| | | | 2015 | \$15.40 |
| | | | 2014 | \$8.56 |
| | | | 2013 | \$6.63 |
| | | | 2012 | \$4.50 |
| | | | 2011 | \$0.78 |
| | | | 2010 | \$0.83 |
| | | | 2009 | \$1.66 |
| | | | 2008 | \$1.68 |
| | | | 2007 | \$2.56 |
| | | | 2006 | \$2.58 |
| | | | 2005 | \$1.08 |
| | | | 2004 | \$1.13 |
| | | | 2003 | \$1.18 |
| | | | 2002 | \$1.24 |
| | | | 2001 | \$1.46 |
| | | | 2000 | \$2.97 |
| | | | 1999 | \$1.06 |
| | 60-6030-27103 | Refund Interest Revenue | 2019 | (\$68.80) |
| | | | Fund Total: | \$550.47 |
| 60- | 6040 LANE FIRE AUTHORITY | | | |
| | 60-6040-27101 | Revenue | 2019 | \$193,387.79 |
| | | | 2018 | \$3,151.73 |
| | | | 2017 | \$1,383.85 |
| | | | 2016 | \$297.23 |
| | | | 2015 | \$4.11 |
| | | | 2014 | \$15.97 |
| | | | 2013 | \$11.25 |
| | | | 2012 | \$6.49 |
| | | | 2011 | \$0.96 |
| | | | 2010 | \$0.93 |
| | | | 2009 | \$1.70 |



| District Fund | Account | Description | Year | Period Revenue |
|---------------|---------------|-------------------------|-------------|----------------|
| | 60-6040-27101 | Revenue | 2008 | \$1.52 |
| | | | 2007 | \$2.14 |
| | | | 2006 | \$2.04 |
| | | | 2005 | \$0.80 |
| | | | 2004 | \$0.79 |
| | | | 2003 | \$0.78 |
| | | | 2002 | \$0.78 |
| | | | 2001 | \$0.88 |
| | | | 2000 | \$1.69 |
| | | | 1999 | \$0.60 |
| | | | 1994 | \$0.38 |
| | 60-6040-27102 | Interest Revenue | 2018 | \$158.58 |
| | | | 2017 | \$177.04 |
| | | | 2016 | \$63.39 |
| | | | 2015 | \$11.32 |
| | | | 2014 | \$5.84 |
| | | | 2013 | \$4.61 |
| | | | 2012 | \$3.09 |
| | | | 2011 | \$0.52 |
| | | | 2010 | \$0.57 |
| | | | 2009 | \$1.19 |
| | | | 2008 | \$1.18 |
| | | | 2007 | \$1.81 |
| | | | 2006 | \$1.82 |
| | | | 2005 | \$0.78 |
| | | | 2004 | \$0.82 |
| | | | 2003 | \$0.87 |
| | | | 2002 | \$0.93 |
| | | | 2001 | \$1.10 |
| | | | 2000 | \$2.26 |
| | | | 1999 | \$0.82 |
| | 60-6040-27103 | Refund Interest Revenue | 2019 | (\$87.89) |
| | | | Fund Total: | \$198,625.06 |



Account

District Fund

Fund Revenue Distribution For Period

From 10-01-2019 To 10-31-2019

Description

Year

Period Revenue

| Distric | t Total: | \$199,175.53 |
|-----------------|----------|--------------|
| Totals by Year: | 2019 | \$193,231.10 |
| | 2018 | \$3,310.31 |
| | 2017 | \$1,560.89 |
| | 2016 | \$847.62 |
| | 2015 | \$36.42 |
| | 2014 | \$53.81 |
| | 2013 | \$38.69 |
| | 2012 | \$23.52 |
| | 2011 | \$3.69 |
| | 2010 | \$3.67 |
| | 2009 | \$6.94 |
| | 2008 | \$6.62 |
| | 2007 | \$9.56 |
| | 2006 | \$9.33 |
| | 2005 | \$3.77 |
| | 2004 | \$3.83 |
| | 2003 | \$3.89 |
| | 2002 | \$3.99 |
| | 2001 | \$4.60 |
| | 2000 | \$9.16 |
| | 1999 | \$3.25 |
| | 1994 | \$0.87 |



| District | Fund | Account | Description | Year | Period Revenue |
|----------|---------|--------------------------|-------------------------|-------------|----------------|
| LORANE | E RURAL | FIRE PROTECTION DISTRICT | | | |
| | 60-6042 | 2 LORANE RFPD | | | |
| | | 60-6042-27101 | Revenue | 2019 | \$4,399.98 |
| | | | | 2018 | \$72.90 |
| | | | | 2017 | \$31.94 |
| | | | | 2016 | \$18.54 |
| | | | | 2015 | \$0.26 |
| | | | | 2014 | \$1.14 |
| | | | | 2013 | \$0.78 |
| | | | | 2012 | \$0.46 |
| | | | | 2011 | \$0.08 |
| | | | | 2010 | \$0.07 |
| | | | | 2009 | \$0.12 |
| | | | | 2008 | \$0.16 |
| | | | | 2007 | \$0.23 |
| | | | | 2006 | \$0.23 |
| | | | | 2005 | \$0.09 |
| | | | | 2004 | \$0.09 |
| | | | | 2003 | \$0.08 |
| | | | | 2002 | \$0.09 |
| | | | | 2001 | \$0.08 |
| | | | | 2000 | \$0.15 |
| | | | | 1999 | \$0.05 |
| | | | | 1994 | \$0.03 |
| | | 60-6042-27102 | Interest Revenue | 2018 | \$3.71 |
| | | | | 2017 | \$4.09 |
| | | | | 2016 | \$3.94 |
| | | | | 2015 | \$0.74 |
| | | | | 2014 | \$0.42 |
| | | | | 2013 | \$0.32 |
| | | | | 2012 | \$0.22 |
| | | | | 2011 | \$0.03 |
| | | | | 2010 | \$0.04 |
| | | | | 2009 | \$0.09 |
| | | | | 2008 | \$0.12 |
| | | | | 2007 | \$0.19 |
| | | | | 2006 | \$0.20 |
| | | | | 2005 | \$0.08 |
| | | | | 2004 | \$0.09 |
| | | | | 2003 | \$0.09 |
| | | | | 2002 | \$0.11 |
| | | | | 2001 | \$0.10 |
| | | | | 2000 | \$0.21 |
| | | | | 1999 | \$0.08 |
| | | 60-6042-27103 | Refund Interest Revenue | 2019 | (\$4.04) |
| | | | | Fund Total: | \$4,538.38 |



Fund Revenue Distribution For Period From 10-01-2019 To 10-31-2019

 District
 Fund
 Account
 Description
 Year
 Period Revenue

 District Total:
 \$4,538.38

 Totals by Year:
 2019
 \$4,395.94

| District Total: | £4.500.00 |
|----------------------|------------|
| District Total: | \$4,538.38 |
| Totals by Year: 2019 | \$4,395.94 |
| 2018 | \$76.61 |
| 2017 | \$36.03 |
| 2016 | \$22.48 |
| 2015 | \$1.00 |
| 2014 | \$1.56 |
| 2013 | \$1.10 |
| 2012 | \$0.68 |
| 2011 | \$0.11 |
| 2010 | \$0.11 |
| 2009 | \$0.21 |
| 2008 | \$0.28 |
| 2007 | \$0.42 |
| 2006 | \$0.43 |
| 2005 | \$0.17 |
| 2004 | \$0.18 |
| 2003 | \$0.17 |
| 2002 | \$0.20 |
| 2001 | \$0.18 |
| 2000 | \$0.36 |
| 1999 | \$0.13 |
| 1994 | \$0.03 |



| District | Fund | Account | Description | Year | Period Revenue |
|----------|---------|--------------------------|-------------------------|-------------|----------------|
| LOWELI | L RURAL | FIRE PROTECTION DISTRICT | | | |
| | 60-6044 | LOWELL RFPD | | | |
| | | 60-6044-27101 | Revenue | 2019 | \$20,221.78 |
| | | | | 2018 | \$325.89 |
| | | | | 2017 | \$142.71 |
| | | | | 2016 | \$72.31 |
| | | | | 2015 | \$1.01 |
| | | | | 2014 | \$4.16 |
| | | | | 2013 | \$2.89 |
| | | | | 2012 | \$1.75 |
| | | | | 2011 | \$0.26 |
| | | | | 2010 | \$0.27 |
| | | | | 2009 | \$0.50 |
| | | | | 2008 | \$0.47 |
| | | | | 2007 | \$0.65 |
| | | | | 2006 | \$0.62 |
| | | | | 2005 | \$0.25 |
| | | | | 2004 | \$0.24 |
| | | | | 2003 | \$0.25 |
| | | | | 2002 | \$0.25 |
| | | | | 2001 | \$0.29 |
| | | | | 2000 | \$0.39 |
| | | | | 1999 | \$0.13 |
| | | | | 1994 | \$0.09 |
| | | 60-6044-27102 | Interest Revenue | 2018 | \$16.40 |
| | | | | 2017 | \$18.28 |
| | | | | 2016 | \$15.43 |
| | | | | 2015 | \$2.75 |
| | | | | 2014 | \$1.53 |
| | | | | 2013 | \$1.18 |
| | | | | 2012 | \$0.83 |
| | | | | 2011 | \$0.14 |
| | | | | 2010 | \$0.17 |
| | | | | 2009 | \$0.35 |
| | | | | 2008 | \$0.37 |
| | | | | 2007 | \$0.56 |
| | | | | 2006 | \$0.55 |
| | | | | 2005 | \$0.24 |
| | | | | 2004 | \$0.25 |
| | | | | 2003 | \$0.27 |
| | | | | 2002 | \$0.29 |
| | | | | 2001 | \$0.37 |
| | | | | 2000 | \$0.52 |
| | | | | 1999 | \$0.19 |
| | | 60-6044-27103 | Refund Interest Revenue | 2019 | (\$16.23) |
| | | | | Fund Total: | \$20,821.60 |



Fund Revenue Distribution For Period From 10-01-2019 To 10-31-2019

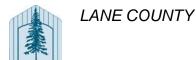
District Fund Account Description Year Period Revenue

District Total: \$20,821.60

| District Total: | \$20,821.60 |
|----------------------|-------------|
| Totals by Year: 2019 | \$20,205.55 |
| 2018 | \$342.29 |
| 2017 | \$160.99 |
| 2016 | \$87.74 |
| 2015 | \$3.76 |
| 2014 | \$5.69 |
| 2013 | \$4.07 |
| 2012 | \$2.58 |
| 2011 | \$0.40 |
| 2010 | \$0.44 |
| 2009 | \$0.85 |
| 2008 | \$0.84 |
| 2007 | \$1.21 |
| 2006 | \$1.17 |
| 2005 | \$0.49 |
| 2004 | \$0.49 |
| 2003 | \$0.52 |
| 2002 | \$0.54 |
| 2001 | \$0.66 |
| 2000 | \$0.91 |
| 1999 | \$0.32 |
| 1994 | \$0.09 |



| District | Fund | Account | Description | Year | Period Revenue |
|----------|----------|------------------------|-------------------------|-------------|----------------|
| MAPLET | TON FIRE | DEPARTMENT | | | |
| | 60-6060 | MAPLETON FIRE DISTRICT | | | |
| | | 60-6060-27101 | Revenue | 2019 | \$3,722.70 |
| | | | | 2018 | \$61.74 |
| | | | | 2017 | \$40.06 |
| | | | | 2016 | \$20.89 |
| | | | | 2015 | \$0.28 |
| | | | | 2014 | \$1.19 |
| | | | | 2013 | \$0.84 |
| | | | | 2012 | \$0.49 |
| | | | | 2011 | \$0.08 |
| | | | | 2010 | \$0.07 |
| | | | | 2009 | \$0.13 |
| | | | | 2008 | \$0.13 |
| | | | | 2007 | \$0.17 |
| | | | | 2006 | \$0.10 |
| | | | | 2005 | \$0.04 |
| | | | | 2004 | \$0.04 |
| | | | | 2003 | \$0.04 |
| | | | | 2002 | \$0.04 |
| | | | | 2001 | \$0.05 |
| | | | | 2000 | \$0.09 |
| | | | | 1999 | \$0.03 |
| | | | | 1994 | \$0.02 |
| | | 60-6060-27102 | Interest Revenue | 2018 | \$3.13 |
| | | | | 2017 | \$5.11 |
| | | | | 2016 | \$4.47 |
| | | | | 2015 | \$0.79 |
| | | | | 2014 | \$0.42 |
| | | | | 2013 | \$0.34 |
| | | | | 2012 | \$0.24 |
| | | | | 2011 | \$0.03 |
| | | | | 2010 | \$0.04 |
| | | | | 2009 | \$0.10 |
| | | | | 2008 | \$0.09 |
| | | | | 2007 | \$0.15 |
| | | | | 2006 | \$0.10 |
| | | | | 2005 | \$0.04 |
| | | | | 2004 | \$0.05 |
| | | | | 2003 | \$0.05 |
| | | | | 2002 | \$0.05 |
| | | | | 2001 | \$0.06 |
| | | | | 2000 | \$0.12 |
| | | | | 1999 | \$0.05 |
| | | 60-6060-27103 | Refund Interest Revenue | 2019 | (\$4.36) |
| | | | | Fund Total: | \$3,860.29 |



Fund Revenue Distribution For Period From 10-01-2019 To 10-31-2019

District Fund Account Description Year **Period Revenue District Total:** \$3,860.29 Totals by Year: 2019 \$3,718.34 2018 \$64.87 2017 \$45.17 2016 \$25.36 2015 \$1.07 2014 \$1.61 2013 \$1.18 2012 \$0.73 2011 \$0.11 2010 \$0.11 2009 \$0.23 2008 \$0.22 2007 \$0.32

2006

2005

2004

2003

2002

2001

2000

1999

1994

\$0.20

\$0.08

\$0.09

\$0.09

\$0.09

\$0.11


\$0.21

\$0.08

\$0.02



| District | Fund | Account | Description | Year | Period Revenue |
|----------|---------|-----------------------------|-------------------------|--------------|----------------|
| MCKENZ | ZIE RUR | AL FIRE PROTECTION DISTRICT | | | |
| | 60-6072 | MCKENZIE RFPD | | | |
| | | 60-6072-27101 | Revenue | 2019 | \$60,828.39 |
| | | | | 2018 | \$993.11 |
| | | | | 2017 | \$434.64 |
| | | | | 2016 | \$223.30 |
| | | | | 2015 | \$3.11 |
| | | | | 2014 | \$13.05 |
| | | | | 2013 | \$9.13 |
| | | | | 2012 | \$5.36 |
| | | | | 2011 | \$0.81 |
| | | | | 2010 | \$0.75 |
| | | | | 2009 | \$1.48 |
| | | | | 2008 | \$1.40 |
| | | | | 2007 | \$1.94 |
| | | | | 2006 | \$1.83 |
| | | | | 2005 | \$0.72 |
| | | | | 2004 | \$0.72 |
| | | | | 2003 | \$0.70 |
| | | | | 2002 | \$0.71 |
| | | | | 2001 | \$0.77 |
| | | | | 2000 | \$1.48 |
| | | | | 1999 | \$0.36 |
| | | | | 1994 | \$0.26 |
| | | 60-6072-27102 | Interest Revenue | 2018 | \$49.96 |
| | | | | 2017 | \$55.60 |
| | | | | 2016 | \$47.64 |
| | | | | 2015 | \$8.56 |
| | | | | 2014 | \$4.78 |
| | | | | 2013 | \$3.73 |
| | | | | 2012 | \$2.56 |
| | | | | 2011 | \$0.45 |
| | | | | 2010 | \$0.46 |
| | | | | 2009 | \$1.04 |
| | | | | 2008 | \$1.07 |
| | | | | 2007 | \$1.63 |
| | | | | 2006 | \$1.64 |
| | | | | 2005 | \$0.70 |
| | | | | 2004 | \$0.75 |
| | | | | 2003 | \$0.78 |
| | | | | 2002 | \$0.84 |
| | | | | 2001 | \$0.97 |
| | | | | 2000 | \$1.97 |
| | | | | 1999 | \$0.50 |
| | | 60-6072-27103 | Refund Interest Revenue | 2019 | (\$49.92) |
| | | 00 0012 21 100 | residua mesos respondo | Fund Total: | \$62,659.73 |
| | 62-6072 | 2 MCKENZIE RFPD - BOND | | i unu iotal. | ψ02,033.73 |
| | | 62-6072-27101 | Revenue | 1999 | \$0.01 |
| | | | | 1994 | \$0.01 |
| | | 62-6072-27102 | Interest Revenue | 1999 | \$0.01 |
| | | | | Fund Total: | \$0.03 |



Fund Revenue Distribution For Period From 10-01-2019 To 10-31-2019

 District
 Fund
 Account
 Description
 Year
 Period Revenue

 Totals by Year:
 2019
 \$62,659.76

 Totals by Year:
 2019
 \$60,778.47

 2018
 \$1,043.07

| District Total: | \$62,659.76 |
|----------------------|-------------|
| Totals by Year: 2019 | \$60,778.47 |
| 2018 | \$1,043.07 |
| 2017 | \$490.24 |
| 2016 | \$270.94 |
| 2015 | \$11.67 |
| 2014 | \$17.83 |
| 2013 | \$12.86 |
| 2012 | \$7.92 |
| 2011 | \$1.26 |
| 2010 | \$1.21 |
| 2009 | \$2.52 |
| 2008 | \$2.47 |
| 2007 | \$3.57 |
| 2006 | \$3.47 |
| 2005 | \$1.42 |
| 2004 | \$1.47 |
| 2003 | \$1.48 |
| 2002 | \$1.55 |
| 2001 | \$1.74 |
| 2000 | \$3.45 |
| 1999 | \$0.88 |
| 1994 | \$0.27 |



| District | Fund | Account | Description | Year | Period Revenue |
|----------|---------|------------------------------|-------------------------|--------------|---------------------|
| MOHAW | | Y RURAL FIRE PROTECTION DIST | | | |
| | 60-6045 | MOHAWK VALLEY RFPD | | | |
| | | 60-6045-27101 | Revenue | 2019 | \$32,950.82 |
| | | | | 2018 | \$532.08 |
| | | | | 2017 | \$191.37 |
| | | | | 2016 | \$97.26 |
| | | | | 2015 | \$1.36 |
| | | | | 2014 | \$5.63 |
| | | | | 2013 | \$3.87 |
| | | | | 2012 | \$2.28 |
| | | | | 2011 | \$0.35 |
| | | | | 2010 | \$0.32 |
| | | | | 2009 | \$0.55 |
| | | | | 2008 | \$0.66 |
| | | | | 2007 | \$0.91 |
| | | | | 2006 | \$0.90 |
| | | | | 2005 | \$0.36 |
| | | | | 2004 | \$0.35 |
| | | | | 2003 | \$0.35 |
| | | | | 2002 | \$0.36 |
| | | | | 2001 | \$0.44 |
| | | | | 2000 | \$0.81 |
| | | | | 1999 | \$0.28 |
| | | | · <u>-</u> | 1994 | \$0.11 |
| | | 60-6045-27102 | Interest Revenue | 2018 | \$26.79 |
| | | | | 2017 | \$24.47 |
| | | | | 2016 | \$20.76 |
| | | | | 2015 | \$3.70 |
| | | | | 2014 | \$2.06 |
| | | | | 2013 | \$1.58 |
| | | | | 2012 | \$1.08 |
| | | | | 2011 | \$0.19 |
| | | | | 2010 | \$0.20 |
| | | | | 2009 | \$0.39 |
| | | | | 2008 | \$0.49 |
| | | | | 2007 | \$0.77 |
| | | | | 2006 | \$0.80 |
| | | | | 2005 | \$0.35 |
| | | | | 2004 | \$0.37 |
| | | | | 2003 | \$0.39 |
| | | | | 2002 | \$0.43 \$0.55 |
| | | | | 2001 | \$0.55 \$1.08 |
| | | | | 2000 | \$1.08 \$0.40 |
| | | 60-6045-27103 | Refund Interest Revenue | 1999 2019 | \$0.40 (\$22.80) |
| | | | | Fund Total: | \$33,855.47 |



Fund Revenue Distribution For Period From 10-01-2019 To 10-31-2019

District Fund Account Description Year Period Revenue

| District Total: \$33,855.47

| District 1 | Γotal: | \$33,855.47 |
|-------------------|--------|-------------|
| Totals by Year: 2 | 2019 | \$32,928.02 |
| 2 | 2018 | \$558.87 |
| | 2017 | \$215.84 |
| | 2016 | \$118.02 |
| 2 | 2015 | \$5.06 |
| 2 | 2014 | \$7.69 |
| 2 | 2013 | \$5.45 |
| 2 | 2012 | \$3.36 |
| 2 | 2011 | \$0.54 |
| 2 | 2010 | \$0.52 |
| 2 | 2009 | \$0.94 |
| 2 | 2008 | \$1.15 |
| 2 | 2007 | \$1.68 |
| 2 | 2006 | \$1.70 |
| 2 | 2005 | \$0.71 |
| 2 | 2004 | \$0.72 |
| 2 | 2003 | \$0.74 |
| 2 | 2002 | \$0.79 |
| 2 | 2001 | \$0.99 |
| 2 | 2000 | \$1.89 |
| | 1999 | \$0.68 |
| • | 1994 | \$0.11 |



| District | Fund | Account | Description | Year | Period Revenue |
|----------|--------|-------------------------------|-------------------------|-------------|----------------|
| MONRO | E RURA | L FIRE PROTECTION DISTRICT 5J | | | |
| | 60-604 | 6 MONROE RFPD | | | |
| | | 60-6046-27101 | Revenue | 2019 | \$1,244.01 |
| | | | | 2018 | \$21.09 |
| | | | | 2017 | \$9.34 |
| | | | | 2016 | \$4.82 |
| | | | | 2015 | \$0.07 |
| | | | | 2014 | \$0.29 |
| | | | | 2013 | \$0.19 |
| | | | | 2012 | \$0.11 |
| | | | | 2011 | \$0.01 |
| | | | | 2010 | \$0.02 |
| | | | | 2009 | \$0.02 |
| | | | | 2008 | \$0.02 |
| | | | | 2007 | \$0.04 |
| | | | | 2006 | \$0.03 |
| | | | | 2005 | \$0.01 |
| | | | | 2004 | \$0.01 |
| | | | | 2003 | \$0.02 |
| | | | | 2002 | \$0.02 |
| | | | | 2001 | \$0.02 |
| | | | | 2000 | \$0.04 |
| | | | | 1999 | \$0.02 |
| | | | | 1994 | \$0.01 |
| | | 60-6046-27102 | Interest Revenue | 2018 | \$1.03 |
| | | | | 2017 | \$1.20 |
| | | | | 2016 | \$1.07 |
| | | | | 2015 | \$0.21 |
| | | | | 2014 | \$0.11 |
| | | | | 2013 | \$0.08 |
| | | | | 2012 | \$0.07 |
| | | | | 2011 | \$0.01 |
| | | | | 2010 | \$0.01 |
| | | | | 2009 | \$0.02 |
| | | | | 2008 | \$0.02 |
| | | | | 2007 | \$0.03 |
| | | | | 2006 | \$0.03 |
| | | | | 2005 | \$0.01 |
| | | | | 2004 | \$0.02 |
| | | | | 2003 | \$0.02 |
| | | | | 2002 | \$0.03 |
| | | | | 2001 | \$0.03 |
| | | | | 2000 | \$0.05 |
| | | | | 1999 | \$0.02 |
| | | 60-6046-27103 | Refund Interest Revenue | 2019 | (\$1.08) |
| | | | | Fund Total: | \$1,283.20 |



Fund Revenue Distribution For Period From 10-01-2019 To 10-31-2019

District Fund Account Description Year **Period Revenue District Total:** \$1,283.20 \$1,242.93 2019 Totals by Year: 2018 \$22.12 2017 \$10.54 2016 \$5.89 2015 \$0.28 2014 \$0.40 2013 \$0.27 2012 \$0.18 2011 \$0.02 2010 \$0.03 2009 \$0.04 2008 \$0.04 2007 \$0.07 2006 \$0.06 2005 \$0.02 2004 \$0.03 2003 \$0.04 2002 \$0.05

2001

2000

1999

1994

\$0.05

\$0.09

\$0.04

\$0.01



| District Fund | Account | Description | Year | Period Revenue |
|---------------|-----------------------------|-------------------------|-------------|----------------|
| OREGON DEPT | . OF FORESTRY | | | |
| 55-000 | 00 OREGON DEPT. OF FORESTRY | | | |
| | 55-0000-27101 | Revenue | 2019 | \$11,361.23 |
| | | | 2018 | \$193.42 |
| | | | 2017 | \$67.29 |
| | | | 2016 | \$34.90 |
| | | | 2015 | \$0.48 |
| | | | 2014 | \$2.16 |
| | | | 2013 | \$1.66 |
| | | | 2012 | \$0.96 |
| | | | 2011 | \$0.13 |
| | | | 2010 | \$0.12 |
| | | | 2009 | \$0.24 |
| | | | 2008 | \$0.25 |
| | | | 2007 | \$0.31 |
| | | | 2006 | \$0.30 |
| | | | 2005 | \$0.12 |
| | | | 2004 | \$0.11 |
| | | | 2003 | \$0.11 |
| | | | 2002 | \$0.10 |
| | | | 2001 | \$0.12 |
| | | | 2000 | \$0.21 |
| | | | 1999 | \$0.09 |
| | | | 1994 | \$0.37 |
| | 55-0000-27102 | Interest Revenue | 2018 | \$9.73 |
| | | | 2017 | \$8.62 |
| | | | 2016 | \$7.44 |
| | | | 2015 | \$1.37 |
| | | | 2014 | \$0.79 |
| | | | 2013 | \$0.68 |
| | | | 2012 | \$0.47 |
| | | | 2011 | \$0.08 |
| | | | 2010 | \$0.08 |
| | | | 2009 | \$0.17 |
| | | | 2008 | \$0.16 |
| | | | 2007 | \$0.26 |
| | | | 2006 | \$0.27 |
| | | | 2005 | \$0.12 |
| | | | 2004 | \$0.12 |
| | | | 2003 | \$0.13 |
| | | | 2002 | \$0.13 |
| | | | 2001 | \$0.15 |
| | | | 2000 | \$0.28 |
| | | | 1999 | \$0.12 |
| | 55-0000-27103 | Refund Interest Revenue | 2019 | (\$8.19) |
| | | | Fund Total: | \$11,687.66 |
| 55-000 | OT OREGON DEPT. OF FORESTRY | | | |
| | 55-0001-27101 | Revenue | 2019 | \$13,915.02 |
| | | | 2018 | \$234.08 |
| | | | 2017 | \$69.58 |
| | | | 2016 | \$36.74 |
| | | | 2015 | \$0.53 |
| | | | 2014 | \$2.29 |



| District | Fund | Account | Description | Year | Period Revenue |
|----------|--------|---|-------------------------|--------------|------------------|
| | | 55-0001-27101 | Revenue | 2013 | \$1.66 |
| | | | | 2012 | \$0.97 |
| | | | | 2011 | \$0.14 |
| | | | | 2010 | \$0.14 |
| | | | | 2009 | \$0.25 |
| | | | | 2008 | \$0.39 |
| | | | | 2007 | \$0.29 |
| | | | | 2006 | \$0.28 |
| | | | | 2005 | \$0.11 |
| | | | | 2004 | \$0.12 |
| | | | | 2003 | \$0.12 |
| | | | | 2002 | \$0.11 |
| | | | | 2001 | \$0.12 |
| | | | | 1999 | \$0.09 |
| | | 55-0001-27102 | Interest Revenue | 2018 | \$11.81 |
| | | | | 2017 | \$8.89 |
| | | | | 2016 | \$7.85 |
| | | | | 2015 | \$1.44 |
| | | | | 2014 | \$0.83 |
| | | | | 2013 | \$0.68 |
| | | | | 2012 | \$0.47 |
| | | | | 2011 | \$0.09 |
| | | | | 2010 | \$0.09 |
| | | | | 2009 | \$0.17 |
| | | | | 2008 | \$0.21 |
| | | | | 2007 | \$0.25 |
| | | | | 2006 | \$0.25 |
| | | | | 2005 | \$0.11 |
| | | | | 2004 | \$0.13 |
| | | | | 2003 | \$0.14 |
| | | | | 2002 | \$0.13 |
| | | | | 2001 | \$0.16 |
| | | | | 1999 | \$0.13 |
| | | 55-0001-27103 | Refund Interest Revenue | 2019 | (\$8.94) |
| | EE 000 | ODECON DEDT OF FORESTRY | | Fund Total: | \$14,287.92 |
| | 55-000 | 2 OREGON DEPT. OF FORESTRY 55-0002-27101 | Revenue | 2019 | \$19,347.42 |
| | | | | 2018 | \$282.67 |
| | | | | 2017 | \$139.38 |
| | | | | 2016 | \$70.53 |
| | | | | 2015 | \$0.96 |
| | | | | 2014 | \$4.24 |
| | | | | 2013 | \$3.00 |
| | | | | 2012 | \$1.71 |
| | | | | 2011 | \$0.26 |
| | | | | 2010 | \$0.24 |
| | | | | 2009 | \$0.45 |
| | | | | 2008 | \$0.47 |
| | | | | 2007 | \$0.57 |
| | | | | | * - * - |
| | | | | 2006 | \$0.57 |
| | | | | 2006 2005 | \$0.57 \$0.22 |
| | | | | 2005 | \$0.22 |
| | | | | | |



| District | Fund | Account | Description | Year | Period Revenue |
|----------|--------|---------------|-------------------------|--------------|----------------------|
| | | 55-0002-27101 | Revenue | 2001 | \$0.27 |
| | | | | 2000 | \$0.49 |
| | | | | 1999 | \$0.18 |
| | | 55-0002-27102 | Interest Revenue | 2018 | \$14.24 |
| | | | | 2017 | \$17.85 |
| | | | | 2016 | \$15.04 |
| | | | | 2015 | \$2.69 |
| | | | | 2014 | \$1.56 |
| | | | | 2013 | \$1.21 |
| | | | | 2012 | \$0.82 |
| | | | | 2011 | \$0.14 |
| | | | | 2010 | \$0.14 |
| | | | | 2009 | \$0.31 |
| | | | | 2008 | \$0.33 |
| | | | | 2007 | \$0.48 |
| | | | | 2006 | \$0.51 |
| | | | | 2005 | \$0.21 |
| | | | | 2004 | \$0.23 |
| | | | | 2003 | \$0.25 |
| | | | | 2002 | \$0.27 |
| | | | | 2001 | \$0.33 |
| | | | | 2000 | \$0.65 |
| | | | | 1999 | \$0.26 |
| | | 55-0002-27103 | Refund Interest Revenue | 2019 | (\$15.47) |
| | | | | Fund Total: | \$19,896.37 |
| | 55-000 | | Davisania | 2040 | POE 404 47 |
| | | 55-0003-27101 | Revenue | 2019 | \$25,191.47 |
| | | | | 2018 2017 | \$374.96 \$171.44 |
| | | | | 2016 | \$90.61 |
| | | | | 2015 | \$1.24 |
| | | | | 2014 | \$5.22 |
| | | | | 2013 | \$3.74 |
| | | | | 2012 | \$2.23 |
| | | | | 2012 | \$0.34 |
| | | | | 2010 | \$0.33 |
| | | | | 2009 | \$0.59 |
| | | | | 2008 | \$0.84 |
| | | | | 2007 | \$0.65 |
| | | | | 2006 | \$0.64 |
| | | | | 2005 | \$0.26 |
| | | | | 2004 | \$0.26 |
| | | | | 2003 | \$0.26 |
| | | | | 2002 | \$0.25 |
| | | | | 2001 | \$0.29 |
| | | | | 1999 | \$0.21 |
| | | 55-0003-27102 | Interest Revenue | 2018 | \$18.87 |
| | | - | | 2017 | \$21.92 |
| | | | | 2016 | \$19.34 |
| | | | | 2015 | \$3.41 |
| | | | | 2014 | \$1.90 |
| | | | | | \$1.52 |
| | | | | 2013 | J1.3Z |
| | | | | 2013 2012 | \$1.07 |



Run: 11/7/2019 8:51:59 AM

LANE COUNTY

| 55-0003-27102 | Interest Devenue | | |
|---------------|-------------------------|----------------------|-----------------------|
| | Interest Revenue | 2010 | \$0.20 |
| | | 2009 | \$0.41 |
| | | 2008 | |
| | | 200 | |
| | | 2000 | |
| | | 200 | |
| | | 2004 | |
| | | 2003 | |
| | | 2002 | |
| | | 200 | |
| | | 1999 | |
| 55-0003-27103 | Refund Interest Revenue | 2019 | (\$19.97) |
| | | Fund Tota | l: \$25,898.03 |
| | | District Tota | I: \$71,769.98 |
| | | Totals by Year: 2019 | 9 \$69,762.57 |
| | | 2018 | \$1,139.78 |
| | | 201 | \$504.97 |
| | | 2010 | \$282.45 |
| | | 201 | \$12.12 |
| | | 201 | |
| | | 201: | |
| | | 201: | |
| | | 201 | |
| | | 2010 | |
| | | 2009 | |
| | | 2008 | |
| | | 200 | |
| | | 200 | |
| | | 200 | |
| | | 200 | |
| | | 2003 | |
| | | 2000 | |
| | | 200 | |
| | | 200 | |
| | | 1999 | |
| | | 199 | |



| District | Fund | Account | Description | Year | Period Revenue |
|----------|---------|----------------------------|---------------------------|--------------|---------------------|
| PLEASA | NT HILL | RURAL FIRE PROTECTION DIST | | | |
| | 60-6048 | B PLEASANT HILL RFPD | | | |
| | | 60-6048-27101 | Revenue | 2019 | \$16,433.81 |
| | | | | 2018 | \$267.09 |
| | | | | 2017 | \$119.55 |
| | | | | 2016 | \$60.71 |
| | | | | 2015 | \$0.84 |
| | | | | 2014 | \$3.50 |
| | | | | 2013 | \$2.47 |
| | | | | 2012 | \$1.43 |
| | | | | 2011 | \$0.21 |
| | | | | 2010 | \$0.19 |
| | | | | 2009 | \$0.34 |
| | | | | 2008 | \$0.32 |
| | | | | 2007 | \$0.44 |
| | | | | 2006 | \$0.42 |
| | | | | 2005 | \$0.16 |
| | | | | 2004 | \$0.16 |
| | | | | 2003 | \$0.16 |
| | | | | 2002 | \$0.16 |
| | | | | 2001 | \$0.20 |
| | | | | 2000 | \$0.36 |
| | | | | 1999 | \$0.12 |
| | | | | 1994 | \$0.09 |
| | | 60-6048-27102 | Interest Revenue | 2018 | \$13.46 |
| | | | | 2017 | \$15.28 |
| | | | | 2016 | \$12.96 |
| | | | | 2015 | \$2.34 |
| | | | | 2014 | \$1.29 |
| | | | | 2013 | \$1.02 |
| | | | | 2012 | \$0.68 |
| | | | | 2011 | \$0.12 |
| | | | | 2010 | \$0.12 |
| | | | | 2009 | \$0.24 |
| | | | | 2008 | \$0.25 |
| | | | | 2007 | \$0.38 |
| | | | | 2006 | \$0.37 |
| | | | | 2005 | \$0.16 |
| | | | | 2004 | \$0.17 |
| | | | | 2003 | \$0.18 |
| | | | | 2002 | \$0.20 |
| | | | | 2001 | \$0.24 |
| | | | | 2000 | \$0.48 |
| | | 60-6048-27103 | Refund Interest Revenue | 1999 2019 | \$0.17 (\$13.55) |
| | | 00-0040-27 103 | Keiunu iiiteiest Kevellue | | |
| | | | | Fund Total: | \$16,929.29 |



Fund Revenue Distribution For Period From 10-01-2019 To 10-31-2019

 District
 Fund
 Account
 Description
 Year
 Period Revenue

 District Total:
 \$16,929.29

 Totals by Year:
 2019
 \$16,420.26

| District | Total: | \$16,929.29 |
|-----------------|--------|-------------|
| Totals by Year: | 2019 | \$16,420.26 |
| | 2018 | \$280.55 |
| | 2017 | \$134.83 |
| | 2016 | \$73.67 |
| | 2015 | \$3.18 |
| | 2014 | \$4.79 |
| | 2013 | \$3.49 |
| | 2012 | \$2.11 |
| | 2011 | \$0.33 |
| | 2010 | \$0.31 |
| | 2009 | \$0.58 |
| | 2008 | \$0.57 |
| | 2007 | \$0.82 |
| | 2006 | \$0.79 |
| | 2005 | \$0.32 |
| | 2004 | \$0.33 |
| | 2003 | \$0.34 |
| | 2002 | \$0.36 |
| | 2001 | \$0.44 |
| | 2000 | \$0.84 |
| | 1999 | \$0.29 |
| | 1994 | \$0.09 |



| District | Fund | Account | Description | Year | Period Revenue |
|----------|---------|----------------------------|--------------------------|--------------|---------------------|
| SANTA | CLARA F | RURAL FIRE PROTECTION DIST | | | |
| | 60-6052 | 2 SANTA CLARA RFPD | | | |
| | | 60-6052-27101 | Revenue | 2019 | \$43,694.16 |
| | | | | 2018 | \$713.29 |
| | | | | 2017 | \$313.42 |
| | | | | 2016 | \$161.47 |
| | | | | 2015 | \$2.24 |
| | | | | 2014 | \$6.64 |
| | | | | 2013 | \$7.37 |
| | | | | 2012 | \$4.28 |
| | | | | 2011 | \$0.63 |
| | | | | 2010 | \$0.61 |
| | | | | 2009 | \$1.07 |
| | | | | 2008 | \$0.65 |
| | | | | 2007 | \$0.90 |
| | | | | 2006 | \$0.88 |
| | | | | 2005 | \$0.35 |
| | | | | 2004 | \$0.36 |
| | | | | 2003 | \$0.36 |
| | | | | 2002 | \$0.36 |
| | | | | 2001 | \$0.41 |
| | | | | 2000 | \$0.79 |
| | | | | 1999 | \$0.28 |
| | | | | 1994 | \$0.20 |
| | | 60-6052-27102 | Interest Revenue | 2018 | \$35.89 |
| | | | | 2017 | \$40.08 |
| | | | | 2016 | \$34.44 |
| | | | | 2015 | \$6.20 |
| | | | | 2014 | \$2.43 |
| | | | | 2013 | \$3.01 |
| | | | | 2012 | \$2.04 |
| | | | | 2011 | \$0.35 |
| | | | | 2010 | \$0.38 |
| | | | | 2009 | \$0.75 |
| | | | | 2008 | \$0.49 |
| | | | | 2007 | \$0.76 |
| | | | | 2006 | \$0.79 |
| | | | | 2005 | \$0.34 |
| | | | | 2004 | \$0.37 |
| | | | | 2003 | \$0.40 |
| | | | | 2002 | \$0.42 |
| | | | | 2001 | \$0.51 |
| | | | | 2000 | \$1.07 |
| | | 60-6052-27103 | Refund Interest Revenue | 1999 2019 | \$0.40 (\$36.02) |
| | | 00-0032-27 103 | Merana interest Meveride | - | |
| | | | | Fund Total: | \$45,005.82 |



Run: 11/7/2019 8:51:59 AM

LANE COUNTY

Fund Revenue Distribution For Period From 10-01-2019 To 10-31-2019

District Fund Account Description Year **Period Revenue District Total:** \$45,005.82 2019 \$43,658.14 Totals by Year: 2018 \$749.18 2017 \$353.50 2016 \$195.91 2015 \$8.44 2014 \$9.07 2013 \$10.38 2012 \$6.32 2011 \$0.98 2010 \$0.99 2009 \$1.82 2008 \$1.14 2007 \$1.66 2006 \$1.67 2005 \$0.69

2004

2003

2002

2001

2000

1999

1994

\$0.73

\$0.76

\$0.78

\$0.92

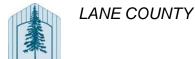
\$1.86

\$0.68

\$0.20



| District | Fund | Account | Description | Year | Period Revenue |
|----------|---------|------------------------------|-------------------------|-------------|----------------|
| SIUSLA | W VALLE | Y FIRE & RESCUE | | | |
| | 60-6056 | SIUSLAW VALLEY FIRE & RESCUE | | | |
| | | 60-6056-27101 | Revenue | 2019 | \$110,523.39 |
| | | | | 2018 | \$1,323.15 |
| | | | | 2017 | \$574.64 |
| | | | | 2016 | \$295.61 |
| | | | | 2015 | \$4.14 |
| | | | | 2014 | \$17.49 |
| | | | | 2013 | \$10.10 |
| | | | | 2012 | \$5.65 |
| | | | | 2011 | \$0.85 |
| | | | | 2010 | \$0.64 |
| | | | | 2009 | \$1.12 |
| | | | | 2008 | \$1.09 |
| | | | | 2007 | \$1.50 |
| | | | | 2006 | \$1.41 |
| | | | | 2005 | \$0.54 |
| | | | | 2004 | \$0.53 |
| | | | | 2003 | \$0.52 |
| | | | | 2002 | \$0.51 |
| | | | | 2001 | \$0.57 |
| | | | | 2000 | \$1.12 |
| | | | | 1999 | \$0.38 |
| | | | | 1994 | \$0.10 |
| | | 60-6056-27102 | Interest Revenue | 2018 | \$66.53 |
| | | | | 2017 | \$73.51 |
| | | | | 2016 | \$63.08 |
| | | | | 2015 | \$11.40 |
| | | | | 2014 | \$6.39 |
| | | | | 2013 | \$4.13 |
| | | | | 2012 | \$2.70 |
| | | | | 2011 | \$0.46 |
| | | | | 2010 | \$0.39 |
| | | | | 2009 | \$0.79 |
| | | | | 2008 | \$0.82 |
| | | | | 2007 | \$1.25 |
| | | | | 2006 | \$1.27 |
| | | | | 2005 | \$0.53 |
| | | | | 2004 | \$0.56 |
| | | | | 2003 | \$0.58 |
| | | | | 2002 | \$0.61 |
| | | | | 2001 | \$0.72 |
| | | | | 2000 | \$1.48 |
| | | 60 6056 27402 | Defund Interest Dever | 1999 | \$0.53 |
| | | 60-6056-27103 | Refund Interest Revenue | 2019 | (\$66.45) |
| | | | | Fund Total: | \$112,936.33 |



Fund Revenue Distribution For Period From 10-01-2019 To 10-31-2019

District Fund Account Description Year **Period Revenue District Total:** \$112,936.33 2019 \$110,456.94 Totals by Year: 2018 \$1,389.68 2017 \$648.15 2016 \$358.69 2015 \$15.54 2014 \$23.88 2013 \$14.23 2012 \$8.35 2011 \$1.31 2010 \$1.03 2009 \$1.91 2008 \$1.91 2007 \$2.75 2006 \$2.68

2005

2004

2003

2002

2001

2000

1999

1994

\$1.07

\$1.09

\$1.10

\$1.12

\$1.29

\$2.60

\$0.91

\$0.10



| District | Fund | Account | Description | Year | Period Revenue |
|----------|--------|---------------------|-------------------------|-------------|----------------|
| SOUTH | LANE C | OUNTY FIRE & RESCUE | | | |
| | 60-606 | 5 SOUTH LANE COUNT | Y FIRE & RESCUE | | |
| | | 60-6065-27101 | Revenue | 2019 | \$148,461.37 |
| | | | | 2018 | \$2,439.63 |
| | | | | 2017 | \$1,071.21 |
| | | | | 2016 | \$547.21 |
| | | | | 2015 | \$6.33 |
| | | | | 2014 | \$26.03 |
| | | | | 2013 | \$18.14 |
| | | | | 2012 | \$7.52 |
| | | | | 2011 | \$1.12 |
| | | | | 2010 | \$1.06 |
| | | | | 2009 | \$1.89 |
| | | | | 2008 | \$1.76 |
| | | | | 2007 | \$2.40 |
| | | | | 2006 | \$2.27 |
| | | | | 2005 | \$0.88 |
| | | | | 2004 | \$0.86 |
| | | | | 2003 | \$0.81 |
| | | 60-6065-27102 | Interest Revenue | 2018 | \$122.79 |
| | | | | 2017 | \$137.04 |
| | | | | 2016 | \$116.72 |
| | | | | 2015 | \$17.37 |
| | | | | 2014 | \$9.52 |
| | | | | 2013 | \$7.41 |
| | | | | 2012 | \$3.58 |
| | | | | 2011 | \$0.61 |
| | | | | 2010 | \$0.65 |
| | | | | 2009 | \$1.32 |
| | | | | 2008 | \$1.32 |
| | | | | 2007 | \$2.02 |
| | | | | 2006 | \$2.03 |
| | | | | 2005 | \$0.86 |
| | | | | 2004 | \$0.90 |
| | | | | 2003 | \$0.90 |
| | | 60-6065-27103 | Refund Interest Revenue | 2019 | (\$122.37) |
| | | | | Fund Total: | \$152,893.16 |



Run: 11/7/2019 8:51:59 AM

LANE COUNTY

Fund Revenue Distribution For Period From 10-01-2019 To 10-31-2019

District Fund Account Description Year **Period Revenue District Total:** \$152,893.16 \$148,339.00 Totals by Year: 2019 2018 \$2,562.42 2017 \$1,208.25 2016 \$663.93 2015 \$23.70 2014 \$35.55 2013 \$25.55 2012 \$11.10 2011 \$1.73 2010 \$1.71 2009 \$3.21 2008 \$3.08 2007 \$4.42 2006 \$4.30 2005 \$1.74

2004

2003

\$1.76

\$1.71



Run: 11/7/2019 8:51:59 AM

LANE COUNTY

| District | Fund | Account | Description | Year | Period Revenue |
|----------|---------|----------------------|-------------------------------|----------------------|----------------|
| SOUTHE | ERN LAN | E COUNTY FIRE PROTEC | TION DIS | | |
| | 60-6064 | SOUTHERN LANE CO | UNTY FIRE PROTECTION DISTRICT | | |
| | | 60-6064-27101 | Revenue | 2002 | \$0.30 |
| | | | | 2001 | \$0.34 |
| | | | | 2000 | \$0.67 |
| | | | | 1999 | \$0.23 |
| | | | | 1994 | \$0.16 |
| | | 60-6064-27102 | Interest Revenue | 2002 | \$0.35 |
| | | | | 2001 | \$0.43 |
| | | | | 2000 | \$0.90 |
| | | | | 1999 | \$0.32 |
| | | | | Fund Total: | \$3.70 |
| | | | | District Total: | \$3.70 |
| | | | | Totals by Year: 2002 | \$0.65 |
| | | | | 2001 | \$0.77 |
| | | | | 2000 | \$1.57 |
| | | | | 1999 | \$0.55 |
| | | | | 1994 | \$0.16 |



| District | Fund | Account | Description | Year | Period Revenue |
|----------|---------|------------------------------|-------------------------|-------------|----------------|
| SWISSH | OME DE | ADWOOD RURAL FIRE PROTECTION | | | |
| | 60-6068 | SWISSHOME DEADWOOD RFPD | | | |
| | | 60-6068-27101 | Revenue | 2019 | \$3,161.81 |
| | | | | 2018 | \$40.11 |
| | | | | 2017 | \$17.74 |
| | | | | 2016 | \$9.11 |
| | | | | 2015 | \$0.13 |
| | | | | 2014 | \$0.53 |
| | | | | 2013 | \$0.38 |
| | | | | 2012 | \$0.22 |
| | | | | 2011 | \$0.03 |
| | | | | 2010 | \$0.03 |
| | | | | 2009 | \$0.05 |
| | | | | 2008 | \$0.05 |
| | | | | 2007 | \$0.08 |
| | | | | 2006 | \$0.08 |
| | | | | 2005 | \$0.03 |
| | | | | 2004 | \$0.03 |
| | | | | 2003 | \$0.03 |
| | | | | 2002 | \$0.03 |
| | | | | 2001 | \$0.03 |
| | | | | 2000 | \$0.07 |
| | | | | 1999 | \$0.02 |
| | | | | 1994 | \$0.01 |
| | | 60-6068-27102 | Interest Revenue | 2018 | \$2.03 |
| | | | | 2017 | \$2.26 |
| | | | | 2016 | \$1.93 |
| | | | | 2015 | \$0.35 |
| | | | | 2014 | \$0.18 |
| | | | | 2013 | \$0.15 |
| | | | | 2012 | \$0.10 |
| | | | | 2011 | \$0.02 |
| | | | | 2010 | \$0.02 |
| | | | | 2009 | \$0.04 |
| | | | | 2008 | \$0.05 |
| | | | | 2007 | \$0.07 |
| | | | | 2006 | \$0.07 |
| | | | | 2005 | \$0.03 |
| | | | | 2004 | \$0.03 |
| | | | | 2003 | \$0.03 |
| | | | | 2002 | \$0.04 |
| | | | | 2001 | \$0.04 |
| | | | | 2000 | \$0.09 |
| | | | | 1999 | \$0.03 |
| | | 60-6068-27103 | Refund Interest Revenue | 2019 | (\$2.04) |
| | | | | Fund Total: | \$3,236.12 |



Run: 11/7/2019 8:51:59 AM

LANE COUNTY

Fund Revenue Distribution For Period From 10-01-2019 To 10-31-2019

District Fund Account Description Year **Period Revenue District Total:** \$3,236.12 \$3,159.77 2019 Totals by Year: 2018 \$42.14 2017 \$20.00 2016 \$11.04 2015 \$0.48 2014 \$0.71 2013 \$0.53 2012 \$0.32 2011 \$0.05 2010 \$0.05 2009 \$0.09 2008 \$0.10 2007 \$0.15 2006 \$0.15 2005 \$0.06 2004 \$0.06 2003 \$0.06 2002 \$0.07 2001 \$0.07

2000

1999

1994

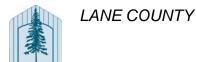
\$0.16

\$0.05

\$0.01



| District | Fund | Account | Description | Year | Period Revenue |
|----------|---------|------------------------------|-------------------------|-------------|----------------|
| UPPER | MCKENZ | IE RURAL FIRE PROTECTION DIS | | | |
| | 60-6075 | UPPER MCKENZIE RFPD | | | |
| | | 60-6075-27101 | Revenue | 2019 | \$9,848.63 |
| | | | | 2018 | \$159.81 |
| | | | | 2017 | \$71.74 |
| | | | | 2016 | \$37.04 |
| | | | | 2015 | \$0.51 |
| | | | | 2014 | \$2.20 |
| | | | | 2013 | \$1.52 |
| | | | | 2012 | \$0.64 |
| | | | | 2011 | \$0.10 |
| | | | | 2010 | \$0.07 |
| | | | | 2009 | \$0.13 |
| | | | | 2008 | \$0.12 |
| | | | | 2007 | \$0.17 |
| | | | | 2006 | \$0.09 |
| | | | | 2005 | \$0.06 |
| | | | | 2004 | \$0.06 |
| | | | | 2003 | \$0.06 |
| | | | | 2002 | \$0.06 |
| | | | | 2001 | \$0.07 |
| | | | | 2000 | \$0.12 |
| | | | | 1999 | \$0.04 |
| | | | | 1994 | \$0.03 |
| | | 60-6075-27102 | Interest Revenue | 2018 | \$8.07 |
| | | | | 2017 | \$9.17 |
| | | | | 2016 | \$7.91 |
| | | | | 2015 | \$1.41 |
| | | | | 2014 | \$0.80 |
| | | | | 2013 | \$0.62 |
| | | | | 2012 | \$0.31 |
| | | | | 2011 | \$0.04 |
| | | | | 2010 | \$0.05 |
| | | | | 2009 | \$0.10 |
| | | | | 2008 | \$0.09 |
| | | | | 2007 | \$0.15 |
| | | | | 2006 | \$0.08 |
| | | | | 2005 | \$0.06 |
| | | | | 2004 | \$0.06 |
| | | | | 2003 | \$0.07 |
| | | | | 2002 | \$0.07 |
| | | | | 2001 | \$0.08 |
| | | | | 2000 | \$0.17 |
| | | | | 1999 | \$0.06 |
| | | 60-6075-27103 | Refund Interest Revenue | 2019 | (\$8.25) |
| | | | | Fund Total: | \$10,144.39 |



Fund Revenue Distribution For Period From 10-01-2019 To 10-31-2019

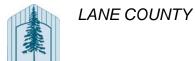
District Fund Account Description Year Period Revenue

District Total: \$10,144.39

| District | Total: | \$10,144.39 |
|-----------------|--------|-------------|
| Totals by Year: | 2019 | \$9,840.38 |
| | 2018 | \$167.88 |
| | 2017 | \$80.91 |
| | 2016 | \$44.95 |
| | 2015 | \$1.92 |
| | 2014 | \$3.00 |
| | 2013 | \$2.14 |
| | 2012 | \$0.95 |
| | 2011 | \$0.14 |
| | 2010 | \$0.12 |
| | 2009 | \$0.23 |
| | 2008 | \$0.21 |
| | 2007 | \$0.32 |
| | 2006 | \$0.17 |
| | 2005 | \$0.12 |
| | 2004 | \$0.12 |
| | 2003 | \$0.13 |
| | 2002 | \$0.13 |
| | 2001 | \$0.15 |
| | 2000 | \$0.29 |
| | 1999 | \$0.10 |
| | 1994 | \$0.03 |



| District | Fund | Account | Description | Year | Period Revenue |
|----------|----------|---------------------------|---------------------------|-------------|---------------------|
| WILLAK | ENZIE RI | URAL FIRE PROTECTION DIST | | | |
| | 60-6080 | WILLAKENZIE RFPD | | | |
| | | 60-6080-27101 | Revenue | 2019 | \$23,827.42 |
| | | | | 2018 | \$388.42 |
| | | | | 2017 | \$170.28 |
| | | | | 2016 | \$87.46 |
| | | | | 2015 | \$1.22 |
| | | | | 2014 | \$5.23 |
| | | | | 2013 | \$3.84 |
| | | | | 2012 | \$2.26 |
| | | | | 2011 | \$0.34 |
| | | | | 2010 | \$0.32 |
| | | | | 2009 | \$0.57 |
| | | | | 2008 | \$0.54 |
| | | | | 2007 | \$0.75 |
| | | | | 2006 | \$0.72 |
| | | | | 2005 | \$0.29 |
| | | | | 2004 | \$0.30 |
| | | | | 2003 | \$0.31 |
| | | | | 2002 | \$0.27 |
| | | | | 2001 | \$0.31 |
| | | | | 2000 | \$0.44 |
| | | | | 1999 | \$0.14 |
| | | | | 1994 | \$0.12 |
| | | 60-6080-27102 | Interest Revenue | 2018 | \$19.56 |
| | | | | 2017 | \$21.79 |
| | | | | 2016 | \$18.68 |
| | | | | 2015 | \$3.39 |
| | | | | 2014 | \$1.90 |
| | | | | 2013 | \$1.56 |
| | | | | 2012 | \$1.07 |
| | | | | 2011 | \$0.19 |
| | | | | 2010 | \$0.20 |
| | | | | 2009 | \$0.41 |
| | | | | 2008 | \$0.42 |
| | | | | 2007 | \$0.62 |
| | | | | 2006 | \$0.64 |
| | | | | 2005 | \$0.28 |
| | | | | 2004 | \$0.31 |
| | | | | 2003 | \$0.34 |
| | | | | 2002 | \$0.32 |
| | | | | 2001 | \$0.39 |
| | | | | 2000 | \$0.59 |
| | | 60 6090 27102 | Refund Interest Revenue | 1999 | \$0.20 (\$10.55) |
| | | 60-6080-27103 | Refuliu iillefest Revenue | 2019 | (\$19.55) |
| | | | | Fund Total: | \$24,544.86 |




Fund Revenue Distribution For Period From 10-01-2019 To 10-31-2019

District Fund Account Description Year Period Revenue

| Distric | t Total: | \$24,544.86 |
|-----------------|----------|-------------|
| Totals by Year: | 2019 | \$23,807.87 |
| | 2018 | \$407.98 |
| | 2017 | \$192.07 |
| | 2016 | \$106.14 |
| | 2015 | \$4.61 |
| | 2014 | \$7.13 |
| | 2013 | \$5.40 |
| | 2012 | \$3.33 |
| | 2011 | \$0.53 |
| | 2010 | \$0.52 |
| | 2009 | \$0.98 |
| | 2008 | \$0.96 |
| | 2007 | \$1.37 |
| | 2006 | \$1.36 |
| | 2005 | \$0.57 |
| | 2004 | \$0.61 |
| | 2003 | \$0.65 |
| | 2002 | \$0.59 |
| | 2001 | \$0.70 |
| | 2000 | \$1.03 |
| | 1999 | \$0.34 |
| | 1994 | \$0.12 |



| District | Fund | Account | Description | Year | Period Revenue |
|----------|---------|----------------------------|-------------------------|--------------|---------------------|
| ZUMWA | LT RURA | L FIRE PROTECTION DISTRICT | | | |
| | 60-6084 | ZUMWALT RFPD | | | |
| | | 60-6084-27101 | Revenue | 2019 | \$13,060.04 |
| | | | | 2018 | \$218.11 |
| | | | | 2017 | \$94.91 |
| | | | | 2016 | \$50.18 |
| | | | | 2015 | \$0.67 |
| | | | | 2014 | \$2.75 |
| | | | | 2013 | \$1.92 |
| | | | | 2012 | \$1.09 |
| | | | | 2011 | \$0.15 |
| | | | | 2010 | \$0.15 |
| | | | | 2009 | \$0.27 |
| | | | | 2008 | \$0.27 |
| | | | | 2007 | \$0.37 |
| | | | | 2006 | \$0.36 |
| | | | | 2005 | \$0.14 |
| | | | | 2004 | \$0.14 |
| | | | | 2003 | \$0.14 |
| | | | | 2002 | \$0.14 |
| | | | | 2001 | \$0.16 |
| | | | | 2000 | \$0.28 |
| | | | | 1999 | \$0.08 |
| | | | | 1994 | \$0.08 |
| | | 60-6084-27102 | Interest Revenue | 2018 | \$11.00 |
| | | | | 2017 | \$12.15 |
| | | | | 2016 | \$10.69 |
| | | | | 2015 | \$1.85 |
| | | | | 2014 | \$1.01 |
| | | | | 2013 | \$0.78 |
| | | | | 2012 | \$0.53 |
| | | | | 2011 | \$0.09 |
| | | | | 2010 | \$0.10 |
| | | | | 2009 | \$0.19 |
| | | | | 2008 | \$0.20 |
| | | | | 2007 | \$0.31 \$0.33 |
| | | | | 2006 | \$0.33 |
| | | | | 2005 | \$0.14 |
| | | | | 2004 | \$0.15 \$0.16 |
| | | | | 2003 | \$0.16 \$0.17 |
| | | | | 2002 | \$0.17 \$0.21 |
| | | | | 2001 | |
| | | | | 2000 | \$0.38 \$0.13 |
| | | 60-6084-27103 | Refund Interest Revenue | 1999 2019 | \$0.12 (\$11.15) |
| | | | | Fund Total: | \$13,461.81 |



Fund Revenue Distribution For Period From 10-01-2019 To 10-31-2019

District Fund Account Description Year Period Revenue

District Total: \$13,461.81

| | _ | |
|-----------------|--------|-------------|
| District | Total: | \$13,461.81 |
| Totals by Year: | 2019 | \$13,048.89 |
| | 2018 | \$229.11 |
| | 2017 | \$107.06 |
| | 2016 | \$60.87 |
| | 2015 | \$2.52 |
| | 2014 | \$3.76 |
| | 2013 | \$2.70 |
| | 2012 | \$1.62 |
| | 2011 | \$0.24 |
| | 2010 | \$0.25 |
| | 2009 | \$0.46 |
| | 2008 | \$0.47 |
| | 2007 | \$0.68 |
| | 2006 | \$0.69 |
| | 2005 | \$0.28 |
| | 2004 | \$0.29 |
| | 2003 | \$0.30 |
| | 2002 | \$0.31 |
| | 2001 | \$0.37 |
| | 2000 | \$0.66 |
| | 1999 | \$0.20 |
| | 1994 | \$0.08 |



| District | Fund | Account | Description | Year | Period Revenue |
|----------|----------|-----------------------------|--------------------------|-------------|----------------|
| FERN R | IDGE LIB | RARY DISTRICT | | | |
| | 69-6925 | FERN RIDGE LIBRARY DISTRICT | | | |
| | | 69-6925-27101 | Revenue | 2019 | \$28,438.72 |
| | | | | 2018 | \$460.46 |
| | | | | 2017 | \$202.27 |
| | | | | 2016 | \$88.39 |
| | | | | 2015 | \$1.20 |
| | | | | 2014 | \$5.00 |
| | | | | 2013 | \$3.34 |
| | | | | 2012 | \$2.00 |
| | | | | 2011 | \$0.32 |
| | | | | 2010 | \$0.30 |
| | | | | 2009 | \$0.53 |
| | | | | 2008 | \$0.49 |
| | | | | 2007 | \$0.67 |
| | | | | 2006 | \$0.63 |
| | | | | 2005 | \$0.25 |
| | | | | 2004 | \$0.14 |
| | | | | 2003 | \$0.13 |
| | | | | 2002 | \$0.20 |
| | | | | 2001 | \$0.23 |
| | | | | 2000 | \$0.43 |
| | | | | 1999 | \$0.14 |
| | | | | 1994 | \$0.07 |
| | | 69-6925-27102 | Interest Revenue | 2018 | \$23.17 |
| | | | | 2017 | \$25.87 |
| | | | | 2016 | \$18.85 |
| | | | | 2015 | \$3.35 |
| | | | | 2014 | \$1.83 |
| | | | | 2013 | \$1.35 |
| | | | | 2012 | \$0.95 |
| | | | | 2011 | \$0.16 |
| | | | | 2010 | \$0.18 |
| | | | | 2009 | \$0.37 |
| | | | | 2008 | \$0.37 |
| | | | | 2007 | \$0.56 |
| | | | | 2006 | \$0.57 |
| | | | | 2005 | \$0.23 |
| | | | | 2004 | \$0.15 |
| | | | | 2003 | \$0.15 |
| | | | | 2002 | \$0.23 |
| | | | | 2001 | \$0.28 |
| | | | | 2000 | \$0.57 |
| | | 60 6025 27402 | Refund Interest Revenue | 1999 | \$0.20 |
| | | 69-6925-27103 | Refulla interest Revenue | 2019 | (\$20.57) |
| | | | | Fund Total: | \$29,264.73 |



Fund Revenue Distribution For Period From 10-01-2019 To 10-31-2019

District Fund Account Description Year Period Revenue

District Total: \$29,264.73

| District Total: | \$29,264.73 |
|----------------------|-------------|
| Totals by Year: 2019 | \$28,418.15 |
| 2018 | \$483.63 |
| 2017 | \$228.14 |
| 2016 | \$107.24 |
| 2015 | \$4.55 |
| 2014 | \$6.83 |
| 2013 | \$4.69 |
| 2012 | \$2.95 |
| 2011 | \$0.48 |
| 2010 | \$0.48 |
| 2009 | \$0.90 |
| 2008 | \$0.86 |
| 2007 | \$1.23 |
| 2006 | \$1.20 |
| 2005 | \$0.48 |
| 2004 | \$0.29 |
| 2003 | \$0.28 |
| 2002 | \$0.43 |
| 2001 | \$0.51 |
| 2000 | \$1.00 |
| 1999 | \$0.34 |
| 1994 | \$0.07 |



| District | Fund | Account | Description | Year | Period Revenue |
|----------|---------|-----------------------|-------------------------|----------------------|--------------------|
| LANE LI | BRARY D | DISTRICT | | | |
| | 69-6950 | LANE LIBRARY DISTRICT | | | |
| | | 69-6950-27101 | Revenue | 2019 | \$17,723.49 |
| | | | | 2018 | \$286.84 |
| | | | | 2017 | \$123.77 |
| | | | | 2016 | \$63.26 |
| | | | | 2015 | \$0.88 |
| | | | | 2014 | \$3.67 |
| | | | | 2013 | \$2.56 |
| | | | | 2012 | \$1.51 |
| | | | | 2011 | \$0.22 |
| | | | | 2010 | \$0.21 |
| | | | | 2009 | \$0.37 |
| | | | | 2008 | \$0.33 |
| | | | | 2007 | \$0.45 |
| | | | | 2006 | \$0.43 |
| | | 00 0000 07400 | Interest Davisson | 2005 | \$0.16 |
| | | 69-6950-27102 | Interest Revenue | 2018 | \$14.45 |
| | | | | 2017 2016 | \$15.84 \$13.49 |
| | | | | 2016 | \$2.42 |
| | | | | 2013 | \$1.33 |
| | | | | 2013 | \$1.05 |
| | | | | 2013 | \$0.72 |
| | | | | 2012 | \$0.12 |
| | | | | 2010 | \$0.13 |
| | | | | 2009 | \$0.25 |
| | | | | 2008 | \$0.26 |
| | | | | 2007 | \$0.38 |
| | | | | 2006 | \$0.37 |
| | | | | 2005 | \$0.16 |
| | | 69-6950-27103 | Refund Interest Revenue | 2019 | (\$14.21) |
| | | | | Fund Total: | \$18,244.91 |
| | | | | District Total: | \$18,244.91 |
| | | | | Totals by Year: 2019 | \$17,709.28 |
| | | | | 2018 | \$301.29 |
| | | | | 2017 | \$139.61 |
| | | | | 2016 | \$76.75 |
| | | | | 2015 | \$3.30 |
| | | | | 2014 | \$5.00 |
| | | | | 2013 | \$3.61 |
| | | | | 2012 | \$2.23 |
| | | | | 2012 | \$0.34 |
| | | | | 2010 | \$0.34 |
| | | | | 2009 | \$0.62 |
| | | | | | \$0.62 \$0.59 |
| | | | | 2008 | |
| | | | | 2007 | \$0.83 |
| | | | | 2006 | \$0.80 |
| | | | | 2005 | \$0.32 |



| District | Fund | Account | Description | Year | Period Revenue |
|----------|---------|----------------------------------|--------------------------|-------------|----------------|
| SIUSLA | W PUBLI | C LIBRARY DISTRICT | | | |
| | 69-6975 | S SIUSLAW PUBLIC LIBRARY DISTRIC | | | |
| | | 69-6975-27101 | Revenue | 2019 | \$40,998.49 |
| | | | | 2018 | \$662.42 |
| | | | | 2017 | \$290.11 |
| | | | | 2016 | \$148.86 |
| | | | | 2015 | \$2.07 |
| | | | | 2014 | \$8.80 |
| | | | | 2013 | \$6.21 |
| | | | | 2012 | \$3.66 |
| | | | | 2011 | \$0.56 |
| | | | | 2010 | \$0.52 |
| | | | | 2009 | \$0.92 |
| | | | | 2008 | \$0.98 |
| | | | | 2007 | \$1.36 |
| | | | | 2006 | \$1.31 |
| | | | | 2005 | \$0.50 |
| | | | | 2004 | \$0.50 |
| | | | | 2003 | \$0.49 |
| | | | | 2002 | \$0.48 |
| | | | | 2001 | \$0.55 |
| | | | | 2000 | \$1.07 |
| | | | | 1999 | \$0.37 |
| | | | | 1994 | \$0.24 |
| | | 69-6975-27102 | Interest Revenue | 2018 | \$33.34 |
| | | | | 2017 | \$37.10 |
| | | | | 2016 | \$31.71 |
| | | | | 2015 | \$5.75 |
| | | | | 2014 | \$3.22 |
| | | | | 2013 | \$2.53 |
| | | | | 2012 | \$1.75 |
| | | | | 2011 | \$0.31 |
| | | | | 2010 | \$0.32 |
| | | | | 2009 | \$0.65 |
| | | | | 2008 | \$0.75 |
| | | | | 2007 | \$1.15 |
| | | | | 2006 | \$1.16 |
| | | | | 2005 | \$0.49 |
| | | | | 2004 | \$0.52 |
| | | | | 2003 | \$0.55 |
| | | | | 2002 | \$0.58 |
| | | | | 2001 | \$0.70 |
| | | | | 2000 | \$1.43 |
| | | 60 6075 27402 | Defined Interest Devices | 1999 | \$0.52 |
| | | 69-6975-27103 | Refund Interest Revenue | 2019 | (\$33.28) |
| | | | | Fund Total: | \$42,221.72 |



Run: 11/7/2019 8:51:59 AM

LANE COUNTY

Fund Revenue Distribution For Period From 10-01-2019 To 10-31-2019

District Fund Account Description Year **Period Revenue District Total:** \$42,221.72 2019 \$40,965.21 Totals by Year: 2018 \$695.76 2017 \$327.21 2016 \$180.57 2015 \$7.82 2014 \$12.02 2013 \$8.74 2012 \$5.41 2011 \$0.87 2010 \$0.84 2009 \$1.57 2008 \$1.73 2007 \$2.51 2006 \$2.47 2005 \$0.99 2004 \$1.02 2003 \$1.04

2002

2001

2000

1999

1994

\$1.06

\$1.25

\$2.50

\$0.89

\$0.24



| District | Fund | Account | Description | Year | Period Revenue |
|----------|---------|------------------------------|-------------------------|-------------|----------------|
| RIVER F | ROAD PA | RK & RECREATION DISTRICT | | | |
| | 70-7010 | RIVER ROAD PARK & RECREATION | DISTRICT | | |
| | | 70-7010-27101 | Revenue | 2019 | \$79,477.80 |
| | | | | 2018 | \$1,303.59 |
| | | | | 2017 | \$568.73 |
| | | | | 2016 | \$293.60 |
| | | | | 2015 | \$4.10 |
| | | | | 2014 | \$18.92 |
| | | | | 2013 | \$13.43 |
| | | | | 2012 | \$7.87 |
| | | | | 2011 | \$1.18 |
| | | | | 2010 | \$1.11 |
| | | | | 2009 | \$1.95 |
| | | | | 2008 | \$1.65 |
| | | | | 2007 | \$2.32 |
| | | | | 2006 | \$2.26 |
| | | | | 2005 | \$0.91 |
| | | | | 2004 | \$0.95 |
| | | | | 2003 | \$0.93 |
| | | | | 2002 | \$0.95 |
| | | | | 2001 | \$1.08 |
| | | | | 2000 | \$2.11 |
| | | | | 1999 | \$0.77 |
| | | | | 1994 | \$0.47 |
| | | 70-7010-27102 | 02 Interest Revenue | 2018 | \$65.59 |
| | | | | 2017 | \$72.77 |
| | | | | 2016 | \$62.60 |
| | | | | 2015 | \$11.35 |
| | | | | 2014 | \$6.91 |
| | | | | 2013 | \$5.48 |
| | | | | 2012 | \$3.75 |
| | | | | 2011 | \$0.63 |
| | | | | 2010 | \$0.68 |
| | | | | 2009 | \$1.36 |
| | | | | 2008 | \$1.26 |
| | | | | 2007 | \$1.95 |
| | | | | 2006 | \$2.02 |
| | | | | 2005 | \$0.89 |
| | | | | 2004 | \$0.99 |
| | | | | 2003 | \$1.03 |
| | | | | 2002 | \$1.12 |
| | | | | 2001 | \$1.35 |
| | | | | 2000 | \$2.80 |
| | | | | 1999 | \$1.07 |
| | | 70-7010-27103 | Refund Interest Revenue | 2019 | (\$65.61) |
| | | | | Fund Total: | \$81,886.67 |



Run: 11/7/2019 8:51:59 AM

LANE COUNTY

Fund Revenue Distribution For Period From 10-01-2019 To 10-31-2019

District Fund Account Description Year **Period Revenue District Total:** \$81,886.67 2019 \$79,412.19 Totals by Year: 2018 \$1,369.18 2017 \$641.50 2016 \$356.20 2015 \$15.45 2014 \$25.83 2013 \$18.91 2012 \$11.62 2011 \$1.81 2010 \$1.79 2009 \$3.31 2008 \$2.91 2007 \$4.27 2006 \$4.28 2005 \$1.80 2004 \$1.94 2003 \$1.96 2002 \$2.07

2001

2000

1999

1994

\$2.43

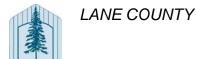
\$4.91

\$1.84

\$0.47



| District | Fund | Account | Description | Year | Period Revenue |
|----------|----------|-------------------------------|-------------------------|----------------|----------------------|
| WILLAN | IALANE I | PARK & RECREATION DISTRICT | | | |
| | 70-7020 | WILLAMALANE PARK & RECREATION | ON DISTRICT | | |
| | | 70-7020-27101 | Revenue | 2019 | \$468,741.53 |
| | | | | 2018 | \$7,706.43 |
| | | | | 2017 | \$3,392.81 |
| | | | | 2016 | \$1,760.53 |
| | | | | 2015 | \$24.57 |
| | | | | 2014 | \$107.71 |
| | | | | 2013 | \$76.45 |
| | | | | 2012 | \$37.19 |
| | | | | 2011 | \$5.52 |
| | | | | 2010 | \$5.16 |
| | | | | 2009 | \$9.32 |
| | | | | 2008 | \$9.13 |
| | | | | 2007 | \$12.88 |
| | | | | 2006 | \$12.25 |
| | | | | 2005 | \$5.06 |
| | | | | 2004 | \$5.02 |
| | | | | 2003 | \$5.04 |
| | | | | 2002 | \$5.05 |
| | | | | 2001 | \$5.66 |
| | | | | 2000 | \$10.71 |
| | | | | 1999 | \$3.77 |
| | | | | 1994 | \$2.37 |
| | | 70-7020-27102 | Interest Revenue | 2018 | \$387.85 |
| | | | | 2017 | \$434.05 |
| | | | | 2016 | \$375.55 |
| | | | | 2015 | \$67.54 |
| | | | | 2014 | \$39.38 |
| | | | | 2013 | \$31.20 |
| | | | | 2012 | \$17.71 |
| | | | | 2011 | \$3.01 |
| | | | | 2010 | \$3.18 |
| | | | | 2009 | \$6.49 |
| | | | | 2008 | \$6.99 |
| | | | | 2007 | \$10.82 |
| | | | | 2006 | \$10.91 |
| | | | | 2005 | \$4.92 |
| | | | | 2004 | \$5.22 |
| | | | | 2003 | \$5.61 |
| | | | | 2002 | \$5.98 |
| | | | | 2001 | \$7.10 \$14.24 |
| | | | | 2000 | \$14.21 |
| | | 70-7020-27103 | Refund Interest Revenue | 1999 2019 | \$5.22 (\$392.11) |
| | | | | Fund Total: | \$482,994.99 |
| | | | | i dila i otal. | Ψ+02,334.33 |



Fund Revenue Distribution For Period From 10-01-2019 To 10-31-2019

 District
 Fund
 Account
 Description
 Year
 Period Revenue

 District Total:
 \$482,994.99

 Totals by Year:
 2019
 \$468,349.42

| Distric | t Total: | \$482,994.99 |
|-----------------|----------|--------------|
| Totals by Year: | 2019 | \$468,349.42 |
| | 2018 | \$8,094.28 |
| | 2017 | \$3,826.86 |
| | 2016 | \$2,136.08 |
| | 2015 | \$92.11 |
| | 2014 | \$147.09 |
| | 2013 | \$107.65 |
| | 2012 | \$54.90 |
| | 2011 | \$8.53 |
| | 2010 | \$8.34 |
| | 2009 | \$15.81 |
| | 2008 | \$16.12 |
| | 2007 | \$23.70 |
| | 2006 | \$23.16 |
| | 2005 | \$9.98 |
| | 2004 | \$10.24 |
| | 2003 | \$10.65 |
| | 2002 | \$11.03 |
| | 2001 | \$12.76 |
| | 2000 | \$24.92 |
| | 1999 | \$8.99 |
| | 1994 | \$2.37 |



| District | Fund | Account | Description | Year | Period Revenue |
|----------|--------|------------------------|-------------------------|-------------|----------------|
| ALSEA | SCHOOL | DISTRICT 7J | | | |
| | 45-411 | 4 ALSEA SCHOOL DISTRIC | T 7J | | |
| | | 45-4114-27101 | Revenue | 2019 | \$402.51 |
| | | | | 2018 | \$6.50 |
| | | | | 2017 | \$2.88 |
| | | | | 2016 | \$1.47 |
| | | | | 2015 | \$0.01 |
| | | | | 2014 | \$0.08 |
| | | | | 2013 | \$0.05 |
| | | | | 2012 | \$0.03 |
| | | | | 2010 | \$0.01 |
| | | | | 2008 | \$0.01 |
| | | | | 2007 | \$0.01 |
| | | | | 2006 | \$0.01 |
| | | | | 2005 | \$0.01 |
| | | | | 2002 | \$0.01 |
| | | | | 2001 | \$0.01 |
| | | | | 2000 | \$0.02 |
| | | 45-4114-27102 | Interest Revenue | 2018 | \$0.51 |
| | | | | 2017 | \$0.56 |
| | | | | 2016 | \$0.48 |
| | | | | 2015 | \$0.07 |
| | | | | 2014 | \$0.05 |
| | | | | 2013 | \$0.03 |
| | | | | 2012 | \$0.01 |
| | | | | 2010 | \$0.01 |
| | | | | 2009 | \$0.01 |
| | | | | 2007 | \$0.02 |
| | | | | 2006 | \$0.02 |
| | | | | 2005 | \$0.01 |
| | | | | 2004 | \$0.01 |
| | | | | 2003 | \$0.01 |
| | | | | 2002 | \$0.01 |
| | | | | 2001 | \$0.01 |
| | | | | 2000 | \$0.03 |
| | | | | 1999 | \$0.01 |
| | | 45-4114-27103 | Refund Interest Revenue | 2019 | (\$0.32) |
| | | | | Fund Total: | \$415.16 |



Fund Revenue Distribution For Period From 10-01-2019 To 10-31-2019

District Fund Account Description Year **Period Revenue** \$415.16 **District Total:** \$402.19 Totals by Year: 2019 2018 \$7.01 2017 \$3.44 2016 \$1.95 2015 \$0.08 2014 \$0.13 2013 \$0.08 2012 \$0.04 2010 \$0.02 2009 \$0.01 2008 \$0.01 2007 \$0.03 2006 \$0.03 2005 \$0.02 2004 \$0.01 2003 \$0.01 2002 \$0.02

2001

2000

1999

\$0.02

\$0.05

\$0.01



| | BETHEL SCHOOL DISTRICT 52 5-4052-27101 | Revenue | 2019 2018 2017 2016 2015 2014 2013 2012 2011 | \$671,269.90 \$10,867.61 \$4,675.53 \$2,335.31 \$43.72 \$181.77 \$125.12 \$74.55 \$11.08 |
|---------|---|-------------------------|--|--|
| | | Revenue | 2018 2017 2016 2015 2014 2013 2012 2011 | \$10,867.61 \$4,675.53 \$2,335.31 \$43.72 \$181.77 \$125.12 \$74.55 |
| 4: | 5-4052-27101 | Revenue | 2018 2017 2016 2015 2014 2013 2012 2011 | \$10,867.61 \$4,675.53 \$2,335.31 \$43.72 \$181.77 \$125.12 \$74.55 |
| | | | 2017 2016 2015 2014 2013 2012 2011 | \$10,867.61 \$4,675.53 \$2,335.31 \$43.72 \$181.77 \$125.12 \$74.55 |
| | | | 2016 2015 2014 2013 2012 2011 | \$2,335.31 \$43.72 \$181.77 \$125.12 \$74.55 |
| | | | 2015 2014 2013 2012 2011 | \$43.72 \$181.77 \$125.12 \$74.55 |
| | | | 2014 2013 2012 2011 | \$181.77 \$125.12 \$74.55 |
| | | | 2013 2012 2011 | \$125.12 \$74.55 |
| | | | 2012 2011 | \$74.55 |
| | | | 2011 | |
| | | | | \$11.08 |
| | | | 2010 | |
| | | | | \$10.59 |
| | | | 2009 | \$21.56 |
| | | | 2008 | \$20.46 |
| | | | 2007 | \$26.86 |
| | | | 2006 | \$25.71 |
| | | | 2005 | \$10.02 |
| | | | 2004 | \$10.13 |
| | | | 2003 | \$9.96 |
| | | | 2002 | \$10.11 |
| | | | 2001 | \$11.20 |
| | | | 2000 | \$21.67 |
| | | | 1999 | \$7.80 |
| | | | 1994 | \$4.39 |
| 4! | 5-4052-27102 | Interest Revenue | 2018 | \$854.79 |
| | | | 2017 | \$931.72 |
| | | | 2016 | \$769.25 |
| | | | 2015 | \$173.25 |
| | | | 2014 | \$98.31 |
| | | | 2013 | \$79.82 |
| | | | 2012 | \$55.45 |
| | | | 2011 | \$9.44 |
| | | | 2010 | \$10.19 |
| | | | 2009 | \$23.52 |
| | | | 2008 | \$23.50 |
| | | | 2007 | \$35.25 |
| | | | 2006 | \$35.75 |
| | | | 2005 | \$15.19 |
| | | | 2004 | \$16.51 |
| | | | 2003 | \$17.33 |
| | | | 2002 | \$18.71 |
| | | | 2001 | \$21.97 |
| | | | 2000 | \$44.99 |
| | | | 1999 | \$16.93 |
| 45 | 5-4052-27103 | Refund Interest Revenue | 2019 | (\$527.42) |
| | | | Fund Total: | \$692,499.50 |
| 47-4521 | BETHEL SCHOOL DISTRICT 52 BON | ID | | |
| 4 | 7-4521-27101 | Revenue | 2019 | \$209,689.51 |
| | | | 2018 | \$3,363.30 |
| | | | 2017 | \$1,493.93 |
| | | | 2016 | \$754.50 |
| 4 | 7-4521-27102 | Interest Revenue | 2018 | \$264.54 |
| | | | 2017 | \$297.73 |



From 10-01-2019 To 10-31-2019

| OREGON | | | | | |
|----------|------|---------------|-------------------------|----------------------|----------------|
| District | Fund | Account | Description | Year | Period Revenue |
| | | 47-4521-27102 | Interest Revenue | 2016 | \$248.55 |
| | | 47-4521-27103 | Refund Interest Revenue | 2019 | (\$168.83) |
| | | | | Fund Total: | \$215,943.23 |
| | | | | District Total: | \$908,442.73 |
| | | | | Totals by Year: 2019 | \$880,263.16 |
| | | | | 2018 | \$15,350.24 |
| | | | | 2017 | \$7,398.91 |
| | | | | 2016 | \$4,107.61 |
| | | | | 2015 | \$216.97 |
| | | | | 2014 | \$280.08 |
| | | | | 2013 | \$204.94 |
| | | | | 2012 | \$130.00 |
| | | | | 2011 | \$20.52 |
| | | | | 2010 | \$20.78 |
| | | | | 2009 | \$45.08 |
| | | | | 2008 | \$43.96 |
| | | | | 2007 | \$62.11 |
| | | | | 2006 | \$61.46 |
| | | | | 2005 | \$25.21 |
| | | | | 2004 | \$26.64 |
| | | | | 2003 | \$27.29 |
| | | | | 2002 | \$28.82 |
| | | | | 2001 | \$33.17 |
| | | | | | |

\$66.66 \$24.73

\$4.39

2000

1999 1994



| District | Fund | Account | Description | Year | Period Revenue |
|----------|--------|---------------------------|-------------------------|--------------|---------------------|
| BLACHL | Y SCHO | OL DISTRICT 90 | | | |
| | 45-409 | 0 BLACHLY SCHOOL DISTRICT | | | |
| | | 45-4090-27101 | Revenue | 2019 | \$12,672.94 |
| | | | | 2018 | \$202.10 |
| | | | | 2017 | \$88.67 |
| | | | | 2016 | \$45.59 |
| | | | | 2015 | \$0.64 |
| | | | | 2014 | \$2.67 |
| | | | | 2013 | \$1.80 |
| | | | | 2012 | \$1.09 |
| | | | | 2011 | \$0.15 |
| | | | | 2010 | \$0.15 |
| | | | | 2009 | \$0.27 |
| | | | | 2008 | \$0.27 |
| | | | | 2007 | \$0.36 |
| | | | | 2006 | \$0.35 |
| | | | | 2005 | \$0.14 |
| | | | | 2004 | \$0.13 |
| | | | | 2003 | \$0.13 |
| | | | | 2002 | \$0.13 |
| | | | | 2001 | \$0.15 |
| | | | | 2000 | \$0.30 |
| | | | | 1999 | \$0.09 |
| | | | | 1994 | \$0.12 |
| | | 45-4090-27102 | Interest Revenue | 2018 | \$15.91 |
| | | | | 2017 | \$17.70 |
| | | | | 2016 | \$15.02 |
| | | | | 2015 | \$2.53 |
| | | | | 2014 | \$1.44 |
| | | | | 2013 | \$1.16 |
| | | | | 2012 | \$0.82 |
| | | | 2011 | \$0.13 | |
| | | | | 2010 | \$0.15 |
| | | | 2009 | \$0.31 | |
| | | | 2008 | \$0.33 | |
| | | | | 2007 | \$0.48 |
| | | | | 2006 | \$0.50 |
| | | | | 2005 | \$0.21 |
| | | | | 2004 | \$0.22 |
| | | | | 2003 | \$0.23 |
| | | | | 2002 | \$0.25 |
| | | | | 2001 | \$0.30 \$0.64 |
| | | | | 2000 | \$0.64 |
| | | 45-4090-27103 | Refund Interest Revenue | 1999 2019 | \$0.20 (\$10.19) |
| | | .0 .000 2. 100 | . Island morsel novelue | | |
| | | | | Fund Total: | \$13,066.58 |



Fund Revenue Distribution For Period From 10-01-2019 To 10-31-2019

 District
 Fund
 Account
 Description
 Year
 Period Revenue

 District Total:
 \$13,066.58

 Totals by Year:
 2019
 \$12,662.75

| District Total: | \$13,066.58 |
|----------------------|-------------|
| Totals by Year: 2019 | \$12,662.75 |
| 2018 | \$218.01 |
| 2017 | \$106.37 |
| 2016 | \$60.61 |
| 2015 | \$3.17 |
| 2014 | \$4.11 |
| 2013 | \$2.96 |
| 2012 | \$1.91 |
| 2011 | \$0.28 |
| 2010 | \$0.30 |
| 2009 | \$0.58 |
| 2008 | \$0.60 |
| 2007 | \$0.84 |
| 2006 | \$0.85 |
| 2005 | \$0.35 |
| 2004 | \$0.35 |
| 2003 | \$0.36 |
| 2002 | \$0.38 |
| 2001 | \$0.45 |
| 2000 | \$0.94 |
| 1999 | \$0.29 |
| 1994 | \$0.12 |



Fund Revenue Distribution For Period From 10-01-2019 To 10-31-2019

| District | Fund | Account | Description | Year | Period Revenue |
|----------|---------|-----------------------------|-------------------------|-------------|----------------|
| CRESW | ELL SCH | OOL DISTRICT 40 | | | |
| | 45-4040 | CRESWELL SCHOOL DISTRICT 40 | | | |
| | | 45-4040-27101 | Revenue | 2019 | \$202,965.62 |
| | | | | 2018 | \$3,402.51 |
| | | | | 2017 | \$1,486.18 |
| | | | | 2016 | \$846.62 |
| | | | | 2015 | \$11.83 |
| | | | | 2014 | \$50.58 |
| | | | | 2013 | \$35.11 |
| | | | | 2012 | \$20.80 |
| | | | | 2011 | \$3.12 |
| | | | | 2010 | \$2.95 |
| | | | | 2009 | \$5.17 |
| | | | | 2008 | \$5.01 |
| | | | | 2007 | \$6.63 |
| | | | | 2006 | \$5.18 |
| | | | | 2005 | \$2.01 |
| | | | | 2004 | \$2.20 |
| | | | | 2003 | \$2.16 |
| | | | | 2002 | \$2.00 |
| | | | | 2001 | \$2.27 |
| | | | | 2000 | \$4.47 |
| | | | | 1999 | \$0.95 |
| | | | | 1994 | \$0.76 |
| | | 45-4040-27102 | Interest Revenue | 2018 | \$267.62 |
| | | | | 2017 | \$296.14 |
| | | | | 2016 | \$278.90 |
| | | | | 2015 | \$46.96 |
| | | | | 2014 | \$27.37 |
| | | | | 2013 | \$22.40 |
| | | | | 2012 | \$15.47 |
| | | | | 2011 | \$2.66 |
| | | | | 2010 | \$2.83 |
| | | | | 2009 | \$5.65 |
| | | | | 2008 | \$5.78 |
| | | | | 2007 | \$8.70 |
| | | | | 2006 | \$7.20 |
| | | | | 2005 | \$3.05 |
| | | | | 2004 | \$3.59 |
| | | | | 2003 | \$3.75 |
| | | | | 2002 | \$3.69 |
| | | | | 2001 | \$4.45 |
| | | | | 2000 | \$9.26 |
| | | 45 4040 07400 | Defend let me et D | 1999 | \$2.06 |
| | | 45-4040-27103 | Refund Interest Revenue | 2019 | (\$184.92) |
| | | | | Fund Total: | \$209,696.74 |

Page 1



District Fund Account Description Year **Period Revenue District Total:** \$209,696.74 \$202,780.70 2019 Totals by Year: 2018 \$3,670.13 2017 \$1,782.32 2016 \$1,125.52 2015 \$58.79 2014 \$77.95 2013 \$57.51 2012 \$36.27 2011 \$5.78 2010 \$5.78 2009 \$10.82 2008 \$10.79

2007

2006

2005

2004

2003

2002

2001

2000

1999

1994

\$15.33

\$12.38

\$5.06

\$5.79

\$5.91

\$5.69

\$6.72

\$13.73

\$3.01

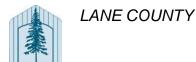
\$0.76



Run: 11/7/2019 8:51:59 AM

LANE COUNTY

| District | Fund | Account | Description | Year | Period Revenue |
|----------|--------|--------------------------------|-------------------------|--------------|------------------|
| CROW- | APPLEG | ATE-LORANE SCHOOL DISTRICT 66 | | | |
| | 45-406 | 6 CROW-APPLEGATE-LORANE SCHOOL | OL DISTRICT 66 | | |
| | | 45-4066-27101 | Revenue | 2019 | \$70,918.80 |
| | | | | 2018 | \$1,146.22 |
| | | | | 2017 | \$481.79 |
| | | | | 2016 | \$210.53 |
| | | | | 2015 | \$2.86 |
| | | | | 2014 | \$11.70 |
| | | | | 2013 | \$8.07 |
| | | | | 2012 | \$4.74 |
| | | | | 2011 | \$0.77 |
| | | | | 2010 | \$0.76 |
| | | | | 2009 | \$1.39 |
| | | | | 2008 | \$1.36 |
| | | | | 2007 | \$1.89 |
| | | | | 2006 | \$1.80 |
| | | | | 2005 | \$0.66 |
| | | | | 2004 | \$0.65 |
| | | | | 2003 | \$0.62 |
| | | | | 2002 | \$0.77 |
| | | | | 2001 | \$0.90 |
| | | | | 2000 | \$1.69 |
| | | | | 1999 | \$0.54 |
| | | | | 1994 | \$0.40 |
| | | 45-4066-27102 | Interest Revenue | 2018 | \$90.13 |
| | | | | 2017 | \$96.02 |
| | | | | 2016 | \$69.34 |
| | | | | 2015 | \$11.31 |
| | | | | 2014 | \$6.32 |
| | | | | 2013 | \$5.14 |
| | | | | 2012 | \$3.51 |
| | | | | 2011 | \$0.67 |
| | | | | 2010 | \$0.73 |
| | | | | 2009 | \$1.53 |
| | | | | 2008 | \$1.61 |
| | | | | 2007 | \$2.47 |
| | | | | 2006 | \$2.49 |
| | | | | 2005 | \$0.99 |
| | | | | 2004 | \$1.05 |
| | | | | 2003 | \$1.08 \$1.43 |
| | | | | 2002 | |
| | | | | 2001 2000 | \$1.77 \$3.52 |
| | | | | 2000 1999 | \$3.52 \$1.16 |
| | | 45-4066-27103 | Refund Interest Revenue | 2019 | (\$49.45) |
| | | . 355 = | | _ | |
| | | | | Fund Total: | \$73,051.73 |



 District
 Fund
 Account
 Description
 Year
 Period Revenue

 District Total:
 \$73,051.73

 Totals by Year:
 2019
 \$70,869.35

 2019
 \$70,869.35

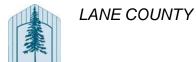
 2019
 \$70,869.35

 2019
 \$70,869.35

| | | φιο,σσι.ισ |
|-----------------|------|-------------|
| Totals by Year: | 2019 | \$70,869.35 |
| | 2018 | \$1,236.35 |
| | 2017 | \$577.81 |
| | 2016 | \$279.87 |
| | 2015 | \$14.17 |
| | 2014 | \$18.02 |
| | 2013 | \$13.21 |
| | 2012 | \$8.25 |
| | 2011 | \$1.44 |
| | 2010 | \$1.49 |
| | 2009 | \$2.92 |
| | 2008 | \$2.97 |
| | 2007 | \$4.36 |
| | 2006 | \$4.29 |
| | 2005 | \$1.65 |
| | 2004 | \$1.70 |
| | 2003 | \$1.70 |
| | 2002 | \$2.20 |
| | 2001 | \$2.67 |
| | 2000 | \$5.21 |
| | 1999 | \$1.70 |
| | 1994 | \$0.40 |



| District | Fund | Account | Description | Year | Period Revenue |
|----------|---------|---------------------------|-------------------------|-------------|----------------|
| EUGENI | E SCHOO | L DISTRICT 4J | | | |
| | 45-4004 | EUGENE SCHOOL DISTRICT 4J | | | |
| | | 45-4004-27101 | Revenue | 2019 | \$5,109,947.34 |
| | | | | 2018 | \$76,085.33 |
| | | | | 2017 | \$32,531.16 |
| | | | | 2016 | \$16,370.55 |
| | | | | 2015 | \$227.46 |
| | | | | 2014 | \$938.88 |
| | | | 2013 | \$636.68 | |
| | | | 2012 | \$348.91 | |
| | | | | 2011 | \$54.89 |
| | | | | 2010 | \$53.40 |
| | | | | 2009 | \$102.80 |
| | | | 2008 | \$94.61 | |
| | | | | 2007 | \$130.65 |
| | | | | 2006 | \$127.52 |
| | | | | 2005 | \$48.23 |
| | | | | 2004 | \$44.07 |
| | | | | 2003 | \$42.13 |
| | | | | 2002 | \$43.73 |
| | | | | 2001 | \$44.68 |
| | | | | 2000 | \$88.73 |
| | | | | 1999 | \$27.69 |
| | | | | 1994 | \$22.09 |
| | | 45-4004-27102 | Interest Revenue | 2018 | \$5,984.30 |
| | | | | 2017 | \$6,482.64 |
| | | | | 2016 | \$5,392.60 |
| | | | | 2015 | \$901.53 |
| | | | | 2014 | \$507.84 |
| | | | | 2013 | \$406.11 |
| | | | | 2012 | \$259.62 |
| | | | | 2011 | \$46.76 |
| | | | | 2010 | \$51.39 |
| | | | | 2009 | \$112.10 |
| | | | | 2008 | \$111.87 |
| | | | | 2007 | \$171.44 |
| | | | | 2006 | \$177.35 |
| | | | | 2005 | \$73.18 |
| | | | | 2004 | \$71.77 |
| | | | | 2003 | \$73.28 |
| | | | | 2002 | \$80.93 |
| | | | | 2001 | \$87.66 |
| | | | | 2000 | \$184.15 |
| | | | | 1999 | \$60.03 |
| | | 45-4004-27103 | Refund Interest Revenue | 2019 | (\$3,699.54) |
| | | | | Fund Total: | \$5,255,548.54 |



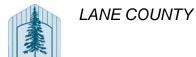
District Fund Account Description Year Period Revenue

District Total: \$5,255,548.54

| District | Total: | \$5,255,548.54 |
|-----------------|--------|----------------|
| Totals by Year: | 2019 | \$5,106,247.80 |
| | 2018 | \$82,069.63 |
| | 2017 | \$39,013.80 |
| | 2016 | \$21,763.15 |
| | 2015 | \$1,128.99 |
| | 2014 | \$1,446.72 |
| | 2013 | \$1,042.79 |
| | 2012 | \$608.53 |
| | 2011 | \$101.65 |
| | 2010 | \$104.79 |
| | 2009 | \$214.90 |
| | 2008 | \$206.48 |
| | 2007 | \$302.09 |
| | 2006 | \$304.87 |
| | 2005 | \$121.41 |
| | 2004 | \$115.84 |
| | 2003 | \$115.41 |
| | 2002 | \$124.66 |
| | 2001 | \$132.34 |
| | 2000 | \$272.88 |
| | 1999 | \$87.72 |
| | 1994 | \$22.09 |



| District | Fund | Account | Description | Year | Period Revenue |
|----------|----------|--------------------------------|-------------------------|-------------|----------------|
| FERN R | IDGE SCI | HOOL DISTRICT 28J | | | |
| | 45-4028 | FERN RIDGE SCHOOL DISTRICT 28J | | | |
| | | 45-4028-27101 | Revenue | 2019 | \$267,409.48 |
| | | | | 2018 | \$4,309.88 |
| | | | | 2017 | \$1,877.35 |
| | | | | 2016 | \$951.31 |
| | | | | 2015 | \$13.32 |
| | | | | 2014 | \$55.19 |
| | | | | 2013 | \$38.74 |
| | | | | 2012 | \$22.43 |
| | | | | 2011 | \$3.40 |
| | | | | 2010 | \$3.19 |
| | | | | 2009 | \$5.61 |
| | | | 2008 | \$5.29 | |
| | | | 2007 | \$6.96 | |
| | | | | 2006 | \$6.95 |
| | | | | 2005 | \$2.72 |
| | | | | 2004 | \$2.71 |
| | | | | 2003 | \$2.66 |
| | | | | 2002 | \$2.54 |
| | | | | 2001 | \$2.86 |
| | | | | 2000 | \$5.54 |
| | | | | 1999 | \$1.90 |
| | | | | 1994 | \$1.12 |
| | | 45-4028-27102 | Interest Revenue | 2018 | \$338.96 |
| | | | | 2017 | \$374.11 |
| | | | | 2016 | \$313.38 |
| | | | | 2015 | \$52.84 |
| | | | | 2014 | \$29.84 |
| | | | | 2013 | \$24.71 |
| | | | | 2012 | \$16.69 |
| | | | | 2011 | \$2.90 |
| | | | | 2010 | \$3.07 |
| | | | | 2009 | \$6.11 |
| | | | | 2008 | \$6.09 |
| | | | | 2007 | \$9.14 |
| | | | | 2006 | \$9.66 |
| | | | | 2005 | \$4.13 |
| | | | 2004 | \$4.43 | |
| | | | | 2003 | \$4.64 |
| | | | | 2002 | \$4.71 |
| | | | | 2001 | \$5.62 |
| | | | | 2000 | \$11.50 |
| | | 45 4000 07400 | Defeat distance De | 1999 | \$4.12 |
| | | 45-4028-27103 | Refund Interest Revenue | 2019 | (\$213.57) |
| | | | | Fund Total: | \$275,744.23 |



District Fund Account Description Year Period Revenue

District Total: \$275,744.23

| District | t Total: | \$275,744.23 |
|-----------------|----------|--------------|
| Totals by Year: | 2019 | \$267,195.91 |
| | 2018 | \$4,648.84 |
| | 2017 | \$2,251.46 |
| | 2016 | \$1,264.69 |
| | 2015 | \$66.16 |
| | 2014 | \$85.03 |
| | 2013 | \$63.45 |
| | 2012 | \$39.12 |
| | 2011 | \$6.30 |
| | 2010 | \$6.26 |
| | 2009 | \$11.72 |
| | 2008 | \$11.38 |
| | 2007 | \$16.10 |
| | 2006 | \$16.61 |
| | 2005 | \$6.85 |
| | 2004 | \$7.14 |
| | 2003 | \$7.30 |
| | 2002 | \$7.25 |
| | 2001 | \$8.48 |
| | 2000 | \$17.04 |
| | 1999 | \$6.02 |
| | 1994 | \$1.12 |



| District | Fund | Account | Description | Year | Period Revenue |
|----------|---------|------------------|------------------|-------------|----------------|
| HARRIS | | CHOOL DISTRICT 7 | | | |
| | 45-4055 | | | | |
| | | 45-4055-27101 | Revenue | 2002 | \$0.01 |
| | | | | 2001 | \$0.01 |
| | | | | 2000 | \$0.02 |
| | | | | 1999 | \$0.01 |
| | | | | 1994 | \$0.03 |
| | | 45-4055-27102 | Interest Revenue | 2002 | \$0.02 |
| | | | | 2001 | \$0.02 |
| | | | | 2000 | \$0.04 |
| | | | | 1999 | \$0.02 |
| | | | | Fund Total: | \$0.18 |
| | 45-4155 | | STRICT | | |
| | | 45-4155-27101 | Revenue | 2019 | \$7,453.05 |
| | | | | 2018 | \$155.93 |
| | | | | 2017 | \$65.74 |
| | | | | 2016 | \$33.79 |
| | | | | 2015 | \$0.48 |
| | | | | 2014 | \$2.02 |
| | | | | 2013 | \$1.35 |
| | | | | 2012 | \$0.85 |
| | | | | 2011 | \$0.12 |
| | | | | 2010 | \$0.12 |
| | | | | 2009 | \$0.20 |
| | | | | 2008 | \$0.19 |
| | | | | 2007 | \$0.28 |
| | | | | 2006 | \$0.28 |
| | | | | 2005 | \$0.10 |
| | | | | 2004 | \$0.11 |
| | | | | 2003 | \$0.11 |
| | | | | 2002 | \$0.11 |
| | | | | 2001 | \$0.12 |
| | | | | 2000 | \$0.26 |
| | | | | 1999 | \$0.06 |
| | | | | 1994 | \$0.03 |
| | | 45-4155-27102 | Interest Revenue | 2018 | \$12.27 |
| | | | | 2017 | \$13.11 |
| | | | | 2016 | \$11.11 |
| | | | | 2015 | \$1.92 |
| | | | | 2014 | \$1.09 |
| | | | | 2013 | \$0.86 |
| | | | | 2012 | \$0.62 |
| | | | | 2011 | \$0.11 |
| | | | | 2010 | \$0.11 |
| | | | | 2009 | \$0.22 |
| | | | | 2008 | \$0.24 |
| | | | | 2007 | \$0.36 |
| | | | | 2006 | \$0.3 |
| | | | | 2005 | \$0.16 |
| | | | | 2004 | \$0.18 |
| | | | | 2003 | \$0.20 |
| | | | | 2002 | \$0.20 |
| | | | | 2001 | \$0.25 |



Run: 11/7/2019 8:51:59 AM

Fund Revenue Distribution For Period

| LANE COUNTY OREGON | From 10-01-2019 To 10-31-2019 | | | | | |
|--------------------------|-------------------------------|----------------------------|-------------------------|-----------------|--------|----------------|
| District | Fund | Account | Description | | Year | Period Revenue |
| | | 45-4155-27102 | Interest Revenue | | 2000 | \$0.54 |
| | | | | | 1999 | \$0.13 |
| | | 45-4155-27103 | Refund Interest Revenue | | 2019 | (\$7.61) |
| | | | | Fund | Total: | \$7,751.74 |
| | 47-4111 | HARRISBURG SCHOOL DISTRICT | | | | |
| | | 47-4111-27101 | Revenue | | 2019 | \$2,774.01 |
| | | 47-4111-27103 | Refund Interest Revenue | | 2019 | (\$0.03) |
| | | | | Fund | Total: | \$2,773.98 |
| | | | | District | Total: | \$10,525.90 |
| | | | | Totals by Year: | 2019 | \$10,219.42 |
| | | | | | 2018 | \$168.20 |
| | | | | | 2017 | \$78.85 |
| | | | | | 2016 | \$44.90 |
| | | | | | 2015 | \$2.40 |
| | | | | | 2014 | \$3.11 |
| | | | | | 2013 | \$2.21 |
| | | | | | 2012 | \$1.47 |
| | | | | | 2011 | \$0.23 |
| | | | | | 2010 | \$0.23 |
| | | | | | 2009 | \$0.42 |
| | | | | | 2008 | \$0.43 |
| | | | | | 2007 | \$0.64 |
| | | | | | 2006 | \$0.65 |
| | | | | | 2005 | \$0.26 |
| | | | | | 2004 | \$0.29 |
| | | | | | | |

2003

2002

2001

2000

1999

1994

\$0.31

\$0.34

\$0.40

\$0.86

\$0.22

\$0.06



Run: 11/7/2019 8:51:59 AM

LANE COUNTY

| District | Fund | Account | Description | Year | Period Revenue |
|----------|---------|-------------------------------|-------------------------|-------------|----------------|
| JUNCTI | ON CITY | SCHOOL DISTRICT 69 | | | |
| | 45-4069 | JUNCTION CITY SCHOOL DISTRICT | 69 | | |
| | | 45-4069-27101 | Revenue | 2019 | \$292,540.28 |
| | | | | 2018 | \$4,707.88 |
| | | | | 2017 | \$2,044.15 |
| | | | | 2016 | \$1,041.69 |
| | | | | 2015 | \$10.74 |
| | | | | 2014 | \$44.67 |
| | | | | 2013 | \$30.07 |
| | | | | 2012 | \$17.57 |
| | | | | 2011 | \$2.64 |
| | | | | 2010 | \$2.51 |
| | | | | 2009 | \$4.52 |
| | | | 2008 | \$4.25 | |
| | | | 2007 | \$5.69 | |
| | | | | 2006 | \$5.43 |
| | | | | 2005 | \$2.11 |
| | | | | 2004 | \$2.08 |
| | | | | 2003 | \$2.76 |
| | | | | 2002 | \$2.68 |
| | | | Interest Revenue | 2001 | \$3.03 |
| | | | | 2000 | \$5.85 |
| | | | | 1999 | \$2.02 |
| | | | | 1994 | \$1.79 |
| | | 45-4069-27102 | | 2018 | \$370.28 |
| | | | | 2017 | \$407.37 |
| | | | | 2016 | \$343.13 |
| | | | | 2015 | \$42.51 |
| | | | | 2014 | \$24.16 |
| | | | | 2013 | \$19.17 |
| | | | | 2012 | \$13.09 |
| | | | | 2011 | \$2.25 |
| | | | | 2010 | \$2.41 |
| | | | | 2009 | \$4.93 |
| | | | | 2008 | \$4.93 |
| | | | | 2007 | \$7.46 |
| | | | | 2006 | \$7.55 |
| | | | | 2005 | \$3.20 |
| | | | | 2004 | \$3.38 |
| | | | | 2003 | \$4.79 |
| | | | | 2002 | \$4.96 |
| | | | | 2001 | \$5.93 |
| | | | | 2000 | \$12.16 |
| | | | | 1999 | \$4.38 |
| | | 45-4069-27103 | Refund Interest Revenue | 2019 | (\$233.70) |
| | | | | Fund Total: | \$301,538.75 |



 District
 Fund
 Account
 Description
 Year
 Period Revenue

 District Total:
 \$301,538.75

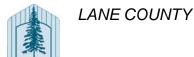
 Totals by Year:
 2019
 \$292,306.58

 2018
 \$5,078.16

| District Total: | \$301,538.75 |
|----------------------|--------------|
| Totals by Year: 2019 | \$292,306.58 |
| 2018 | \$5,078.16 |
| 2017 | \$2,451.52 |
| 2016 | \$1,384.82 |
| 2015 | \$53.25 |
| 2014 | \$68.83 |
| 2013 | \$49.24 |
| 2012 | \$30.66 |
| 2011 | \$4.89 |
| 2010 | \$4.92 |
| 2009 | \$9.45 |
| 2008 | \$9.18 |
| 2007 | \$13.15 |
| 2006 | \$12.98 |
| 2005 | \$5.31 |
| 2004 | \$5.46 |
| 2003 | \$7.55 |
| 2002 | \$7.64 |
| 2001 | \$8.96 |
| 2000 | \$18.01 |
| 1999 | \$6.40 |
| 1994 | \$1.79 |



| District | Fund | Account | Description | Year | Period Revenue |
|----------|---------|------------------------|-------------------------|-------------|-----------------------|
| LANE C | OMMUNI | TY COLLEGE | | | |
| | 48-4180 | LANE COMMUNITY COLLEGE | | | |
| | | 48-4180-27101 | Revenue | 2019 | \$1,145,489.03 |
| | | | | 2018 | \$18,669.88 |
| | | | | 2017 | \$8,134.65 |
| | | | | 2016 | \$4,118.60 |
| | | | | 2015 | \$56.13 |
| | | | | 2014 | \$245.69 |
| | | | | 2013 | \$170.48 |
| | | | 2012 | \$100.16 | |
| | | | 2011 | \$15.28 | |
| | | | 2010 | \$14.15 | |
| | | | 2009 | \$25.53 | |
| | | | 2008 | \$23.95 | |
| | | | | 2007 | \$31.61 |
| | | | | 2006 | \$30.80 |
| | | | | 2005 | \$12.49 |
| | | | | 2004 | \$12.43 |
| | | | | 2003 | \$12.05 |
| | | | | 2002 | \$12.03 |
| | | | | 2001 | \$13.24 |
| | | | | 2000 | \$25.26 |
| | | | | 1999 | \$8.83 |
| | | | | 1994 | \$5.65 |
| | | 48-4180-27102 | Interest Revenue | 2018 | \$1,468.43 |
| | | | | 2017 | \$1,621.03 |
| | | | | 2016 | \$1,356.72 |
| | | | | 2015 | \$222.39 |
| | | | | 2014 | \$132.91 |
| | | | | 2013 | \$108.74 |
| | | | | 2012 | \$74.52 |
| | | | | 2011 | \$13.02 |
| | | | | 2010 | \$13.62 |
| | | | | 2009 | \$27.83 |
| | | | | 2008 | \$27.58 |
| | | | | 2007 | \$41.48 |
| | | | | 2006 | \$42.85 |
| | | | | 2005 | \$18.95 |
| | | | | 2004 | \$20.23 |
| | | | | 2003 | \$20.97 |
| | | | | 2002 | \$22.28 |
| | | | | 2001 | \$25.98 |
| | | | | 2000 | \$52.43 |
| | | 49 4490 27402 | Refund Interest Revenue | 1999 | \$19.15 (\$024.61) |
| | | 48-4180-27103 | Keruna interest Kevenue | 2019 | (\$924.61) |
| | | | | Fund Total: | \$1,181,634.42 |



District Fund Account Description Year **Period Revenue District Total:** \$1,181,634.42 \$1,144,564.42 2019 Totals by Year: 2018 \$20,138.31 2017 \$9,755.68 2016 \$5,475.32 2015 \$278.52 2014 \$378.60 2013 \$279.22 2012 \$174.68 2011 \$28.30 2010 \$27.77 2009 \$53.36 2008 \$51.53 2007 \$73.09 2006 \$73.65 2005 \$31.44 2004 \$32.66 2003 \$33.02 2002 \$34.31 2001 \$39.22

2000

1999

1994


\$77.69

\$27.98

\$5.65



| District | Fund | Account | Description | Year | Period Revenue |
|----------|---------|--------------------------------|-------------------------|-------------|----------------|
| LANE E | DUCATIO | N SERVICE DISTRICT | | | |
| | 05-0000 | LANE EDUCATION SERVICE DISTRIC | СТ | | |
| | | 05-0000-27101 | Revenue | 2019 | \$301,935.05 |
| | | | | 2018 | \$4,897.13 |
| | | | | 2017 | \$2,129.67 |
| | | | | 2016 | \$1,083.19 |
| | | | | 2015 | \$15.16 |
| | | | | 2014 | \$63.07 |
| | | | | 2013 | \$43.46 |
| | | | | 2012 | \$25.56 |
| | | | 2011 | \$3.85 | |
| | | | 2010 | \$3.64 | |
| | | | 2009 | \$6.62 | |
| | | | 2008 | \$6.11 | |
| | | | | 2007 | \$8.46 |
| | | | | 2006 | \$8.05 |
| | | | | 2005 | \$3.14 |
| | | | | 2004 | \$3.11 |
| | | | | 2003 | \$3.04 |
| | | | | 2002 | \$3.02 |
| | | | | 2001 | \$3.42 |
| | | | | 2000 | \$6.43 |
| | | | | 1999 | \$2.21 |
| | | | | 1994 | \$2.02 |
| | | 05-0000-27102 | Interest Revenue | 2018 | \$385.18 |
| | | | | 2017 | \$424.40 |
| | | | | 2016 | \$356.83 |
| | | | | 2015 | \$60.04 |
| | | | | 2014 | \$34.10 |
| | | | | 2013 | \$27.73 |
| | | | | 2012 | \$19.02 |
| | | | | 2011 | \$3.27 |
| | | | | 2010 | \$3.51 |
| | | | | 2009 | \$7.23 |
| | | | | 2008 | \$7.25 |
| | | | | 2007 | \$11.11 |
| | | | | 2006 | \$11.20 |
| | | | | 2005 | \$4.78 |
| | | | | 2004 | \$5.07 |
| | | | | 2003 | \$5.29 |
| | | | | 2002 | \$5.58 |
| | | | | 2001 | \$6.70 |
| | | | | 2000 | \$13.32 |
| | | 05 0000 07400 | Defined Interest Decree | 1999 | \$4.79 |
| | | 05-0000-27103 | Refund Interest Revenue | 2019 | (\$243.00) |
| | | | | Fund Total: | \$311,408.81 |



District Fund Account Description Year Period Revenue

| Distric | t Total: | \$311,408.81 |
|-----------------|----------|--------------|
| Totals by Year: | 2019 | \$301,692.05 |
| | 2018 | \$5,282.31 |
| | 2017 | \$2,554.07 |
| | 2016 | \$1,440.02 |
| | 2015 | \$75.20 |
| | 2014 | \$97.17 |
| | 2013 | \$71.19 |
| | 2012 | \$44.58 |
| | 2011 | \$7.12 |
| | 2010 | \$7.15 |
| | 2009 | \$13.85 |
| | 2008 | \$13.36 |
| | 2007 | \$19.57 |
| | 2006 | \$19.25 |
| | 2005 | \$7.92 |
| | 2004 | \$8.18 |
| | 2003 | \$8.33 |
| | 2002 | \$8.60 |
| | 2001 | \$10.12 |
| | 2000 | \$19.75 |
| | 1999 | \$7.00 |
| | 1994 | \$2.02 |



| District Fund | I Account | Description | Year | Period Revenue |
|---------------|---------------------------|-------------------------|-------------|----------------|
| LINCOLN COU | INTY SCHOOL DISTRICT 143 | | | |
| 45-41 | 143 LINCOLN COUNTY SCHOOL | DL DISTRICT | | |
| | 45-4143-27101 | Revenue | 2019 | \$9,914.52 |
| | | | 2018 | \$166.04 |
| | | | 2017 | \$72.36 |
| | | | 2016 | \$37.09 |
| | | | 2015 | \$0.54 |
| | | | 2014 | \$2.18 |
| | | | 2013 | \$1.49 |
| | | | 2012 | \$0.88 |
| | | | 2011 | \$0.14 |
| | | | 2010 | \$0.13 |
| | | | 2009 | \$0.24 |
| | | | 2008 | \$0.21 |
| | | | 2007 | \$0.29 |
| | | | 2006 | \$0.28 |
| | | | 2005 | \$0.11 |
| | | | 2004 | \$0.10 |
| | | | 2003 | \$0.09 |
| | | | 2002 | \$0.10 |
| | | | 2001 | \$0.11 |
| | | | 2000 | \$0.21 |
| | | | 1999 | \$0.07 |
| | | | 1994 | \$0.06 |
| | 45-4143-27102 | Interest Revenue | 2018 | \$13.09 |
| | | | 2017 | \$14.44 |
| | | | 2016 | \$12.26 |
| | | | 2015 | \$2.09 |
| | | | 2014 | \$1.17 |
| | | | 2013 | \$0.98 |
| | | | 2012 | \$0.67 |
| | | | 2011 | \$0.12 |
| | | | 2010 | \$0.13 |
| | | | 2009 | \$0.27 |
| | | | 2008 | \$0.26 |
| | | | 2007 | \$0.38 |
| | | | 2006 | \$0.40 |
| | | | 2005 | \$0.17 |
| | | | 2004 | \$0.16 |
| | | | 2003 | \$0.17 |
| | | | 2002 | \$0.18 |
| | | | 2001 | \$0.23 |
| | | | 2000 | \$0.43 |
| | 45 4440 07400 | D (11) 1D | 1999 | \$0.16 |
| | 45-4143-27103 | Refund Interest Revenue | 2019 | (\$8.32) |
| 45 44 | ICE LINCOLNI COUNTY COUR | NI DISTRICT ACE | Fund Total: | \$10,236.68 |
| 45-41 | | | 222 | * |
| | 45-4165-27101 | Revenue | 2004 | \$0.01 |
| | | | 2003 | \$0.01 |
| | | | 2002 | \$0.01 |
| | | | 2001 | \$0.01 |
| | | | 2000 | \$0.03 |
| | | | 1999 | \$0.01 |



Run: 11/7/2019 8:51:59 AM

Fund Revenue Distribution For Period From 10-01-2019 To 10-31-2019

| District Fund | Account | Description | Year | Period Revenue |
|---------------|---------------|------------------|----------------------|----------------|
| | 45-4165-27101 | Revenue | 1994 | \$0.01 |
| | 45-4165-27102 | Interest Revenue | 2004 | \$0.02 |
| | | | 2003 | \$0.02 |
| | | | 2002 | \$0.02 |
| | | | 2001 | \$0.0 |
| | | | 2000 | \$0.0 |
| | | | 1999 | \$0.0 |
| | | | Fund Total: | \$0.2 |
| | | | District Total: | \$10,236.92 |
| | | | Totals by Year: 2019 | \$9,906.2 |
| | | | 2018 | \$179.1 |
| | | | 2017 | \$86.8 |
| | | | 2016 | \$49.3 |
| | | | 2015 | \$2.6 |
| | | | 2014 | \$3.3 |
| | | | 2013 | \$2.4 |
| | | | 2012 | \$1.5 |
| | | | 2011 | \$0.2 |
| | | | 2010 | \$0.2 |
| | | | 2009 | \$0.5 |
| | | | 2008 | \$0.4 |
| | | | 2007 | \$0.6 |
| | | | 2006 | \$0.6 |
| | | | 2005 | \$0.2 |
| | | | 2004 | \$0.2 |
| | | | 2003 | \$0.2 |
| | | | 2002 | \$0.3 |
| | | | 2001 | \$0.3 |
| | | | 2000 | \$0.7 |
| | | | 1999 | \$0.2 |

1994

\$0.07



| District | Fund | Account | Description | Year | Period Revenue |
|----------|---------|-------------------------|-------------------------|--------------|--------------------|
| LINN-BE | NTON-LI | NCOLN ESD | | | |
| | 45-4170 | LINN-BENTON-LINCOLN ESD | | | |
| | | 45-4170-27101 | Revenue | 2019 | \$1,213.79 |
| | | | | 2018 | \$19.88 |
| | | | | 2017 | \$8.74 |
| | | | | 2016 | \$4.43 |
| | | | | 2015 | \$0.06 |
| | | | | 2014 | \$0.25 |
| | | | | 2013 | \$0.18 |
| | | | | 2012 | \$0.10 |
| | | | | 2011 | \$0.01 |
| | | | | 2010 | \$0.02 |
| | | | | 2009 | \$0.02 |
| | | | | 2008 | \$0.02 |
| | | | | 2007 | \$0.03 |
| | | | | 2006 | \$0.03 |
| | | | | 2005 | \$0.01 |
| | | | | 2004 | \$0.01 |
| | | | | 2003 | \$0.01 |
| | | | | 2002 | \$0.01 |
| | | | | 2001 | \$0.01 |
| | | | | 2000 | \$0.03 |
| | | | | 1999 | \$0.01 |
| | | | | 1994 | \$0.01 |
| | | 45-4170-27102 | Interest Revenue | 2018 | \$1.55 |
| | | | | 2017 | \$1.73 |
| | | | | 2016 | \$1.49 |
| | | | | 2015 | \$0.25 |
| | | | | 2014 | \$0.15 |
| | | | | 2013 | \$0.11 |
| | | | | 2012 | \$0.08 |
| | | | | 2011 | \$0.01 |
| | | | | 2010 | \$0.02 |
| | | | | 2009 | \$0.03 |
| | | | | 2008 | \$0.03 |
| | | | | 2007 | \$0.05 |
| | | | | 2006 | \$0.05 |
| | | | | 2005 | \$0.02 |
| | | | | 2004 | \$0.02 |
| | | | | 2003 | \$0.02 |
| | | | | 2002 | \$0.02 |
| | | | | 2001 | \$0.03 |
| | | | | 2000 | \$0.05 |
| | | 45-4170-27103 | Refund Interest Revenue | 1999 2019 | \$0.02 (\$1.00) |
| | | | | Fund Total: | \$1,252.39 |



Run: 11/7/2019 8:51:59 AM

LANE COUNTY

Fund Revenue Distribution For Period From 10-01-2019 To 10-31-2019

District Fund Account Description Year **Period Revenue District Total:** \$1,252.39 \$1,212.79 2019 Totals by Year: 2018 \$21.43 2017 \$10.47 2016 \$5.92 2015 \$0.31 2014 \$0.40 2013 \$0.29 2012 \$0.18 2011 \$0.02 2010 \$0.04 2009 \$0.05 2008 \$0.05 2007 \$0.08 2006 \$0.08 2005 \$0.03 2004 \$0.03 2003 \$0.03 2002 \$0.03 2001 \$0.04

2000

1999

1994

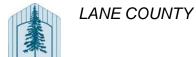
\$0.08

\$0.03

\$0.01



| District | Fund | Account | Description | Year | Period Revenue |
|----------|---------|---------------------------|-------------------------|-------------|----------------|
| LOWELI | L SCHOO | L DISTRICT 71 | | | |
| | 45-4071 | LOWELL SCHOOL DISTRICT 71 | | | |
| | | 45-4071-27101 | Revenue | 2019 | \$59,507.89 |
| | | | | 2018 | \$957.33 |
| | | | | 2017 | \$343.72 |
| | | | | 2016 | \$165.83 |
| | | | | 2015 | \$2.27 |
| | | | | 2014 | \$9.31 |
| | | | | 2013 | \$6.39 |
| | | | | 2012 | \$3.99 |
| | | | | 2011 | \$0.59 |
| | | | | 2010 | \$0.55 |
| | | | | 2009 | \$1.02 |
| | | | | 2008 | \$0.95 |
| | | | | 2007 | \$1.31 |
| | | | | 2006 | \$1.24 |
| | | | | 2005 | \$0.47 |
| | | | | 2004 | \$0.51 |
| | | | | 2003 | \$0.49 |
| | | | | 2002 | \$0.51 |
| | | | | 2001 | \$0.58 |
| | | | | 2000 | \$1.12 |
| | | | | 1999 | \$0.35 |
| | | | | 1994 | \$0.29 |
| | | 45-4071-27102 | Interest Revenue | 2018 | \$75.31 |
| | | | | 2017 | \$68.49 |
| | | | | 2016 | \$54.61 |
| | | | | 2015 | \$9.07 |
| | | | | 2014 | \$5.03 |
| | | | | 2013 | \$4.08 |
| | | | | 2012 | \$2.98 |
| | | | | 2011 | \$0.50 |
| | | | | 2010 | \$0.53 |
| | | | | 2009 | \$1.11 |
| | | | | 2008 | \$1.12 |
| | | | | 2007 | \$1.73 |
| | | | | 2006 | \$1.74 |
| | | | | 2005 | \$0.72 |
| | | | | 2004 | \$0.84 |
| | | | | 2003 | \$0.87 |
| | | | | 2002 | \$0.95 |
| | | | | 2001 | \$1.14 |
| | | | | 2000 | \$2.31 |
| | | 45 4074 07400 | Defined Interest Decree | 1999 | \$0.77 |
| | | 45-4071-27103 | Refund Interest Revenue | 2019 | (\$39.43) |
| | | | | Fund Total: | \$61,201.18 |



 District
 Fund
 Account
 Description
 Year
 Period Revenue

 District Total:
 \$61,201.18

 Totals by Year:
 2019
 \$59,468.46

 2018
 \$1,032.64

| District Total: | \$61,201.18 |
|----------------------|-------------|
| Totals by Year: 2019 | \$59,468.46 |
| 2018 | \$1,032.64 |
| 2017 | \$412.21 |
| 2016 | \$220.44 |
| 2015 | \$11.34 |
| 2014 | \$14.34 |
| 2013 | \$10.47 |
| 2012 | \$6.97 |
| 2011 | \$1.09 |
| 2010 | \$1.08 |
| 2009 | \$2.13 |
| 2008 | \$2.07 |
| 2007 | \$3.04 |
| 2006 | \$2.98 |
| 2005 | \$1.19 |
| 2004 | \$1.35 |
| 2003 | \$1.36 |
| 2002 | \$1.46 |
| 2001 | \$1.72 |
| 2000 | \$3.43 |
| 1999 | \$1.12 |
| 1994 | \$0.29 |



| District | Fund | Account | Description | Year | Period Revenue |
|----------|---------|-----------------------------|-------------------------|-------------|----------------|
| MAPLET | TON SCH | OOL DISTRICT 32 | | | |
| | 45-4032 | MAPLETON SCHOOL DISTRICT 32 | | | |
| | | 45-4032-27101 | Revenue | 2019 | \$35,556.33 |
| | | | | 2018 | \$572.57 |
| | | | | 2017 | \$251.20 |
| | | | | 2016 | \$127.69 |
| | | | | 2015 | \$1.40 |
| | | | | 2014 | \$5.68 |
| | | | | 2013 | \$4.02 |
| | | | | 2012 | \$2.45 |
| | | | | 2011 | \$0.37 |
| | | | | 2010 | \$0.36 |
| | | | | 2009 | \$0.66 |
| | | | | 2008 | \$0.63 |
| | | | | 2007 | \$0.86 |
| | | | | 2006 | \$0.82 |
| | | | | 2005 | \$0.33 |
| | | | | 2004 | \$0.32 |
| | | | | 2003 | \$0.31 |
| | | | | 2002 | \$0.32 |
| | | | | 2001 | \$0.37 |
| | | | | 2000 | \$0.73 |
| | | | | 1999 | \$0.23 |
| | | | | 1994 | \$0.27 |
| | | 45-4032-27102 | Interest Revenue | 2018 | \$45.05 |
| | | | | 2017 | \$50.07 |
| | | | | 2016 | \$42.07 |
| | | | | 2015 | \$5.54 |
| | | | | 2014 | \$3.07 |
| | | | | 2013 | \$2.57 |
| | | | | 2012 | \$1.82 |
| | | | | 2011 | \$0.32 |
| | | | | 2010 | \$0.35 |
| | | | | 2009 | \$0.72 |
| | | | | 2008 | \$0.75 |
| | | | | 2007 | \$1.13 |
| | | | | 2006 | \$1.14 |
| | | | | 2005 | \$0.49 |
| | | | | 2004 | \$0.52 |
| | | | | 2003 | \$0.54 |
| | | | | 2002 | \$0.59 |
| | | | | 2001 | \$0.73 |
| | | | | 2000 | \$1.52 |
| | | | | 1999 | \$0.51 |
| | | 45-4032-27103 | Refund Interest Revenue | 2019 | (\$28.61) |
| | | | | Fund Total: | \$36,658.81 |



Fund Revenue Distribution For Period From 10-01-2019 To 10-31-2019

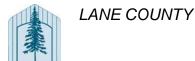
District Fund Account Description Year Period Revenue

District Total: \$36,658.81

| District Total: | \$36,658.81 |
|----------------------|-------------|
| Totals by Year: 2019 | \$35,527.72 |
| 2018 | \$617.62 |
| 2017 | \$301.27 |
| 2016 | \$169.76 |
| 2015 | \$6.94 |
| 2014 | \$8.75 |
| 2013 | \$6.59 |
| 2012 | \$4.27 |
| 2011 | \$0.69 |
| 2010 | \$0.71 |
| 2009 | \$1.38 |
| 2008 | \$1.38 |
| 2007 | \$1.99 |
| 2006 | \$1.96 |
| 2005 | \$0.82 |
| 2004 | \$0.84 |
| 2003 | \$0.85 |
| 2002 | \$0.91 |
| 2001 | \$1.10 |
| 2000 | \$2.25 |
| 1999 | \$0.74 |
| 1994 | \$0.27 |



| District | Fund | Account | Description | Year | Period Revenue |
|----------|---------|-----------------------------|-----------------------------|--------------|---------------------|
| MARCO | LA SCHO | OL DISTRICT 79J | | | |
| | 45-4079 | MARCOLA SCHOOL DISTRICT 79J | | | |
| | | 45-4079-27101 | Revenue | 2019 | \$52,514.04 |
| | | | | 2018 | \$846.79 |
| | | | | 2017 | \$366.62 |
| | | | | 2016 | \$187.97 |
| | | | | 2015 | \$2.61 |
| | | | | 2014 | \$7.41 |
| | | | | 2013 | \$5.06 |
| | | | | 2012 | \$3.01 |
| | | | | 2011 | \$0.45 |
| | | | | 2010 | \$0.42 |
| | | | | 2009 | \$0.75 |
| | | | | 2008 | \$0.70 |
| | | | | 2007 | \$0.96 |
| | | | | 2006 | \$0.93 |
| | | | | 2005 | \$0.36 |
| | | | | 2004 | \$0.36 |
| | | | | 2003 | \$0.35 |
| | | | | 2002 | \$0.38 |
| | | | | 2001 | \$0.51 |
| | | | | 2000 | \$1.01 |
| | | | | 1999 | \$0.35 |
| | | | | 1994 | \$0.21 |
| | | 45-4079-27102 | Interest Revenue | 2018 | \$66.58 |
| | | | | 2017 | \$73.05 |
| | | | | 2016 | \$61.91 |
| | | | | 2015 | \$10.36 |
| | | | | 2014 | \$4.02 |
| | | | | 2013 | \$3.23 |
| | | | | 2012 | \$2.25 |
| | | | | 2011 | \$0.38 |
| | | | | 2010 | \$0.41 |
| | | | | 2009 | \$0.80 |
| | | | | 2008 | \$0.82 |
| | | | | 2007 | \$1.27 |
| | | | | 2006 | \$1.30 |
| | | | | 2005 | \$0.55 |
| | | | | 2004 | \$0.58 |
| | | | | 2003 | \$0.62 |
| | | | | 2002 | \$0.70 |
| | | | | 2001 | \$1.02 |
| | | | | 2000 | \$2.10 |
| | | 45-4079-27103 | Refund Interest Revenue | 1999 2019 | \$0.77 (\$42.14) |
| | | 75-701 5-21 105 | Meiging Illiciest Mevelline | | |
| | | | | Fund Total: | \$54,131.83 |



District Fund Account Description Year **Period Revenue District Total:** \$54,131.83 2019 \$52,471.90 Totals by Year: 2018 \$913.37 2017 \$439.67 2016 \$249.88 2015 \$12.97 2014 \$11.43 2013 \$8.29 2012 \$5.26 2011 \$0.83 2010 \$0.83 2009 \$1.55 2008 \$1.52 2007 \$2.23

2006

2005

2004

2003

2002

2001

2000

1999

1994

\$2.23

\$0.91

\$0.94

\$0.97

\$1.08

\$1.53


\$3.11

\$1.12

\$0.21



| District | Fund | Account | Description | Year | Period Revenue |
|----------|----------|-----------------------------|-------------------------|-------------|---------------------|
| MCKEN | ZIE SCHO | OOL DISTRICT 68 | | | |
| | 45-4068 | MCKENZIE SCHOOL DISTRICT 68 | | | |
| | | 45-4068-27101 | Revenue | 2019 | \$74,759.82 |
| | | | | 2018 | \$1,223.14 |
| | | | | 2017 | \$532.22 |
| | | | | 2016 | \$391.26 |
| | | | | 2015 | \$5.47 |
| | | | | 2014 | \$23.02 |
| | | | | 2013 | \$16.15 |
| | | | | 2012 | \$9.63 |
| | | | | 2011 | \$1.41 |
| | | | | 2010 | \$1.33 |
| | | | | 2009 | \$2.37 |
| | | | | 2008 | \$2.21 |
| | | | | 2007 | \$3.12 |
| | | | | 2006 | \$2.94 |
| | | | | 2005 | \$1.16 |
| | | | | 2004 | \$1.16 |
| | | | | 2003 | \$1.10 |
| | | | | 2002 | \$1.18 |
| | | | | 2001 | \$1.33 |
| | | | | 2000 | \$2.58 |
| | | | | 1999 | \$0.85 |
| | | | | 1994 | \$0.55 |
| | | 45-4068-27102 | Interest Revenue | 2018 | \$96.22 |
| | | | | 2017 | \$106.06 |
| | | | | 2016 | \$128.88 |
| | | | | 2015 | \$21.70 |
| | | | | 2014 | \$12.45 |
| | | | | 2013 | \$10.32 |
| | | | | 2012 | \$7.16 |
| | | | | 2011 | \$1.19 |
| | | | | 2010 | \$1.28 |
| | | | | 2009 | \$2.58 |
| | | | | 2008 | \$2.66 |
| | | | | 2007 | \$4.09 |
| | | | | 2006 | \$4.09 |
| | | | | 2005 | \$1.76 |
| | | | | 2004 | \$1.89 |
| | | | | 2003 | \$1.91 |
| | | | | 2002 | \$2.18 |
| | | | | 2001 | \$2.62 |
| | | | | 2000 | \$5.35 |
| | | 45 4069 27402 | Potund Internet Poyense | 1999 | \$1.85 (\$91.39) |
| | | 45-4068-27103 | Refund Interest Revenue | 2019 | (\$81.38) |
| | | | | Fund Total: | \$77,318.86 |



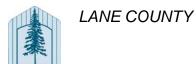
District Fund Account Description Year Period Revenue

District Total: \$77,318.86

| Distric | t Total: | \$77,318.86 |
|-----------------|----------|-------------|
| Totals by Year: | 2019 | \$74,678.44 |
| | 2018 | \$1,319.36 |
| | 2017 | \$638.28 |
| | 2016 | \$520.14 |
| | 2015 | \$27.17 |
| | 2014 | \$35.47 |
| | 2013 | \$26.47 |
| | 2012 | \$16.79 |
| | 2011 | \$2.60 |
| | 2010 | \$2.61 |
| | 2009 | \$4.95 |
| | 2008 | \$4.87 |
| | 2007 | \$7.21 |
| | 2006 | \$7.03 |
| | 2005 | \$2.92 |
| | 2004 | \$3.05 |
| | 2003 | \$3.01 |
| | 2002 | \$3.36 |
| | 2001 | \$3.95 |
| | 2000 | \$7.93 |
| | 1999 | \$2.70 |
| | 1994 | \$0.55 |



| District | Fund | Account | Description | Year | Period Revenue |
|----------|---------|---------------------------|------------------------------|--------------|--------------------|
| MONRO | E SCHOO | DL DISTRICT 1J | | | |
| | 45-4102 | MONROE SCHOOL DISTRICT 1J | | | |
| | | 45-4102-27101 | Revenue | 2019 | \$3,205.31 |
| | | | | 2018 | \$64.29 |
| | | | | 2017 | \$17.94 |
| | | | | 2016 | \$9.27 |
| | | | | 2015 | \$0.13 |
| | | | | 2014 | \$0.56 |
| | | | | 2013 | \$0.39 |
| | | | | 2012 | \$0.22 |
| | | | | 2011 | \$0.03 |
| | | | | 2010 | \$0.03 |
| | | | | 2009 | \$0.05 |
| | | | | 2008 | \$0.05 |
| | | | | 2007 | \$0.07 |
| | | | | 2006 | \$0.07 |
| | | | | 2005 | \$0.03 |
| | | | | 2004 | \$0.03 |
| | | | | 2003 | \$0.03 |
| | | | | 2002 | \$0.04 |
| | | | | 2001 | \$0.04 |
| | | | | 2000 | \$0.07 |
| | | | | 1999 | \$0.03 |
| | | | | 1994 | \$0.02 |
| | | 45-4102-27102 | Interest Revenue | 2018 | \$5.07 |
| | | | | 2017 | \$3.57 |
| | | | | 2016 | \$3.07 |
| | | | | 2015 | \$0.51 |
| | | | | 2014 | \$0.29 |
| | | | | 2013 | \$0.24 |
| | | | | 2012 | \$0.16 |
| | | | | 2011 | \$0.02 |
| | | | | 2010 | \$0.03 |
| | | | | 2009 | \$0.06 |
| | | | | 2008 | \$0.05 |
| | | | | 2007 | \$0.10 |
| | | | | 2006 | \$0.10 |
| | | | | 2005 | \$0.04 |
| | | | | 2004 | \$0.05 |
| | | | | 2003 | \$0.06 |
| | | | | 2002 | \$0.08 \$0.07 |
| | | | | 2001 | \$0.07 |
| | | | | 2000 | \$0.15 |
| | | 45-4102-27103 | Refund Interest Revenue | 1999 2019 | \$0.07 (\$2.32) |
| | | .5 | . to said into out to volido | | - |
| | | | | Fund Total: | \$3,310.17 |



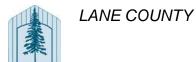
District Fund Account Description Year Period Revenue

District Total: \$3,310.17

| District | t Total: | \$3,310.17 |
|-----------------|----------|------------|
| Totals by Year: | 2019 | \$3,202.99 |
| | 2018 | \$69.36 |
| | 2017 | \$21.51 |
| | 2016 | \$12.34 |
| | 2015 | \$0.64 |
| | 2014 | \$0.85 |
| | 2013 | \$0.63 |
| | 2012 | \$0.38 |
| | 2011 | \$0.05 |
| | 2010 | \$0.06 |
| | 2009 | \$0.11 |
| | 2008 | \$0.10 |
| | 2007 | \$0.17 |
| | 2006 | \$0.17 |
| | 2005 | \$0.07 |
| | 2004 | \$0.08 |
| | 2003 | \$0.09 |
| | 2002 | \$0.12 |
| | 2001 | \$0.11 |
| | 2000 | \$0.22 |
| | 1999 | \$0.10 |
| | 1994 | \$0.02 |



| District | Fund | Account | Description | Year | Period Revenue |
|----------|---------|-----------------------------|-------------------------|-------------|----------------|
| OAKRID | GE SCHO | OOL DISTRICT 76 | | | |
| | 45-4076 | OAKRIDGE SCHOOL DISTRICT 76 | | | |
| | | 45-4076-27101 | Revenue | 2019 | \$65,895.10 |
| | | | | 2018 | \$1,038.55 |
| | | | | 2017 | \$459.94 |
| | | | | 2016 | \$237.74 |
| | | | | 2015 | \$3.27 |
| | | | | 2014 | \$13.34 |
| | | | | 2013 | \$9.45 |
| | | | | 2012 | \$5.69 |
| | | | | 2011 | \$0.80 |
| | | | | 2010 | \$0.75 |
| | | | | 2009 | \$1.60 |
| | | | | 2008 | \$1.52 |
| | | | | 2007 | \$1.99 |
| | | | | 2006 | \$1.89 |
| | | | | 2005 | \$0.71 |
| | | | | 2004 | \$0.75 |
| | | | | 2003 | \$0.73 |
| | | | | 2002 | \$0.76 |
| | | | | 2001 | \$0.87 |
| | | | | 2000 | \$1.64 |
| | | | | 1999 | \$0.59 |
| | | | | 1994 | \$0.44 |
| | | 45-4076-27102 | Interest Revenue | 2018 | \$81.69 |
| | | | | 2017 | \$91.64 |
| | | | | 2016 | \$78.29 |
| | | | | 2015 | \$12.95 |
| | | | | 2014 | \$7.22 |
| | | | 2013 | \$6.03 | |
| | | | 2012 | \$4.23 | |
| | | | | 2011 | \$0.68 |
| | | | | 2010 | \$0.72 |
| | | | 2009 | \$1.73 | |
| | | | 2008 | \$1.76 | |
| | | | 2007 | \$2.60 | |
| | | | 2006 | \$2.63 | |
| | | | 2005 | \$1.08 | |
| | | | 2004 | \$1.22 | |
| | | | 2003 | \$1.27 | |
| | | | | 2002 | \$1.41 |
| | | | | 2001 | \$1.71 |
| | | | | 2000 | \$3.40 |
| | | 45 4070 07400 | Defend let me et D | 1999 | \$1.27 |
| | | 45-4076-27103 | Refund Interest Revenue | 2019 | (\$52.96) |
| | | | | Fund Total: | \$67,928.69 |




District Fund Account Description Year Period Revenue

District Total: \$67,928.69

| | - | |
|-----------------|----------|-------------|
| Distric | t Total: | \$67,928.69 |
| Totals by Year: | 2019 | \$65,842.14 |
| | 2018 | \$1,120.24 |
| | 2017 | \$551.58 |
| | 2016 | \$316.03 |
| | 2015 | \$16.22 |
| | 2014 | \$20.56 |
| | 2013 | \$15.48 |
| | 2012 | \$9.92 |
| | 2011 | \$1.48 |
| | 2010 | \$1.47 |
| | 2009 | \$3.33 |
| | 2008 | \$3.28 |
| | 2007 | \$4.59 |
| | 2006 | \$4.52 |
| | 2005 | \$1.79 |
| | 2004 | \$1.97 |
| | 2003 | \$2.00 |
| | 2002 | \$2.17 |
| | 2001 | \$2.58 |
| | 2000 | \$5.04 |
| | 1999 | \$1.86 |
| | 1994 | \$0.44 |



| District | Fund | Account | Description | Year | Period Revenue |
|----------|---------|-------------------------------|-------------------------|-------------|----------------|
| PLEASA | NT HILL | SCHOOL DISTRICT 1 | | | |
| | 45-4001 | PLEASANT HILL SCHOOL DISTRICT | | | |
| | | 45-4001-27101 | Revenue | 2019 | \$171,281.23 |
| | | | | 2018 | \$2,923.48 |
| | | | | 2017 | \$1,250.84 |
| | | | | 2016 | \$632.98 |
| | | | | 2015 | \$8.71 |
| | | | | 2014 | \$35.11 |
| | | | | 2013 | \$24.11 |
| | | | | 2012 | \$14.11 |
| | | | | 2011 | \$2.14 |
| | | | | 2010 | \$2.11 |
| | | | | 2009 | \$3.99 |
| | | | | 2008 | \$3.65 |
| | | | | 2007 | \$5.07 |
| | | | | 2006 | \$5.10 |
| | | | | 2005 | \$2.02 |
| | | | | 2004 | \$1.95 |
| | | | | 2003 | \$1.79 |
| | | | | 2002 | \$1.78 |
| | | | | 2001 | \$2.08 |
| | | | | 2000 | \$4.00 |
| | | | | 1999 | \$1.33 |
| | | | | 1994 | \$0.93 |
| | | 45-4001-27102 | Interest Revenue | 2018 | \$229.91 |
| | | | | 2017 | \$249.27 |
| | | | | 2016 | \$208.47 |
| | | | | 2015 | \$34.56 |
| | | | | 2014 | \$19.01 |
| | | | | 2013 | \$15.39 |
| | | | | 2012 | \$10.49 |
| | | | | 2011 | \$1.81 |
| | | | | 2010 | \$2.03 |
| | | | | 2009 | \$4.36 |
| | | | | 2008 | \$4.32 |
| | | | | 2007 | \$6.64 |
| | | | | 2006 | \$7.10 |
| | | | | 2005 | \$3.07 |
| | | | | 2004 | \$3.17 |
| | | | | 2003 | \$3.11 |
| | | | | 2002 | \$3.29 |
| | | | | 2001 | \$4.09 |
| | | | | 2000 | \$8.31 |
| | | 4F 4004 27402 | Defund Interest Dever | 1999 | \$2.88 |
| | | 45-4001-27103 | Refund Interest Revenue | 2019 | (\$142.57) |
| | | | | Fund Total: | \$176,887.22 |



 District
 Fund
 Account
 Description
 Year
 Period Revenue

 District Total:
 \$176,887.22

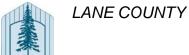
 Totals by Year:
 2019 2018 \$171,138.66

 2018 \$3.153.39

| District Total: | \$176,887.22 |
|----------------------|--------------|
| Totals by Year: 2019 | \$171,138.66 |
| 2018 | \$3,153.39 |
| 2017 | \$1,500.11 |
| 2016 | \$841.45 |
| 2015 | \$43.27 |
| 2014 | \$54.12 |
| 2013 | \$39.50 |
| 2012 | \$24.60 |
| 2011 | \$3.95 |
| 2010 | \$4.14 |
| 2009 | \$8.35 |
| 2008 | \$7.97 |
| 2007 | \$11.71 |
| 2006 | \$12.20 |
| 2005 | \$5.09 |
| 2004 | \$5.12 |
| 2003 | \$4.90 |
| 2002 | \$5.07 |
| 2001 | \$6.17 |
| 2000 | \$12.31 |
| 1999 | \$4.21 |
| 1994 | \$0.93 |



| District | Fund | Account | Description | Year | Period Revenue |
|----------|---------|-----------------------------|-------------------------|-------------|----------------|
| SIUSLA | w schoo | OL DISTRICT 97J | | | |
| | 45-4097 | SIUSLAW SCHOOL DISTRICT 97J | | | |
| | | 45-4097-27101 | Revenue | 2019 | \$355,126.66 |
| | | | | 2018 | \$6,812.16 |
| | | | | 2017 | \$3,002.50 |
| | | | | 2016 | \$1,529.13 |
| | | | | 2015 | \$21.24 |
| | | | | 2014 | \$89.51 |
| | | | | 2013 | \$62.81 |
| | | | | 2012 | \$37.15 |
| | | | | 2011 | \$5.67 |
| | | | | 2010 | \$5.66 |
| | | | | 2009 | \$10.05 |
| | | | | 2008 | \$8.32 |
| | | | | 2007 | \$11.27 |
| | | | | 2006 | \$10.85 |
| | | | | 2005 | \$4.23 |
| | | | | 2004 | \$4.27 |
| | | | | 2003 | \$4.13 |
| | | | | 2002 | \$4.10 |
| | | | | 2001 | \$4.65 |
| | | | | 2000 | \$9.11 |
| | | | | 1999 | \$3.18 |
| | | | | 1994 | \$2.43 |
| | | 45-4097-27102 | Interest Revenue | 2018 | \$535.78 |
| | | | | 2017 | \$598.31 |
| | | | | 2016 | \$503.72 |
| | | | | 2015 | \$84.18 |
| | | | | 2014 | \$48.41 |
| | | | | 2013 | \$40.07 |
| | | | 2012 | \$27.63 | |
| | | | 2011 | \$4.83 | |
| | | | | 2010 | \$5.45 |
| | | | | 2009 | \$10.95 |
| | | | 2008 | \$9.74 | |
| | | | | 2007 | \$14.79 |
| | | | | 2006 | \$15.11 |
| | | | | 2005 | \$6.42 |
| | | | 2004 | \$6.95 | |
| | | | | 2003 | \$7.19 |
| | | | | 2002 | \$7.58 |
| | | | | 2001 | \$9.11 |
| | | | | 2000 | \$18.93 |
| | | | | 1999 | \$6.89 |
| | | 45-4097-27103 | Refund Interest Revenue | 2019 | (\$341.36) |
| | | | | Fund Total: | \$368,389.76 |



Account

District Fund

Fund Revenue Distribution For Period

From 10-01-2019 To 10-31-2019

Description

Year

Period Revenue

| District Total: | \$368,389.76 |
|----------------------|--------------|
| Totals by Year: 2019 | \$354,785.30 |
| 2018 | \$7,347.94 |
| 2017 | \$3,600.81 |
| 2016 | \$2,032.85 |
| 2015 | \$105.42 |
| 2014 | \$137.92 |
| 2013 | \$102.88 |
| 2012 | \$64.78 |
| 2011 | \$10.50 |
| 2010 | \$11.11 |
| 2009 | \$21.00 |
| 2008 | \$18.06 |
| 2007 | \$26.06 |
| 2006 | \$25.96 |
| 2005 | \$10.65 |
| 2004 | \$11.22 |
| 2003 | \$11.32 |
| 2002 | \$11.68 |
| 2001 | \$13.76 |
| 2000 | \$28.04 |
| 1999 | \$10.07 |
| 1994 | \$2.43 |



| District | Fund | Account | Description | Year | Period Revenue |
|----------|---------|-------------------------------|---------------------------|--------------|----------------------|
| SOUTH | | HOOL DISTRICT 45J | | | |
| | 45-4045 | SOUTH LANE SCHOOL DISTRICT 45 | J | | |
| | | 45-4045-27101 | Revenue | 2019 | \$388,027.09 |
| | | | | 2018 | \$6,655.57 |
| | | | | 2017 | \$2,925.52 |
| | | | | 2016 | \$1,556.55 |
| | | | | 2015 | \$19.46 |
| | | | | 2014 | \$81.11 |
| | | | | 2013 | \$58.57 |
| | | | | 2012 | \$33.35 |
| | | | | 2011 | \$5.14 |
| | | | | 2010 | \$4.97 |
| | | | | 2009 | \$8.91 |
| | | | | 2008 | \$8.22 |
| | | | | 2007 | \$11.39 |
| | | | | 2006 | \$10.88 |
| | | | | 2005 | \$4.28 |
| | | | | 2004 | \$4.24 |
| | | | | 2003 | \$4.04 |
| | | | | 2002 | \$4.20 |
| | | | | 2001 | \$4.74 |
| | | | | 2000 | \$9.45 |
| | | | | 1999 | \$2.21 |
| | | | Interest Revenue | 1994 | \$2.13 |
| | | 45-4045-27102 | | 2018 | \$523.47 |
| | | | | 2017 | \$582.98 |
| | | | | 2016 | \$512.72 |
| | | | | 2015 | \$77.07 |
| | | | | 2014 | \$43.88 |
| | | | | 2013 | \$37.35 |
| | | | | 2012 | \$24.81 |
| | | | | 2011 | \$4.39 |
| | | | | 2010 | \$4.78 |
| | | | | 2009 | \$9.71 |
| | | | | 2008 | \$9.75 |
| | | | | 2007 | \$14.94 |
| | | | | 2006 | \$15.13 |
| | | | | 2005 | \$6.50 |
| | | | | 2004 | \$6.91 |
| | | | | 2003 | \$7.03 \$7.79 |
| | | | | 2002 | \$7.78 \$0.30 |
| | | | | 2001 | \$9.30 |
| | | | | 2000 | \$19.63 |
| | | 45-4045-27103 | Refund Interest Revenue | 1999 2019 | \$4.78 (\$344.62) |
| | | 10 10 10 27 100 | Totalia interest Neveride | | |
| | | | | Fund Total: | \$401,020.31 |



Fund Revenue Distribution For Period From 10-01-2019 To 10-31-2019

District Fund Account Description Year **Period Revenue District Total:** \$401,020.31 \$387,682.47 2019 Totals by Year: 2018 \$7,179.04 2017 \$3,508.50 2016 \$2,069.27 2015 \$96.53 2014 \$124.99 2013 \$95.92 2012 \$58.16 2011 \$9.53 2010 \$9.75 2009 \$18.62 2008 \$17.97 2007 \$26.33 2006 \$26.01 2005 \$10.78 2004 \$11.15 2003 \$11.07 2002 \$11.98 2001 \$14.04

2000

1999

1994

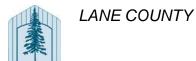
\$29.08

\$6.99

\$2.13



| District | Fund | Account | Description | Year | Period Revenue |
|----------|----------|--------------------------------|-------------------------|-------------|----------------|
| SPRING | FIELD SC | CHOOL DISTRICT 19 | | | |
| | 45-4019 | SPRINGFIELD SCHOOL DISTRICT 19 | | | |
| | | 45-4019-27101 | Revenue | 2019 | \$1,381,635.38 |
| | | | | 2018 | \$22,339.66 |
| | | | | 2017 | \$9,860.86 |
| | | | | 2016 | \$5,046.19 |
| | | | | 2015 | \$69.55 |
| | | | | 2014 | \$288.16 |
| | | | | 2013 | \$194.09 |
| | | | | 2012 | \$115.83 |
| | | | | 2011 | \$17.55 |
| | | | | 2010 | \$16.34 |
| | | | | 2009 | \$29.22 |
| | | | | 2008 | \$27.31 |
| | | | | 2007 | \$37.72 |
| | | | | 2006 | \$35.76 |
| | | | | 2005 | \$13.92 |
| | | | | 2004 | \$14.00 |
| | | | | 2003 | \$13.48 |
| | | | | 2002 | \$13.42 |
| | | | | 2001 | \$15.56 |
| | | | | 2000 | \$29.70 |
| | | | | 1999 | \$10.58 |
| | | | | 1994 | \$9.30 |
| | | 45-4019-27102 | Interest Revenue | 2018 | \$1,757.10 |
| | | | | 2017 | \$1,965.01 |
| | | | | 2016 | \$1,662.22 |
| | | | | 2015 | \$275.55 |
| | | | | 2014 | \$155.88 |
| | | | | 2013 | \$123.80 |
| | | | | 2012 | \$86.18 |
| | | | | 2011 | \$14.95 |
| | | | | 2010 | \$15.72 |
| | | | | 2009 | \$31.86 |
| | | | | 2008 | \$32.30 |
| | | | | 2007 | \$49.50 |
| | | | | 2006 | \$49.74 |
| | | | | 2005 | \$21.12 |
| | | | | 2004 | \$22.79 |
| | | | | 2003 | \$23.47 |
| | | | | 2002 | \$24.84 |
| | | | | 2001 | \$30.52 |
| | | | | 2000 | \$61.66 |
| | | 45 4040 07400 | Defendation of De | 1999 | \$22.93 |
| | | 45-4019-27103 | Refund Interest Revenue | 2019 | (\$1,127.09) |
| | | | | Fund Total: | \$1,425,133.63 |



Fund Revenue Distribution For Period From 10-01-2019 To 10-31-2019

District Fund Account Description Year Period Revenue

District Total: \$1,425,133.63

| District | Total: | \$1,425,133.63 |
|-----------------|--------|----------------|
| Totals by Year: | 2019 | \$1,380,508.29 |
| | 2018 | \$24,096.76 |
| | 2017 | \$11,825.87 |
| | 2016 | \$6,708.41 |
| | 2015 | \$345.10 |
| | 2014 | \$444.04 |
| | 2013 | \$317.89 |
| | 2012 | \$202.01 |
| | 2011 | \$32.50 |
| | 2010 | \$32.06 |
| | 2009 | \$61.08 |
| | 2008 | \$59.61 |
| | 2007 | \$87.22 |
| | 2006 | \$85.50 |
| | 2005 | \$35.04 |
| | 2004 | \$36.79 |
| | 2003 | \$36.95 |
| | 2002 | \$38.26 |
| | 2001 | \$46.08 |
| | 2000 | \$91.36 |
| | 1999 | \$33.51 |
| | 1994 | \$9.30 |



| District | Fund | Account | Description | Year | Period Revenue |
|----------|---------|---------------------|---------------------|----------------------|----------------|
| LANE C | OUNTY N | METROPOLITAN WW SER | R DISTICT | | |
| | 81-8101 | 1 LC METROPOLITAN | WW SERVICE DISTRICT | | |
| | | 81-8101-27101 | Revenue | 2001 | \$0.43 |
| | | | | 2000 | \$0.77 |
| | | | | 1999 | \$1.07 |
| | | | | 1994 | \$0.89 |
| | | 81-8101-27102 | Interest Revenue | 2001 | \$0.54 |
| | | | | 2000 | \$1.04 |
| | | | | 1999 | \$1.49 |
| | | | | Fund Total: | \$6.23 |
| | | | | District Total: | \$6.23 |
| | | | | Totals by Year: 2001 | \$0.97 |
| | | | | 2000 | \$1.81 |
| | | | | 1999 | \$2.56 |
| | | | | 1994 | \$0.89 |



LANE COUNTY

| District | Fund | Account | Description | Year | Period Revenue |
|----------|---------|-----------------|---------------------------|----------------------|----------------|
| LANE C | OUNTY N | 1WWSDIL | | | |
| | 81-8102 | LANE COUNTY MET | TRO WASTEWATER IN LIEU OF | | |
| | | 81-8102-27101 | Revenue | 2001 | \$0.03 |
| | | | | 2000 | \$0.05 |
| | | | | 1999 | \$0.08 |
| | | 81-8102-27102 | Interest Revenue | 2001 | \$0.04 |
| | | | | 2000 | \$0.07 |
| | | | | 1999 | \$0.11 |
| | | | | Fund Total: | \$0.38 |
| | | | | District Total: | \$0.38 |
| | | | | Totals by Year: 2001 | \$0.07 |
| | | | | 2000 | \$0.12 |
| | | | | 1999 | \$0.19 |



| District | Fund | Account | Description | Year | Period Revenue |
|----------|----------|-----------------|-------------------------|--------------|---------------------|
| PORT O | F SIUSLA | | | | |
| | 75-0000 | PORT OF SIUSLAW | | | |
| | | 75-0000-27101 | Revenue | 2019 | \$13,327.69 |
| | | | | 2018 | \$215.45 |
| | | | | 2017 | \$94.42 |
| | | | | 2016 | \$48.68 |
| | | | | 2015 | \$0.67 |
| | | | | 2014 | \$2.86 |
| | | | | 2013 | \$2.03 |
| | | | | 2012 | \$1.18 |
| | | | | 2011 | \$0.18 |
| | | | | 2010 | \$0.17 |
| | | | | 2009 | \$0.29 |
| | | | | 2008 | \$0.28 |
| | | | | 2007 | \$0.39 |
| | | | | 2006 | \$0.36 |
| | | | | 2005 | \$0.14 |
| | | | | 2004 | \$0.14 |
| | | | | 2003 | \$0.13 |
| | | | | 2002 | \$0.13 |
| | | | | 2001 | \$0.15 |
| | | | | 2000 | \$0.29 |
| | | | | 1999 | \$0.09 |
| | | | | 1994 | \$0.06 |
| | | 75-0000-27102 | Interest Revenue | 2018 | \$10.84 |
| | | | | 2017 | \$12.11 |
| | | | | 2016 | \$10.38 |
| | | | | 2015 | \$1.88 |
| | | | | 2014 | \$1.04 |
| | | | | 2013 | \$0.83 |
| | | | | 2012 | \$0.57 |
| | | | | 2011 | \$0.10 |
| | | | | 2010 | \$0.11 |
| | | | | 2009 | \$0.22 |
| | | | | 2008 | \$0.21 |
| | | | | 2007 | \$0.33 |
| | | | | 2006 | \$0.33 |
| | | | | 2005 | \$0.14 |
| | | | | 2004 | \$0.15 |
| | | | | 2003 | \$0.15 \$0.16 |
| | | | | 2002 | \$0.16 \$0.10 |
| | | | | 2001 | \$0.19 \$0.20 |
| | | | | 2000 | \$0.39 \$0.43 |
| | | 75-0000-27103 | Refund Interest Revenue | 1999 2019 | \$0.13 (\$10.86) |
| | | . 5 5555 21 155 | resident mereor revenue | | |
| | | | | Fund Total: | \$13,725.18 |



LANE COUNTY

Fund Revenue Distribution For Period From 10-01-2019 To 10-31-2019

District Fund Account Description Year **Period Revenue District Total:** \$13,725.18 2019 \$13,316.83 Totals by Year: 2018 \$226.29 2017 \$106.53 2016 \$59.06 2015 \$2.55 2014 \$3.90 2013 \$2.86 2012 \$1.75 2011 \$0.28 2010 \$0.28 2009 \$0.51 2008 \$0.49 2007 \$0.72 2006 \$0.69 2005 \$0.28 2004 \$0.29 2003 \$0.28 2002 \$0.29 2001 \$0.34

2000

1999

1994


\$0.68

\$0.22

\$0.06



| District | Fund | Account | Description | Year | Period Revenue |
|----------|---------|-----------------------------|-------------------------|--------------|---------------------|
| WESTER | RN LANE | AMBULANCE DISTRICT | | | |
| | 65-0000 | WESTERN LANE AMBULANCE DIST | RICT | | |
| | | 65-0000-27101 | Revenue | 2019 | \$64,298.99 |
| | | | | 2018 | \$1,038.73 |
| | | | | 2017 | \$454.37 |
| | | | | 2016 | \$232.79 |
| | | | | 2015 | \$3.28 |
| | | | | 2014 | \$13.76 |
| | | | | 2013 | \$9.76 |
| | | | | 2012 | \$5.73 |
| | | | | 2011 | \$0.63 |
| | | | | 2010 | \$0.60 |
| | | | | 2009 | \$1.06 |
| | | | | 2008 | \$1.00 |
| | | | | 2007 | \$1.00 |
| | | | | 2006 | \$0.95 |
| | | | | 2005 | \$0.37 |
| | | | | 2004 | \$0.28 |
| | | | | 2003 | \$0.27 |
| | | | | 2002 | \$0.26 |
| | | | | 2001 | \$0.30 |
| | | | | 2000 | \$0.57 |
| | | | | 1999 | \$0.19 |
| | | | | 1994 | \$0.12 |
| | | 65-0000-27102 | Interest Revenue | 2018 | \$52.28 |
| | | | | 2017 | \$58.10 |
| | | | | 2016 | \$49.66 |
| | | | | 2015 | \$8.97 |
| | | | | 2014 | \$5.03 |
| | | | | 2013 | \$3.98 |
| | | | | 2012 | \$2.74 |
| | | | | 2011 | \$0.35 |
| | | | | 2010 | \$0.37 |
| | | | | 2009 | \$0.75 |
| | | | | 2008 | \$0.63 |
| | | | | 2007 | \$0.84 |
| | | | | 2006 | \$0.85 |
| | | | | 2005 | \$0.36 |
| | | | | 2004 | \$0.29 |
| | | | | 2003 | \$0.30 |
| | | | | 2002 | \$0.31 |
| | | | | 2001 | \$0.37 |
| | | | | 2000 | \$0.76 |
| | | 65-0000-27103 | Refund Interest Revenue | 1999 2019 | \$0.27 (\$52.08) |
| | | | | Fund Total: | \$66,200.14 |



Fund Revenue Distribution For Period From 10-01-2019 To 10-31-2019

 District
 Fund
 Account
 Description
 Year
 Period Revenue

 Totals by Year:
 2019
 \$66,200.14

 Totals by Year:
 2019
 \$64,246.91

 2018
 \$1,091.01

| Totals by Year: | 2019 | \$64,246.91 |
|-----------------|------|-------------|
| | 2018 | \$1,091.01 |
| | 2017 | \$512.47 |
| | 2016 | \$282.45 |
| | 2015 | \$12.25 |
| | 2014 | \$18.79 |
| | 2013 | \$13.74 |
| | 2012 | \$8.47 |
| | 2011 | \$0.98 |
| | 2010 | \$0.97 |
| | 2009 | \$1.81 |
| | 2008 | \$1.63 |
| | 2007 | \$1.84 |
| | 2006 | \$1.80 |
| | 2005 | \$0.73 |
| | 2004 | \$0.57 |
| | 2003 | \$0.57 |
| | 2002 | \$0.57 |
| | 2001 | \$0.67 |
| | 2000 | \$1.33 |
| | 1999 | \$0.46 |
| | 1994 | \$0.12 |



| District | Fund Account | Description | | Year | Period Revenue |
|----------|--------------------------|---------------------------|-----------------|--------------|------------------|
| DEARBO | ORN ISLAND WATER CONTROL | DISTRICT | | | |
| | 68-9010 DEARBORN ISLANI | D WATER CONTROL DISTRICT | | | |
| | 68-9010-27101 | Revenue | | 2019 | \$203.23 |
| | | | | 2018 | \$3.40 |
| | | | | 2017 | \$1.53 |
| | | | | 2016 | \$1.24 |
| | | | | 2015 | \$0.02 |
| | | | | 2014 | \$0.08 |
| | | | | 2013 | \$0.05 |
| | | | | 2012 | \$0.05 |
| | 00 0040 07400 | Internal Develope | | 2011 | \$0.01 |
| | 68-9010-27102 | Interest Revenue | | 2018 | \$0.16 |
| | | | | 2017 2016 | \$0.19 |
| | | | | 2016 | \$0.25 \$0.03 |
| | | | | 2015 | \$0.03 \$0.02 |
| | | | | 2014 | \$0.02 |
| | | | | 2013 | \$0.02 |
| | 68-9010-27103 | Refund Interest Revenue | | 2019 | (\$0.24) |
| | 00 0010 27 100 | residing interest revenue | F | _ | |
| | | | Func | l Total: | \$210.05 |
| | | | Distric | t Total: | \$210.05 |
| | | | Totals by Year: | 2019 | \$202.99 |
| | | | | 2018 | \$3.56 |
| | | | | 2017 | \$1.72 |
| | | | | 2016 | \$1.49 |
| | | | | 2015 | \$0.05 |
| | | | | 2014 | \$0.10 |
| | | | | 2013 | \$0.07 |
| | | | | 2012 | \$0.06 |
| | | | | 2011 | \$0.01 |



LANE COUNTY

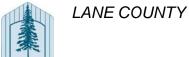
| District | Fund | Account | Description | | Year | Period Revenue |
|----------|---------|--------------------------|-------------------------|-----------------|--------------|------------------|
| DEXTER | SANITA | RY DISTRICT | | | | |
| | 74-0000 | DEXTER SANITARY DISTRICT | | | | |
| | | 74-0000-27101 | Revenue | | 2019 | \$554.77 |
| | | | | | 2018 | \$7.77 |
| | | | | | 2015 | \$0.02 |
| | | | | | 2014 | \$0.17 |
| | | | | | 2013 | \$0.08 |
| | | | | | 2012 | \$0.05 |
| | | | | | 2010 | \$0.01 |
| | | | | | 2009 | \$0.01 |
| | | | | | 2008 | \$0.01 |
| | | | | | 2007 | \$0.02 |
| | | 74 0000 27402 | Interest Devenue | | 2006 | \$0.02 \$0.30 |
| | | 74-0000-27102 | Interest Revenue | | 2018 2015 | \$0.39 \$0.03 |
| | | | | | 2013 | \$0.05 \$0.05 |
| | | | | | 2014 | \$0.03 |
| | | | | | 2012 | \$0.03 |
| | | | | | 2007 | \$0.02 |
| | | | | | 2006 | \$0.02 |
| | | 74-0000-27103 | Refund Interest Revenue | | 2019 | (\$0.09) |
| | | | | Fund | l Total: | \$563.39 |
| | | | | Distric | t Total: | \$563.39 |
| | | | | Totals by Year: | 2019 | \$554.68 |
| | | | | | 2018 | \$8.16 |
| | | | | | 2015 | \$0.05 |
| | | | | | 2014 | \$0.22 |
| | | | | | 2013 | \$0.11 |
| | | | | | 2012 | \$0.06 |
| | | | | | 2010 | \$0.01 |
| | | | | | 2009 | \$0.01 |
| | | | | | 2008 | \$0.01 |
| | | | | | 2007 | \$0.04 |
| | | | | | 2006 | \$0.04 |



| District | Fund | Account | Description | Year | Period Revenue |
|----------|---------|------------------------------|-------------------------|----------------------|----------------|
| FERTILE | DISTRIC | CT IMPROVEMENT | | | |
| | 68-6830 | FERTILE DISTRICT IMPROVEMENT | | | |
| | | 68-6830-27101 | Revenue | 2019 | \$64.70 |
| | | | | 2018 | \$1.05 |
| | | | | 2017 | \$0.50 |
| | | | | 2016 | \$0.26 |
| | | | | 2015 | \$0.00 |
| | | | | 2014 | \$0.01 |
| | | | | 2013 | \$0.01 |
| | | 68-6830-27102 | Interest Revenue | 2018 | \$0.01 |
| | | | | 2017 | \$0.03 |
| | | | | 2016 | \$0.01 |
| | | 68-6830-27103 | Refund Interest Revenue | 2019 | (\$0.05) |
| | | | | Fund Total: | \$66.53 |
| | | | | District Total: | \$66.53 |
| | | | Totals | by Year: 2019 | \$64.65 |
| | | | | 2018 | \$1.06 |
| | | | | 2017 | \$0.53 |
| | | | | 2016 | \$0.27 |
| | | | | 2015 | \$0.00 |
| | | | | 2014 | \$0.01 |
| | | | | 2013 | \$0.01 |



| District | Fund | Account | Description | Year | Period Revenue |
|----------|---------|------------------------------|-------------------------|-------------|----------------|
| M S PAF | RK COM | MUNITY RELATIONS PROGRAM | | | |
| | 57-0000 | M S PARK COMMUNITY RELATIONS | S FEE | | |
| | | 57-0000-27101 | Revenue | 2019 | \$1,872.48 |
| | | | | 2018 | \$31.95 |
| | | | | 2017 | \$13.88 |
| | | | | 2016 | \$7.24 |
| | | | | 2015 | \$0.13 |
| | | | | 2014 | \$0.53 |
| | | | | 2013 | \$0.39 |
| | | | | 2012 | \$0.22 |
| | | | | 2011 | \$0.03 |
| | | | | 2010 | \$0.03 |
| | | | | 2009 | \$0.06 |
| | | | | 2008 | \$0.06 |
| | | | | 2007 | \$0.10 |
| | | | | 2006 | \$0.10 |
| | | | | 2005 | \$0.04 |
| | | | | 2004 | \$0.04 |
| | | | | 2003 | \$0.04 |
| | | | | 2002 | \$0.05 |
| | | | | 2001 | \$0.06 |
| | | | | 2000 | \$0.12 |
| | | | | 1999 | \$0.02 |
| | | | | 1994 | \$0.01 |
| | | 57-0000-27102 | Interest Revenue | 2018 | \$1.63 |
| | | | | 2017 | \$1.77 |
| | | | | 2016 | \$1.59 |
| | | | | 2015 | \$0.32 |
| | | | | 2014 | \$0.17 |
| | | | | 2013 | \$0.15 |
| | | | | 2012 | \$0.11 |
| | | | | 2011 | \$0.02 |
| | | | | 2010 | \$0.02 |
| | | | | 2009 | \$0.04 |
| | | | | 2008 | \$0.05 |
| | | | | 2007 | \$0.08 |
| | | | | 2006 | \$0.09 |
| | | | | 2005 | \$0.04 |
| | | | | 2004 | \$0.05 |
| | | | | 2003 | \$0.05 |
| | | | | 2002 | \$0.06 |
| | | | | 2001 | \$0.07 |
| | | | | 2000 | \$0.15 |
| | | | | 1999 | \$0.03 |
| | | 57-0000-27103 | Refund Interest Revenue | 2019 | (\$1.62) |
| | | | | Fund Total: | \$1,932.45 |



Account

District Fund

Fund Revenue Distribution For Period

From 10-01-2019 To 10-31-2019

Description Year Period Revenue

| Distric | t Total: | \$1,932.45 |
|-----------------|----------|------------|
| Totals by Year: | 2019 | \$1,870.86 |
| | 2018 | \$33.58 |
| | 2017 | \$15.65 |
| | 2016 | \$8.83 |
| | 2015 | \$0.45 |
| | 2014 | \$0.70 |
| | 2013 | \$0.54 |
| | 2012 | \$0.33 |
| | 2011 | \$0.05 |
| | 2010 | \$0.05 |
| | 2009 | \$0.10 |
| | 2008 | \$0.11 |
| | 2007 | \$0.18 |
| | 2006 | \$0.19 |
| | 2005 | \$0.08 |
| | 2004 | \$0.09 |
| | 2003 | \$0.09 |
| | 2002 | \$0.11 |
| | 2001 | \$0.13 |
| | 2000 | \$0.27 |
| | 1999 | \$0.05 |
| | 1994 | \$0.01 |



| District | Fund | Account | Description | Year | Period Revenue |
|----------|---------|---------------|-------------------------|----------|----------------|
| NOTI LIC | GHTING | | | | |
| | 64-0000 | NOTI LIGHTING | | | |
| | | 64-0000-27101 | Revenue | 2018 | \$0.26 |
| | | | | 2016 | \$0.12 |
| | | | | 2015 | (\$0.01) |
| | | | | 2014 | \$0.01 |
| | | | | 2013 | \$0.01 |
| | | 64-0000-27102 | Interest Revenue | 2016 | \$0.01 |
| | | 64-0000-27103 | Refund Interest Revenue | 2019 | (\$0.02) |
| | | | Func | l Total: | \$0.38 |
| | | | Distric | Total: | \$0.38 |
| | | | Totals by Year: | 2019 | (\$0.02) |
| | | | | 2018 | \$0.26 |
| | | | | 2016 | \$0.13 |
| | | | | 2015 | (\$0.01) |
| | | | | 2014 | \$0.01 |
| | | | | 2013 | \$0.01 |



| District | Fund | Account | Description | Year | Period Revenue |
|----------|---------|----------------------------|-------------------------|-------------|----------------|
| COBUR | G URBAN | N RENEWAL DISTRICT | | | |
| | 50-5006 | COBURG URBAN RENEWAL AGENC | Υ | | |
| | | 50-5006-27101 | Revenue | 2019 | \$16,027.96 |
| | | | | 2018 | \$267.15 |
| | | | | 2017 | \$114.09 |
| | | | | 2016 | \$57.18 |
| | | | | 2015 | \$0.57 |
| | | | | 2014 | \$3.12 |
| | | | | 2013 | \$1.55 |
| | | | | 2012 | \$1.44 |
| | | | | 2011 | \$0.23 |
| | | | | 2010 | \$0.22 |
| | | | | 2009 | \$0.43 |
| | | | | 2008 | \$0.44 |
| | | | | 2007 | \$0.60 |
| | | | | 2006 | \$0.54 |
| | | | | 2005 | \$0.24 |
| | | | | 2004 | \$0.23 |
| | | | | 2003 | \$0.23 |
| | | 50-5006-27102 | Interest Revenue | 2018 | \$13.46 |
| | | | | 2017 | \$14.60 |
| | | | | 2016 | \$12.21 |
| | | | | 2015 | \$1.61 |
| | | | | 2014 | \$1.15 |
| | | | | 2013 | \$0.64 |
| | | | | 2012 | \$0.68 |
| | | | | 2011 | \$0.12 |
| | | | | 2010 | \$0.13 |
| | | | | 2009 | \$0.29 |
| | | | | 2008 | \$0.33 |
| | | | | 2007 | \$0.50 |
| | | | | 2006 | \$0.47 |
| | | | | 2005 | \$0.23 |
| | | | | 2004 | \$0.23 |
| | | | | 2003 | \$0.25 |
| | | 50-5006-27103 | Refund Interest Revenue | 2019 | (\$12.94) |
| | | | | Fund Total: | \$16,510.18 |



LANE COUNTY

Fund Revenue Distribution For Period From 10-01-2019 To 10-31-2019

District Fund Account Description Year **Period Revenue District Total:** \$16,510.18 \$16,015.02 Totals by Year: 2019 2018 \$280.61 2017 \$128.69 2016 \$69.39 2015 \$2.18 2014 \$4.27 2013 \$2.19 2012 \$2.12 2011 \$0.35 2010 \$0.35 2009 \$0.72 2008 \$0.77 2007 \$1.10 2006 \$1.01 2005 \$0.47

2004

2003

\$0.46

\$0.48

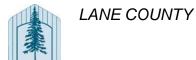


LANE COUNTY

| District | Fund | Account | Description | | Year | Period Revenue |
|----------|---------|----------------------------|------------------|-----------------|--------|----------------|
| COTTAG | E GROV | E URBAN RENEWAL | | | | |
| | 50-5011 | COTTAGE GROVE URBAN RENEWA | L | | | |
| | | 50-5011-27101 | Revenue | | 2003 | \$0.41 |
| | | | | | 2002 | \$0.39 |
| | | | | | 2001 | \$0.48 |
| | | | | | 2000 | \$0.85 |
| | | | | | 1999 | \$0.24 |
| | | 50-5011-27102 | Interest Revenue | | 2003 | \$0.46 |
| | | | | | 2002 | \$0.46 |
| | | | | | 2001 | \$0.60 |
| | | | | | 2000 | \$1.14 |
| | | | | | 1999 | \$0.33 |
| | | | | Fund | Total: | \$5.36 |
| | | | | District | Total: | \$5.36 |
| | | | • | Totals by Year: | 2003 | \$0.87 |
| | | | | | 2002 | \$0.85 |
| | | | | | 2001 | \$1.08 |
| | | | | | 2000 | \$1.99 |
| | | | | | 1999 | \$0.57 |



| District | Fund | Account | Description | Year | Period Revenue |
|----------|---------|----------------------------|-------------------------|-------------|----------------|
| EUGEN | E URBAN | RENEWAL DOWNTOWN | | | _ |
| | 50-5031 | EUGENE URBAN RENEWAL DOWNT | OWN | | |
| | | 50-5031-27101 | Revenue | 2019 | \$100,083.24 |
| | | | | 2018 | \$1,716.63 |
| | | | | 2017 | \$676.95 |
| | | | | 2016 | \$356.52 |
| | | | | 2015 | \$4.88 |
| | | | | 2014 | \$20.00 |
| | | | | 2013 | \$13.99 |
| | | | | 2012 | \$8.19 |
| | | | | 2011 | \$1.31 |
| | | | | 2010 | \$1.23 |
| | | | | 2009 | \$2.15 |
| | | | | 2008 | \$2.15 |
| | | | | 2007 | \$3.18 |
| | | | | 2006 | \$3.03 |
| | | | | 2005 | \$1.23 |
| | | | | 2004 | \$1.62 |
| | | | | 2003 | \$1.46 |
| | | | | 2002 | \$1.81 |
| | | | | 2001 | \$1.72 |
| | | | | 2000 | \$3.26 |
| | | | | 1999 | \$1.06 |
| | | | | 1994 | \$0.88 |
| | | 50-5031-27102 | Interest Revenue | 2018 | \$86.38 |
| | | | | 2017 | \$86.60 |
| | | | | 2016 | \$76.07 |
| | | | | 2015 | \$13.41 |
| | | | | 2014 | \$7.32 |
| | | | | 2013 | \$5.69 |
| | | | | 2012 | \$3.91 |
| | | | | 2011 | \$0.71 |
| | | | | 2010 | \$0.75 |
| | | | | 2009 | \$1.50 |
| | | | | 2008 | \$1.70 |
| | | | | 2007 | \$2.68 |
| | | | | 2006 | \$2.70 |
| | | | | 2005 | \$1.20 |
| | | | | 2004 | \$1.69 |
| | | | | 2003 | \$1.63 |
| | | | | 2002 | \$2.14 |
| | | | | 2001 | \$2.17 |
| | | | | 2000 | \$4.33 |
| | | | | 1999 | \$1.48 |
| | | 50-5031-27103 | Refund Interest Revenue | 2019 | (\$80.96) |
| | | | | Fund Total: | \$103,129.59 |




Fund Revenue Distribution For Period From 10-01-2019 To 10-31-2019

District Fund Account Description Year Period Revenue

| District | Total: | \$103,129.59 |
|-----------------|--------|--------------|
| Totals by Year: | 2019 | \$100,002.28 |
| | 2018 | \$1,803.01 |
| | 2017 | \$763.55 |
| | 2016 | \$432.59 |
| | 2015 | \$18.29 |
| | 2014 | \$27.32 |
| | 2013 | \$19.68 |
| | 2012 | \$12.10 |
| | 2011 | \$2.02 |
| | 2010 | \$1.98 |
| | 2009 | \$3.65 |
| | 2008 | \$3.85 |
| | 2007 | \$5.86 |
| | 2006 | \$5.73 |
| | 2005 | \$2.43 |
| | 2004 | \$3.31 |
| | 2003 | \$3.09 |
| | 2002 | \$3.95 |
| | 2001 | \$3.89 |
| | 2000 | \$7.59 |
| | 1999 | \$2.54 |
| | 1994 | \$0.88 |



| District | Fund | Account | Description | Year | Period Revenue |
|----------|---------|-----------------------------|-------------------------|-------------|----------------|
| EUGEN | E URBAN | RENEWAL RIVERFRONT | | | _ |
| | 50-5033 | EUGENE URBAN RENEWAL RIVERF | RONT | | |
| | | 50-5033-27101 | Revenue | 2019 | \$108,549.57 |
| | | | | 2018 | \$1,592.32 |
| | | | | 2017 | \$692.53 |
| | | | | 2016 | \$332.49 |
| | | | | 2015 | \$3.68 |
| | | | | 2014 | \$13.16 |
| | | | | 2013 | \$9.21 |
| | | | | 2012 | \$4.25 |
| | | | | 2011 | \$0.60 |
| | | | | 2010 | \$0.54 |
| | | | | 2009 | \$0.92 |
| | | | | 2008 | \$0.79 |
| | | | | 2007 | \$1.05 |
| | | | | 2006 | \$0.99 |
| | | | | 2005 | \$0.38 |
| | | | | 2004 | \$0.40 |
| | | | | 2003 | \$0.35 |
| | | | | 2002 | \$0.36 |
| | | | | 2001 | \$0.51 |
| | | | | 2000 | \$1.07 |
| | | | | 1999 | \$0.31 |
| | | | | 1994 | \$0.23 |
| | | 50-5033-27102 | Interest Revenue | 2018 | \$80.16 |
| | | | | 2017 | \$88.61 |
| | | | | 2016 | \$70.91 |
| | | | | 2015 | \$10.12 |
| | | | | 2014 | \$4.83 |
| | | | | 2013 | \$3.77 |
| | | | | 2012 | \$2.02 |
| | | | | 2011 | \$0.33 |
| | | | | 2010 | \$0.33 |
| | | | | 2009 | \$0.64 |
| | | | | 2008 | \$0.59 |
| | | | | 2007 | \$0.89 |
| | | | | 2006 | \$0.89 |
| | | | | 2005 | \$0.37 |
| | | | | 2004 | \$0.42 |
| | | | | 2003 | \$0.39 |
| | | | | 2002 | \$0.43 |
| | | | | 2001 | \$0.64 |
| | | | | 2000 | \$1.42 |
| | | 50 5000 07400 | Defined Interest Deve | 1999 | \$0.44 |
| | | 50-5033-27103 | Refund Interest Revenue | 2019 | (\$75.75) |
| | | | | Fund Total: | \$111,398.16 |



Fund Revenue Distribution For Period From 10-01-2019 To 10-31-2019

District Fund Account Description Year Period Revenue

| Distric | t Total: | \$111,398.16 |
|-----------------|----------|--------------|
| Totals by Year: | 2019 | \$108,473.82 |
| | 2018 | \$1,672.48 |
| | 2017 | \$781.14 |
| | 2016 | \$403.40 |
| | 2015 | \$13.80 |
| | 2014 | \$17.99 |
| | 2013 | \$12.98 |
| | 2012 | \$6.27 |
| | 2011 | \$0.93 |
| | 2010 | \$0.87 |
| | 2009 | \$1.56 |
| | 2008 | \$1.38 |
| | 2007 | \$1.94 |
| | 2006 | \$1.88 |
| | 2005 | \$0.75 |
| | 2004 | \$0.82 |
| | 2003 | \$0.74 |
| | 2002 | \$0.79 |
| | 2001 | \$1.15 |
| | 2000 | \$2.49 |
| | 1999 | \$0.75 |
| | 1994 | \$0.23 |



LANE COUNTY

| DISTRICT | Fund | Account | Description | Year | Period Revenue |
|----------|---------|-------------------------|-------------------------|--------------|------------------|
| SPRING | | CONOMIC DEVELOPMENT AGE | | | |
| | 50-5056 | S SPRINGFIELD DOWNTOWN | N URBAN RENEWAL | | |
| | | 50-5056-27101 | Revenue | 2019 | \$31,639.40 |
| | | | | 2018 | \$518.30 |
| | | | | 2017 | \$161.96 |
| | | | | 2016 | \$63.80 |
| | | | | 2015 | \$0.80 |
| | | | | 2014 | \$4.20 |
| | | | | 2013 | \$2.01 |
| | | | | 2012 | \$0.67 |
| | | | | 2011 | \$0.12 |
| | | | | 2010 | \$0.12 |
| | | | | 2009 | \$0.27 |
| | | | | 2008 | \$0.16 |
| | | 50-5056-27102 | Interest Revenue | 2018 | \$26.08 |
| | | | | 2017 | \$20.74 |
| | | | | 2016 | \$13.61 |
| | | | | 2015 | \$2.25 |
| | | | | 2014 | \$1.54 |
| | | | | 2013 | \$0.82 |
| | | | | 2012 | \$0.32 |
| | | | | 2011 | \$0.07 |
| | | | | 2010 | \$0.07 |
| | | | | 2009 | \$0.19 |
| | | | | 2008 | \$0.05 |
| | | 50-5056-27103 | Refund Interest Revenue | 2019 | (\$16.79) |
| | 50-5057 | 7 GLENWOOD URBAN RENE | NA/A I | Fund Total: | \$32,440.76 |
| | 30-3037 | 50-5057-27101 | Revenue | 2019 | \$40,387.62 |
| | | | | 2018 | \$694.55 |
| | | | | 2017 | \$276.70 |
| | | | | 2016 | \$148.17 |
| | | | | 2015 | \$2.02 |
| | | | | 2014 | \$8.41 |
| | | | | 2013 | \$5.36 |
| | | | | 2012 | \$3.18 |
| | | | | 2011 | \$0.20 |
| | | | | 2010 | \$0.18 |
| | | | | 2009 | \$0.35 |
| | | | | 2008 | \$0.42 |
| | | | | 2007 | \$0.59 |
| | | | | 2006 | \$0.34 |
| | | | | 2005 | \$0.06 |
| | | 50-5057-27102 | Interest Revenue | 2018 | \$34.93 |
| | | | | 2017 | \$35.41 |
| | | | | 2016 | \$31.58 |
| | | | | 2015 | \$5.56 |
| | | | | 2014 | \$3.07 |
| | | | | 2013 | \$2.20 |
| | | | | 2012 | \$1.52 |
| | | | | -0 | |
| | | | | 2011 | .\$∩ 11 |
| | | | | 2011 2010 | \$0.11 \$0.11 |



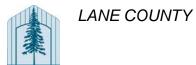
LANE COUNTY

Fund Revenue Distribution For Period From 10-01-2019 To 10-31-2019

| OKEGON | | | | | |
|----------|------|---------------|-------------------------|----------------------|----------------|
| District | Fund | Account | Description | Year | Period Revenue |
| | | 50-5057-27102 | Interest Revenue | 2008 | \$0.33 |
| | | | | 2007 | \$0.49 |
| | | | | 2006 | \$0.30 |
| | | | | 2005 | \$0.06 |
| | | 50-5057-27103 | Refund Interest Revenue | 2019 | (\$33.43) |
| | | | | Fund Total: | \$41,610.64 |
| | | | | District Total: | \$74,051.40 |
| | | | | Totals by Year: 2019 | \$71,976.80 |
| | | | | 2018 | \$1,273.86 |
| | | | | 2017 | \$494.81 |
| | | | | 2016 | \$257.16 |
| | | | | 2015 | \$10.63 |
| | | | | 2014 | \$17.22 |
| | | | | 2013 | \$10.39 |
| | | | | 2012 | \$5.69 |
| | | | | 2011 | \$0.50 |
| | | | | 2010 | \$0.48 |
| | | | | 2009 | \$1.06 |
| | | | | 2008 | \$0.96 |
| | | | | 2007 | \$1.08 |
| | | | | 2006 | \$0.64 |
| | | | | | |

\$0.12

2005



| District | Fund | Account | Description | | Year | Period Revenue |
|----------|---------|-------------------------------|-------------------------|-----------------|----------|----------------|
| URBAN | RENEWA | AL AGENCY OF CITY OF FLORENCE | | | | _ |
| | 50-5043 | FLORENCE URBAN RENEWAL | | | | |
| | | 50-5043-27101 | Revenue | | 2019 | \$21,853.07 |
| | | | | | 2018 | \$350.05 |
| | | | | | 2017 | \$136.06 |
| | | | | | 2016 | \$59.64 |
| | | | | | 2015 | \$0.80 |
| | | | | | 2014 | \$3.24 |
| | | | | | 2013 | \$2.16 |
| | | | | | 2012 | \$1.11 |
| | | | | | 2011 | \$0.20 |
| | | | | | 2010 | \$0.17 |
| | | | | | 2009 | \$0.29 |
| | | | | | 2008 | \$0.21 |
| | | | | | 2007 | \$0.15 |
| | | 50-5043-27102 | Interest Revenue | | 2018 | \$17.62 |
| | | | | | 2017 | \$17.44 |
| | | | | | 2016 | \$12.73 |
| | | | | | 2015 | \$2.16 |
| | | | | | 2014 | \$1.18 |
| | | | | | 2013 | \$0.87 |
| | | | | | 2012 | \$0.53 |
| | | | | | 2011 | \$0.11 |
| | | | | | 2010 | \$0.11 |
| | | | | | 2009 | \$0.22 |
| | | | | | 2008 | \$0.11 |
| | | | | | 2007 | \$0.13 |
| | | 50-5043-27103 | Refund Interest Revenue | | 2019 | (\$14.28) |
| | | | | Fund | d Total: | \$22,446.08 |
| | | | | Distric | t Total: | \$22,446.08 |
| | | | | Totals by Year: | 2019 | \$21,838.79 |
| | | | | | 2018 | \$367.67 |
| | | | | | 2017 | \$153.50 |
| | | | | | 2016 | \$72.37 |
| | | | | | 2015 | \$2.96 |
| | | | | | 2014 | \$4.42 |
| | | | | | 2013 | \$3.03 |
| | | | | | 2012 | \$1.64 |
| | | | | | 2011 | \$0.31 |
| | | | | | 2010 | \$0.28 |
| | | | | | 2009 | \$0.51 |
| | | | | | | |
| | | | | | 2008 | \$0.32 |
| | | | | | 2007 | \$0.28 |



| District | Fund | Account | Description | Year | Period Revenue |
|----------|---------|-----------------------------|-------------------------|--------------|---------------------|
| VENETA | URBAN | RENEWAL AGENCY | | | |
| | 50-5061 | VENETA URBAN RENEWAL AGENCY | • | | |
| | | 50-5061-27101 | Revenue | 2019 | \$30,958.85 |
| | | | | 2018 | \$489.34 |
| | | | | 2017 | \$208.59 |
| | | | | 2016 | \$109.06 |
| | | | | 2015 | \$1.65 |
| | | | | 2014 | \$7.33 |
| | | | | 2013 | \$4.89 |
| | | | | 2012 | \$2.90 |
| | | | | 2011 | \$0.45 |
| | | | | 2010 | \$0.42 |
| | | | | 2009 | \$0.78 |
| | | | | 2008 | \$0.71 |
| | | | | 2007 | \$0.91 |
| | | | | 2006 | \$0.86 |
| | | | | 2005 | \$0.34 |
| | | | | 2004 | \$0.34 |
| | | | | 2003 | \$0.32 |
| | | | | 2002 | \$0.31 |
| | | | | 2001 | \$0.34 |
| | | | | 2000 | \$0.65 |
| | | | | 1999 | \$0.21 |
| | | | | 1994 | \$0.02 |
| | | 50-5061-27102 | Interest Revenue | 2018 | \$24.62 |
| | | | | 2017 | \$26.67 |
| | | | | 2016 | \$23.26 |
| | | | | 2015 | \$4.46 |
| | | | | 2014 | \$2.69 |
| | | | | 2013 | \$2.01 |
| | | | | 2012 | \$1.38 |
| | | | | 2011 | \$0.24 |
| | | | | 2010 | \$0.26 |
| | | | | 2009 | \$0.55 |
| | | | | 2008 | \$0.51 |
| | | | | 2007 | \$0.76 |
| | | | | 2006 | \$0.77 |
| | | | | 2005 | \$0.33 |
| | | | | 2004 | \$0.35 |
| | | | | 2003 | \$0.36 |
| | | | | 2002 | \$0.36 |
| | | | | 2001 | \$0.42 |
| | | | | 2000 | \$0.88 |
| | | 50 5061 27102 | Refund Interest Revenue | 1999 2019 | \$0.29 (\$24.43) |
| | | 50-5061-27103 | Refund Interest Revenue | | (\$24.43) |
| | | | | Fund Total: | \$31,856.01 |



LANE COUNTY

Fund Revenue Distribution For Period From 10-01-2019 To 10-31-2019

District Fund Account Description Year **Period Revenue District Total:** \$31,856.01 \$30,934.42 2019 Totals by Year: 2018 \$513.96 2017 \$235.26 2016 \$132.32 2015 \$6.11 2014 \$10.02 2013 \$6.90 2012 \$4.28 2011 \$0.69 2010 \$0.68 2009 \$1.33 2008 \$1.22 2007 \$1.67 2006 \$1.63 2005 \$0.67

2004

2003

2002

2001

2000

1999

1994

\$0.69

\$0.68

\$0.67

\$0.76

\$1.53

\$0.50

\$0.02



| District | Fund | Account | Description | Year | Period Revenue |
|----------|---------|------------------------------|-------------------------|------------|----------------|
| CRESW | ELL WAT | ER CONTROL DISTRICT | | | |
| | 67-6707 | CRESWELL WATER CONTROL DISTR | RICT | | |
| | | 67-6707-27101 | Revenue | 2019 | \$146.37 |
| | | | | 2018 | \$0.63 |
| | | | | 2017 | \$0.26 |
| | | | | 2016 | \$0.13 |
| | | | | 2015 | (\$0.01) |
| | | | | 2014 | \$0.01 |
| | | | | 2013 | \$0.01 |
| | | 67-6707-27102 | Interest Revenue | 2017 | \$0.01 |
| | | | | 2016 | \$0.01 |
| | | 67-6707-27103 | Refund Interest Revenue | 2019 | (\$0.03) |
| | | | Fu | nd Total: | \$147.39 |
| | | | Distr | ict Total: | \$147.39 |
| | | | Totals by Year | : 2019 | \$146.34 |
| | | | | 2018 | \$0.63 |
| | | | | 2017 | \$0.27 |
| | | | | 2016 | \$0.14 |
| | | | | 2015 | (\$0.01) |
| | | | | 2014 | \$0.01 |
| | | | | 2013 | \$0.01 |



| District | Fund | Account | Description | Year | Period Revenue |
|----------|---------|-------------------------------|-------------------------|-------------|----------------|
| JUNCTIO | ON CITY | WATER CONTROL-SPECIAL | | | |
| | 68-6836 | JUNCTION CITY WATER CONTROL - | SPECIAL DISTRICT | | |
| | | 68-6836-27101 | Revenue | 2019 | \$1,462.83 |
| | | | | 2018 | \$25.82 |
| | | | | 2017 | \$11.20 |
| | | | | 2016 | \$5.75 |
| | | | | 2015 | \$0.09 |
| | | | | 2014 | \$0.29 |
| | | | | 2013 | \$0.15 |
| | | | | 2012 | \$0.08 |
| | | | | 2011 | \$0.01 |
| | | | | 2010 | \$0.01 |
| | | | | 2009 | \$0.02 |
| | | | | 2008 | \$0.03 |
| | | | | 2007 | \$0.05 |
| | | | | 2006 | \$0.04 |
| | | | | 2005 | \$0.02 |
| | | | | 2004 | \$0.03 |
| | | | | 2003 | \$0.03 |
| | | | | 2002 | \$0.03 |
| | | | | 2001 | \$0.03 |
| | | | | 2000 | \$0.06 |
| | | | | 1999 | \$0.02 |
| | | 68-6836-27102 | Interest Revenue | 2018 | \$1.31 |
| | | | | 2017 | \$1.45 |
| | | | | 2016 | \$1.26 |
| | | | | 2015 | \$0.24 |
| | | | 2014 | \$0.11 | |
| | | | | 2013 | \$0.05 |
| | | | | 2012 | \$0.03 |
| | | | | 2011 | \$0.01 |
| | | | | 2010 | \$0.01 |
| | | | | 2009 | \$0.02 |
| | | | 2008 | \$0.02 | |
| | | | 2007 | \$0.03 | |
| | | | 2006 | \$0.04 | |
| | | | 2005 | \$0.02 | |
| | | | | 2004 | \$0.03 |
| | | | | 2003 | \$0.03 |
| | | | | 2002 | \$0.03 |
| | | | | 2001 | \$0.04 |
| | | | | 2000 | \$0.08 |
| | | | | 1999 | \$0.03 |
| | | 68-6836-27103 | Refund Interest Revenue | 2019 | (\$1.29) |
| | | | | Fund Total: | \$1,510.14 |



Fund Revenue Distribution For Period From 10-01-2019 To 10-31-2019

 District
 Fund
 Account
 Description
 Year
 Period Revenue

 District Total:
 \$1,510.14

 Totals by Year:
 2019
 \$1,461.54

| Distric | t Total: | \$1,510.14 |
|-----------------|----------|------------|
| Distric | t Total. | ψ1,510.14 |
| Totals by Year: | 2019 | \$1,461.54 |
| | 2018 | \$27.13 |
| | 2017 | \$12.65 |
| | 2016 | \$7.01 |
| | 2015 | \$0.33 |
| | 2014 | \$0.40 |
| | 2013 | \$0.20 |
| | 2012 | \$0.11 |
| | 2011 | \$0.02 |
| | 2010 | \$0.02 |
| | 2009 | \$0.04 |
| | 2008 | \$0.05 |
| | 2007 | \$0.08 |
| | 2006 | \$0.08 |
| | 2005 | \$0.04 |
| | 2004 | \$0.06 |
| | 2003 | \$0.06 |
| | 2002 | \$0.06 |
| | 2001 | \$0.07 |
| | 2000 | \$0.14 |
| | 1999 | \$0.05 |



| District | Fund | Account | Description | Year | Period Revenue |
|----------|--------|-----------------------|-------------------------|-------------|----------------|
| RIVER R | ROAD W | ATER CONTROL SUBDISTE | RICT 1 | | |
| | 68-684 | 5 RIVER ROAD WATER O | CONTROL SUBDISTRICT 1 | | |
| | | 68-6845-27101 | Revenue | 2019 | \$553.29 |
| | | | | 2018 | \$8.91 |
| | | | | 2017 | \$4.00 |
| | | | | 2016 | \$2.07 |
| | | | | 2015 | \$0.02 |
| | | | | 2014 | \$0.12 |
| | | | | 2013 | \$0.08 |
| | | | | 2012 | \$0.05 |
| | | | | 2011 | \$0.01 |
| | | | | 2010 | \$0.01 |
| | | | | 2009 | \$0.01 |
| | | | | 2008 | \$0.01 |
| | | | | 2007 | \$0.02 |
| | | | | 2006 | \$0.02 |
| | | | | 2005 | \$0.01 |
| | | | | 2004 | \$0.01 |
| | | | | 2003 | \$0.01 |
| | | | | 2002 | \$0.01 |
| | | | | 2001 | \$0.01 |
| | | | | 2000 | \$0.01 |
| | | 68-6845-27102 | Interest Revenue | 2018 | \$0.44 |
| | | | | 2017 | \$0.52 |
| | | | | 2016 | \$0.42 |
| | | | | 2015 | \$0.07 |
| | | | | 2014 | \$0.04 |
| | | | | 2013 | \$0.03 |
| | | | | 2012 | \$0.01 |
| | | | | 2007 | \$0.02 |
| | | | | 2006 | \$0.02 |
| | | | | 2005 | \$0.01 |
| | | | | 2004 | \$0.01 |
| | | | | 2003 | \$0.01 |
| | | | | 2002 | \$0.01 |
| | | | | 2001 | \$0.01 |
| | | | | 2000 | \$0.02 |
| | | | | 1999 | \$0.01 |
| | | 68-6845-27103 | Refund Interest Revenue | 2019 | (\$0.46) |
| | | | | Fund Total: | \$569.87 |



LANE COUNTY

Fund Revenue Distribution For Period From 10-01-2019 To 10-31-2019

District Fund Account Description Year **Period Revenue District Total:** \$569.87 \$552.83 Totals by Year: 2019 2018 \$9.35 2017 \$4.52 2016 \$2.49 2015 \$0.09 2014 \$0.16 2013 \$0.11 2012 \$0.06 2011 \$0.01 2010 \$0.01 2009 \$0.01 2008 \$0.01

2007

2006

2005

2004

2003

2002

2001

2000

1999

\$0.04

\$0.04

\$0.02

\$0.02

\$0.02

\$0.02

\$0.02

\$0.03

\$0.01

Page 2



| District | Fund | Account | Description | Year | Period Revenue |
|----------|---------|---------------------------|-------------------------|--------------|------------------|
| BLUE R | IVER WA | TER DISTRICT | | | |
| | 67-6705 | BLUE RIVER WATER DISTRICT | | | |
| | | 67-6705-27101 | Revenue | 2019 | \$918.41 |
| | | | | 2018 | \$15.41 |
| | | | | 2017 | \$6.28 |
| | | | | 2016 | \$3.18 |
| | | | | 2015 | \$0.03 |
| | | | | 2014 | \$0.18 |
| | | | | 2013 | \$0.13 |
| | | | | 2012 | \$0.08 |
| | | | | 2011 | \$0.01 |
| | | | | 2010 | \$0.01 |
| | | | | 2009 | \$0.02 |
| | | | | 2008 | \$0.02 |
| | | | | 2007 | \$0.03 |
| | | | | 2006 | \$0.02 |
| | | | | 2005 | \$0.01 |
| | | | | 2004 | \$0.01 |
| | | | | 2003 | \$0.01 |
| | | | | 2002 | \$0.01 |
| | | | | 2001 | \$0.01 |
| | | | | 2000 | \$0.02 |
| | | | | 1999 | \$0.01 |
| | | 67-6705-27102 | Interest Revenue | 2018 | \$0.77 |
| | | | | 2017 | \$0.80 |
| | | | | 2016 | \$0.64 |
| | | | | 2015 | \$0.11 |
| | | | | 2014 | \$0.06 |
| | | | | 2013 | \$0.04 |
| | | | | 2012 | \$0.03 |
| | | | | 2011 | \$0.01 \$0.01 |
| | | | | 2010 2009 | \$0.01 \$0.02 |
| | | | | 2009 | \$0.02 |
| | | | | 2007 | \$0.02 |
| | | | | 2007 | \$0.02 |
| | | | | 2005 | \$0.02 |
| | | | | 2004 | \$0.01 |
| | | | | 2003 | \$0.01 |
| | | | | 2002 | \$0.01 |
| | | | | 2001 | \$0.01 |
| | | | | 2000 | \$0.02 |
| | | | | 1999 | \$0.01 |
| | | 67-6705-27103 | Refund Interest Revenue | 2019 | (\$0.73) |
| | | | | Fund Total: | \$945.79 |



Fund Revenue Distribution For Period From 10-01-2019 To 10-31-2019

 District
 Fund
 Account
 Description
 Year
 Period Revenue

 District Total:
 \$945.79

 Totals by Year:
 2019 2018
 \$917.68 2018


 2018
 \$16.18



Fund Revenue Distribution For Period

From 10-01-2019 To 10-31-2019

| District | Fund | Account | Description | Year | Period Revenue |
|----------|---------|-------------------------|-------------------------|-------------|----------------|
| GLENW | OOD WA | TER DISTRICT | | | |
| | 67-6710 | GLENWOOD WATER DISTRICT | | | |
| | | 67-6710-27101 | Revenue | 2019 | \$7,340.58 |
| | | | | 2018 | \$123.90 |
| | | | | 2017 | \$56.16 |
| | | | | 2016 | \$29.83 |
| | | | | 2015 | \$0.41 |
| | | | | 2014 | \$1.88 |
| | | | | 2013 | \$1.35 |
| | | | | 2012 | \$0.82 |
| | | | | 2011 | \$0.12 |
| | | | | 2010 | \$0.12 |
| | | | | 2009 | \$0.22 |
| | | | | 2008 | \$0.22 |
| | | | | 2007 | \$0.33 |
| | | | | 2006 | \$0.34 |
| | | | | 2005 | \$0.13 |
| | | | | 2004 | \$0.14 |
| | | | | 2003 | \$0.11 |
| | | | | 2002 | \$0.07 |
| | | | | 2001 | \$0.20 |
| | | | | 2000 | \$0.28 |
| | | | | 1999 | \$0.14 |
| | | | | 1994 | \$0.08 |
| | | 67-6710-27102 | Interest Revenue | 2018 | \$6.27 |
| | | | | 2017 | \$7.19 |
| | | | | 2016 | \$6.37 |
| | | | | 2015 | \$1.18 |
| | | | | 2014 | \$0.69 |
| | | | | 2013 | \$0.56 |
| | | | | 2012 | \$0.39 |
| | | | | 2011 | \$0.08 |
| | | | | 2010 | \$0.07 |
| | | | | 2009 | \$0.15 |
| | | | 2008 2007 | | \$0.16 |
| | | | | | \$0.28 |
| | | 2006 2005 2004 | | \$0.29 | |
| | | | | \$0.13 | |
| | | | | | \$0.15 |
| | | | | 2003 | \$0.13 |
| | | | | 2002 | \$0.09 |
| | | | | 2001 | \$0.24 |
| | | | | 2000 | \$0.38 |
| | | | | 1999 | \$0.20 |
| | | 67-6710-27103 | Refund Interest Revenue | 2019 | (\$6.58) |
| | | | | Fund Total: | \$7,575.85 |



Account

District Fund

Fund Revenue Distribution For Period

From 10-01-2019 To 10-31-2019

Description

Year

Period Revenue

| Distric | t Total: | \$7,575.85 |
|-----------------|----------|------------|
| Totals by Year: | 2019 | \$7,334.00 |
| | 2018 | \$130.17 |
| | 2017 | \$63.35 |
| | 2016 | \$36.20 |
| | 2015 | \$1.59 |
| | 2014 | \$2.57 |
| | 2013 | \$1.91 |
| | 2012 | \$1.21 |
| | 2011 | \$0.20 |
| | 2010 | \$0.19 |
| | 2009 | \$0.37 |
| | 2008 | \$0.38 |
| | 2007 | \$0.61 |
| | 2006 | \$0.63 |
| | 2005 | \$0.26 |
| | 2004 | \$0.29 |
| | 2003 | \$0.24 |
| | 2002 | \$0.16 |
| | 2001 | \$0.44 |
| | 2000 | \$0.66 |
| | 1999 | \$0.34 |
| | 1994 | \$0.08 |



LANE COUNTY

| District | Fund | Account | Description | Year | Period Revenue |
|----------|--------|--------------------|------------------|-------------|----------------|
| HECETA | WATER | R PUD | | | |
| | 67-671 | 5 HECETA WATER PUD | | | |
| | | 67-6715-27101 | Revenue | 2015 | \$0.20 |
| | | | | 2014 | \$0.89 |
| | | | | 2013 | \$0.64 |
| | | | | 2012 | \$0.41 |
| | | | | 2011 | \$0.07 |
| | | | | 2010 | \$0.06 |
| | | | | 2009 | \$0.11 |
| | | | | 2008 | \$0.10 |
| | | | | 2007 | \$0.15 |
| | | | | 2006 | \$0.13 |
| | | | | 2005 | \$0.06 |
| | | | | 2004 | \$0.06 |
| | | | | 2003 | \$0.06 |
| | | | | 2002 | \$0.04 |
| | | | | 2001 | \$0.09 |
| | | | | 2000 | \$0.16 |
| | | | | 1999 | \$0.06 |
| | | | | 1994 | \$0.04 |
| | | 67-6715-27102 | Interest Revenue | 2015 | \$0.57 |
| | | | | 2014 | \$0.31 |
| | | | | 2013 | \$0.26 |
| | | | | 2012 | \$0.21 |
| | | | | 2011 | \$0.03 |
| | | | | 2010 | \$0.04 |
| | | | | 2009 | \$0.08 |
| | | | | 2008 | \$0.08 |
| | | | | 2007 | \$0.13 |
| | | | | 2006 | \$0.12 |
| | | | | 2005 | \$0.06 |
| | | | | 2004 | \$0.06 |
| | | | | 2003 | \$0.07 |
| | | | | 2002 | \$0.05 |
| | | | | 2001 | \$0.12 |
| | | | | 2000 | \$0.22 |
| | | | | 1999 | \$0.09 |
| | | | | Fund Total: | \$5.83 |



Fund Revenue Distribution For Period From 10-01-2019 To 10-31-2019

District Fund Account Description Year **Period Revenue District Total:** \$5.83 2015 \$0.77 Totals by Year: 2014 \$1.20 2013 \$0.90 2012 \$0.62 2011 \$0.10 2010 \$0.10 2009 \$0.19 2008 \$0.18 2007 \$0.28 2006 \$0.25 2005 \$0.12 2004 \$0.12 2003 \$0.13 2002 \$0.09 2001 \$0.21 2000 \$0.38

1999

1994

\$0.15



| District | Fund | Account | Description | Year | Period Revenue |
|----------|---------|-------------------------------|-------------------------|-------------|----------------|
| JUNCTI | | WATER CONTROL DISTRICT | | | |
| | 68-6835 | JUNCTION CITY WATER CONTROL I | DISTRICT | | |
| | | 68-6835-27101 | Revenue | 2019 | \$11,801.60 |
| | | | | 2018 | \$185.98 |
| | | | | 2017 | \$80.71 |
| | | | | 2016 | \$39.13 |
| | | | | 2015 | \$0.53 |
| | | | | 2014 | \$2.12 |
| | | | | 2013 | \$1.44 |
| | | | | 2012 | \$0.82 |
| | | | | 2011 | \$0.13 |
| | | | | 2010 | \$0.13 |
| | | | | 2009 | \$0.24 |
| | | | | 2008 | \$0.21 |
| | | | | 2007 | \$0.31 |
| | | | | 2006 | \$0.31 |
| | | | | 2005 | \$0.11 |
| | | | | 2004 | \$0.12 |
| | | | | 2003 | \$0.13 |
| | | | | 2002 | \$0.13 |
| | | | | 2001 | \$0.16 |
| | | | | 2000 | \$0.31 |
| | | | | 1999 | \$0.10 |
| | | | | 1994 | \$0.07 |
| | | 68-6835-27102 | Interest Revenue | 2018 | \$9.37 |
| | | | | 2017 | \$10.33 |
| | | | | 2016 | \$8.35 |
| | | | | 2015 | \$1.48 |
| | | | | 2014 | \$0.76 |
| | | | | 2013 | \$0.59 |
| | | | | 2012 | \$0.39 |
| | | | | 2011 | \$0.08 |
| | | | | 2010 | \$0.08 |
| | | | | 2009 | \$0.17 |
| | | | | 2008 | \$0.15 |
| | | | | 2007 | \$0.27 |
| | | | | 2006 | \$0.27 |
| | | | | 2005 | \$0.11 |
| | | | | 2004 | \$0.13 |
| | | | | 2003 | \$0.15 |
| | | | | 2002 | \$0.15 |
| | | | | 2001 | \$0.20 |
| | | | | 2000 | \$0.42 |
| | | | 5 () () () | 1999 | \$0.14 |
| | | 68-6835-27103 | Refund Interest Revenue | 2019 | (\$8.91) |
| | | | | Fund Total: | \$12,139.47 |



LANE COUNTY

Fund Revenue Distribution For Period From 10-01-2019 To 10-31-2019

District Fund Account Description Year **Period Revenue District Total:** \$12,139.47 \$11,792.69 2019 Totals by Year: 2018 \$195.35 2017 \$91.04 2016 \$47.48 2015 \$2.01 2014 \$2.88 2013 \$2.03 2012 \$1.21 2011 \$0.21 2010 \$0.21 2009 \$0.41 2008 \$0.36 2007 \$0.58 2006 \$0.58 2005 \$0.22 2004 \$0.25 2003 \$0.28 2002 \$0.28 2001 \$0.36

2000

1999

1994

\$0.73

\$0.24



LANE COUNTY

| District | Fund | Account | Description | Year | Period Revenue |
|----------|---------|------------------------|-------------------------|-------------|----------------|
| MARCO | LA WATE | ER DISTRICT | | | |
| | 67-672 | MARCOLA WATER DISTRICT | | | |
| | | 67-6725-27101 | Revenue | 2019 | \$510.93 |
| | | | | 2018 | \$8.09 |
| | | | | 2017 | \$3.47 |
| | | | | 2016 | \$1.73 |
| | | | | 2015 | \$0.03 |
| | | | | 2014 | \$0.11 |
| | | | | 2013 | \$0.06 |
| | | | | 2012 | \$0.05 |
| | | | | 2010 | \$0.01 |
| | | | | 2009 | \$0.01 |
| | | | | 2008 | \$0.01 |
| | | | | 2007 | \$0.02 |
| | | | | 2006 | \$0.01 |
| | | | | 2003 | \$0.01 |
| | | | | 2001 | \$0.01 |
| | | | | 2000 | \$0.01 |
| | | 67-6725-27102 | Interest Revenue | 2018 | \$0.39 |
| | | | | 2017 | \$0.43 |
| | | | | 2016 | \$0.34 |
| | | | | 2015 | \$0.04 |
| | | | | 2014 | \$0.02 |
| | | | | 2013 | \$0.02 |
| | | | | 2012 | \$0.01 |
| | | | | 2007 | \$0.01 |
| | | | | 2006 | \$0.01 |
| | | | | 2004 | \$0.01 |
| | | | | 2003 | \$0.01 |
| | | | | 2002 | \$0.01 |
| | | | | 2001 | \$0.01 |
| | | | | 2000 | \$0.02 |
| | | 67-6725-27103 | Refund Interest Revenue | 2019 | (\$0.40) |
| | | | | Fund Total: | \$525.49 |



Fund Revenue Distribution For Period From 10-01-2019 To 10-31-2019

District Fund Account Description Year **Period Revenue** \$525.49 **District Total:** 2019 \$510.53 Totals by Year: 2018 \$8.48 2017 \$3.90 2016 \$2.07 2015 \$0.07 2014 \$0.13 2013 \$0.08 2012 \$0.06 2010 \$0.01 2009 \$0.01 2008 \$0.01 2007 \$0.03 2006 \$0.02 2004 \$0.01 2003 \$0.02

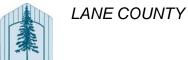
2002

2001

2000

\$0.01

\$0.02



| District | Fund | Account | Description | | Year | Period Revenue |
|----------|-----------|------------------------------|-------------------------|-----------------|----------|----------------|
| MCKENZ | ZIE PALIS | SADES WATER SUPPLY CORP | | | | |
| | 67-6727 | MCKENZIE PALISADES WATER SUP | PLY CORP | | | |
| | | 67-6727-27101 | Revenue | | 2019 | \$258.58 |
| | | | | | 2018 | \$4.29 |
| | | | | | 2017 | \$1.89 |
| | | | | | 2016 | \$0.96 |
| | | | | | 2015 | \$0.00 |
| | | | | | 2014 | \$0.04 |
| | | | | | 2013 | \$0.02 |
| | | | | | 2012 | \$0.01 |
| | | | | | 2000 | \$0.02 |
| | | 67-6727-27102 | Interest Revenue | | 2018 | \$0.23 |
| | | | | | 2017 | \$0.21 |
| | | | | | 2016 | \$0.16 |
| | | | | | 2015 | \$0.03 |
| | | | | | 2014 | \$0.01 |
| | | | | | 2013 | \$0.01 |
| | | | | | 2000 | \$0.02 |
| | | | | | 1999 | \$0.01 |
| | | 67-6727-27103 | Refund Interest Revenue | | 2019 | (\$0.21) |
| | | | | Fund | l Total: | \$266.28 |
| | | | | Distric | t Total: | \$266.28 |
| | | | | Totals by Year: | 2019 | \$258.37 |
| | | | | - | 2018 | \$4.52 |
| | | | | | 2017 | \$2.10 |
| | | | | | 2016 | \$1.12 |
| | | | | | 2015 | \$0.03 |
| | | | | | 2014 | \$0.05 |
| | | | | | 2013 | \$0.03 |
| | | | | | 2012 | \$0.01 |
| | | | | | 2000 | \$0.04 |
| | | | | | 1999 | \$0.04 |
| | | | | | 1999 | φυ.υ I |



| District | Fund | Account | Description | Year | Period Revenue |
|----------|---------|-------------------------------|-------------------------|-------------|----------------|
| RAINBO | W WATE | R & FIRE DISTRICT | | | |
| | 67-6735 | RAINBOW WATER & FIRE DISTRICT | | | |
| | | 67-6735-27101 | Revenue | 2019 | \$61,907.26 |
| | | | | 2018 | \$989.71 |
| | | | | 2017 | \$442.47 |
| | | | | 2016 | \$230.49 |
| | | | | 2015 | \$3.28 |
| | | | | 2014 | \$13.01 |
| | | | | 2013 | \$9.33 |
| | | | | 2012 | \$5.52 |
| | | | | 2011 | \$0.83 |
| | | | | 2010 | \$0.75 |
| | | | | 2009 | \$1.32 |
| | | | | 2008 | \$1.26 |
| | | | | 2007 | \$1.79 |
| | | | | 2006 | \$1.48 |
| | | | | 2005 | \$0.60 |
| | | | | 2004 | \$0.61 |
| | | | | 2003 | \$0.62 |
| | | | | 2002 | \$0.59 |
| | | | | 2001 | \$0.68 |
| | | | | 2000 | \$1.34 |
| | | | | 1999 | \$0.49 |
| | | | | 1994 | \$0.23 |
| | | 67-6735-27102 | Interest Revenue | 2018 | \$49.81 |
| | | | | 2017 | \$56.61 |
| | | | | 2016 | \$49.17 |
| | | | | 2015 | \$9.00 |
| | | | | 2014 | \$4.76 |
| | | | | 2013 | \$3.80 |
| | | | | 2012 | \$2.64 |
| | | | | 2011 | \$0.46 |
| | | | | 2010 | \$0.46 |
| | | | | 2009 | \$0.92 |
| | | | | 2008 | \$0.97 |
| | | | | 2007 | \$1.50 |
| | | | | 2006 | \$1.32 |
| | | | | 2005 | \$0.58 |
| | | | | 2004 | \$0.63 |
| | | | | 2003 | \$0.68 |
| | | | | 2002 | \$0.70 |
| | | | | 2001 | \$0.85 |
| | | | | 2000 | \$1.78 |
| | | 07.0705.07400 | Defeed leterant D | 1999 | \$0.67 |
| | | 67-6735-27103 | Refund Interest Revenue | 2019 | (\$51.16) |
| | | | | Fund Total: | \$63,749.81 |



Fund Revenue Distribution For Period From 10-01-2019 To 10-31-2019

District Fund Account Description Year **Period Revenue District Total:** \$63,749.81 \$61,856.10 2019 Totals by Year: 2018 \$1,039.52 2017 \$499.08 2016 \$279.66 2015 \$12.28 2014 \$17.77 2013 \$13.13 2012 \$8.16 2011 \$1.29

2010

2009

2008

2007

2006

2005

2004

2003

2002

2001

2000

1999

1994

\$1.21

\$2.24

\$2.23

\$3.29

\$2.80

\$1.18

\$1.24

\$1.30

\$1.29


\$1.53

\$3.12

\$1.16



| District | Fund | Account | Description | Year | Period Revenue |
|----------|---------|---------------------------|-------------------------|-------------|---------------------|
| RIVER F | ROAD WA | TER DISTRICT | | | |
| | 67-6740 | RIVER ROAD WATER DISTRICT | | | |
| | | 67-6740-27101 | Revenue | 2019 | \$41,488.00 |
| | | | | 2018 | \$680.62 |
| | | | | 2017 | \$296.71 |
| | | | | 2016 | \$153.22 |
| | | | | 2015 | \$2.15 |
| | | | | 2014 | \$9.02 |
| | | | | 2013 | \$6.38 |
| | | | | 2012 | \$3.73 |
| | | | | 2011 | \$0.56 |
| | | | | 2010 | \$0.52 |
| | | | | 2009 | \$0.92 |
| | | | | 2008 | \$0.88 |
| | | | | 2007 | \$1.23 |
| | | | | 2006 | \$1.21 |
| | | | | 2005 | \$0.48 |
| | | | | 2004 | \$0.50 |
| | | | | 2003 | \$0.49 |
| | | | | 2002 | \$0.49 |
| | | | | 2001 | \$0.56 |
| | | | | 2000 | \$1.11 |
| | | | | 1999 | \$0.39 |
| | | | | 1994 | \$0.29 |
| | | 67-6740-27102 | Interest Revenue | 2018 | \$34.24 |
| | | | | 2017 | \$37.96 |
| | | | | 2016 | \$32.69 |
| | | | | 2015 | \$5.90 |
| | | | | 2014 | \$3.29 |
| | | | | 2013 | \$2.61 |
| | | | | 2012 | \$1.77 |
| | | | | 2011 | \$0.31 |
| | | | | 2010 | \$0.32 |
| | | | | 2009 | \$0.64 |
| | | | | 2008 | \$0.68 |
| | | | | 2007 | \$1.03 |
| | | | | 2006 | \$1.07 |
| | | | | 2005 | \$0.47 |
| | | | | 2004 | \$0.52 |
| | | | | 2003 | \$0.55 |
| | | | | 2002 | \$0.59 |
| | | | | 2001 | \$0.70 |
| | | | | 2000 | \$1.47 |
| | | 67 6740 27402 | Potund Interest Payerus | 1999 | \$0.55 (\$34.33) |
| | | 67-6740-27103 | Refund Interest Revenue | 2019 | (\$34.22) |
| | | | | Fund Total: | \$42,742.60 |



Fund Revenue Distribution For Period From 10-01-2019 To 10-31-2019

 District
 Fund
 Account
 Description
 Year
 Period Revenue

 District Total:
 \$42,742.60

 Totals by Year:
 2019
 \$41,453.78

| Distric | t Total: | \$42,742.60 |
|-----------------|----------|-------------|
| Totals by Year: | 2019 | \$41,453.78 |
| | 2018 | \$714.86 |
| | 2017 | \$334.67 |
| | 2016 | \$185.91 |
| | 2015 | \$8.05 |
| | 2014 | \$12.31 |
| | 2013 | \$8.99 |
| | 2012 | \$5.50 |
| | 2011 | \$0.87 |
| | 2010 | \$0.84 |
| | 2009 | \$1.56 |
| | 2008 | \$1.56 |
| | 2007 | \$2.26 |
| | 2006 | \$2.28 |
| | 2005 | \$0.95 |
| | 2004 | \$1.02 |
| | 2003 | \$1.04 |
| | 2002 | \$1.08 |
| | 2001 | \$1.26 |
| | 2000 | \$2.58 |
| | 1999 | \$0.94 |
| | 1994 | \$0.29 |



| District | Fund | Account | Description | | Year | Period Revenue |
|----------|----------|---------------------------|-------------------------|-----------------|--------------|------------------|
| SHANGE | RI LA WA | TER DISTRICT | | | | _ |
| | 67-6900 | SHANGRI LA WATER DISTRICT | | | | |
| | | 67-6900-27101 | Revenue | | 2019 | \$2,240.73 |
| | | | | | 2018 | \$36.40 |
| | | | | | 2017 | \$15.97 |
| | | | | | 2016 | \$8.24 |
| | | | | | 2015 | \$0.11 |
| | | | | | 2014 | \$0.49 |
| | | | | | 2013 | \$0.34 |
| | | | | | 2012 | \$0.20 |
| | | | | | 2011 | \$0.02 |
| | | 07,0000,07400 | | | 2010 | \$0.03 |
| | | 67-6900-27102 | Interest Revenue | | 2018 | \$1.83 |
| | | | | | 2017 2016 | \$2.02 \$1.80 |
| | | | | | 2016 | \$1.80 \$0.31 |
| | | | | | 2013 | \$0.17 |
| | | | | | 2014 | \$0.14 |
| | | | | | 2012 | \$0.09 |
| | | | | | 2011 | \$0.01 |
| | | | | | 2010 | \$0.02 |
| | | 67-6900-27103 | Refund Interest Revenue | | 2019 | (\$1.84) |
| | | | | Fund | d Total: | \$2,307.08 |
| | | | | Distric | t Total: | \$2,307.08 |
| | | | | Totals by Year: | 2019 | \$2,238.89 |
| | | | | | 2018 | \$38.23 |
| | | | | | 2017 | \$17.99 |
| | | | | | 2016 | \$10.04 |
| | | | | | 2015 | \$0.42 |
| | | | | | 2014 | \$0.66 |
| | | | | | 2013 | \$0.48 |
| | | | | | 2012 | \$0.29 |
| | | | | | 2011 | \$0.03 |
| | | | | | 2010 | \$0.05 |



Fund Revenue Distribution For Period From 10-01-2019 To 10-31-2019

 District
 Fund
 Account
 Description
 Year
 Period Revenue

 Report Total:
 \$22,945,874.13

| Report Total: | | \$22,945,874.13 |
|-----------------|------|-----------------|
| Totals by Year: | 2019 | \$22,187,072.87 |
| | 2018 | \$402,908.79 |
| | | , , |
| | 2017 | \$198,747.87 |
| | 2016 | \$116,321.72 |
| | 2015 | \$7,497.94 |
| | 2014 | \$9,390.81 |
| | 2013 | \$6,293.06 |
| | 2012 | \$3,787.11 |
| | 2011 | \$666.72 |
| | 2010 | \$683.23 |
| | 2009 | \$1,360.91 |
| | 2008 | \$1,211.52 |
| | 2007 | \$1,737.02 |
| | 2006 | \$1,749.23 |
| | 2005 | \$736.86 |
| | 2004 | \$757.31 |
| | 2003 | \$773.55 |
| | 2002 | \$782.75 |
| | 2001 | \$906.83 |
| | 2000 | \$1,776.78 |
| | 1999 | \$611.25 |
| | 1994 | \$100.00 |

(End of Report)